

Select the ARCHIVE MEDIA TYPE and click NEXT.

STILL IMAGE: snapshots

NSF: proprietary *.nsf video format

AVI: *.avi video format, Integrated Subtitle

AVI: *.avi video format, Separated Subtitle, MAC compatible


Select the MEDIA TYPE (USB DRIVE) and click NEXT.

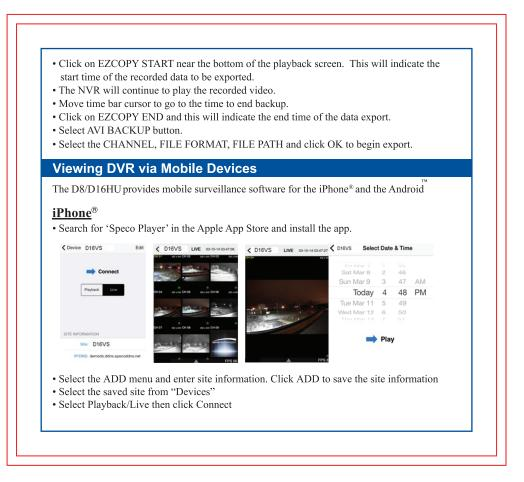
Select the specific CHANNEL and DURATION and click START to begin export.


EZCopy

• Click on EZCOPY START near the bottom of the playback screen. This will begin the start

time of the recorded data to be exported.







5 7