
Overview

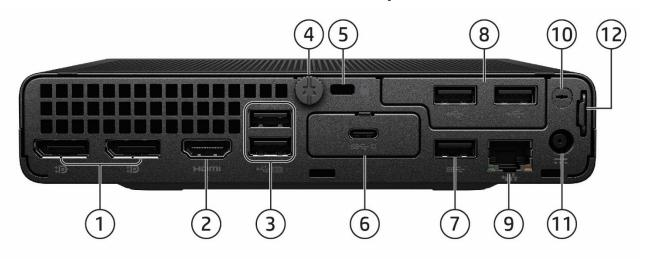
HP Elite Mini 800 G9 Desktop PC



- 1. Type-C® SuperSpeed USB 20Gbps signaling rate port (charge support up to 5V/3A)
- 2. Type-A SuperSpeed USB 10Gbps signaling rate port
- 3. Type-A SuperSpeed USB 10Gbps signaling rate port (Charge support up to 5V/1.5A)
- 4. Combo Audio Jack with CTIA and OMTP headset support
- 5. Dual-state power button
- 6. Hard drive activity light



HP Elite Mini 800 G9 Desktop PC



- 1. (2) Dual-Mode DisplayPort™ 1.4a (DP++)
- 2. HDMI port 2.1
- (2) Type-A SuperSpeed USB 10Gbps signaling rate port (Supporting wake from S4/S5 with keyboard/mouse connected and enabled in BIOS)
- 4. Cover release thumbscrew
- 5. Standard cable lock slot (10 mm)
- 6. (1) Flex Port 1, choice of:
 - HDMI 2.1
- Fiber NIC 1Gbps¹
- VGA
- Serial²
- DisplayPort™
 1.4a with HBR3
- Thunderbolt 3.0 with USB 4.0²
- Type-C[™] SuperSpeed USB 10Gbps signaling rate port w/ DisplayPort[™] Alt Mode and 100W Power Intake
- Intel® I225-LM 2.5 Gigabit Network Connection LOM (non-vPro)
- Dual Type A SuperSpeed USB 5Gbps signaling rate port

- 7. Type-A SuperSpeed USB 10Gbps signaling rate port
- 8. (1) Flex Port 2³, choice of:
 - NVIDIA GeForce 3050 Ti discrete GPU
 - Dual Type-A Hi-Speed USB 480Mbps signaling rate port
 - Serial
 - Second external antenna
- 9. RJ45 network connector
- 10. External WLAN antenna opening³
- 11. Power connector
- 12. Retractable Padlock loop

Not shown

Slots

- (1) Internal M.2 2230 connector for WLAN
- (2) Internal M.2 SSD storage 2280 connector4

Bays

(1) 2.5- inch SATA drive Bay (not available on discrete graphics sku)

Mounting


Support for

- VESA Sleeve Standalone
- Quick Release Bracket
- B300/B500 Mounting bracket
- Integrated Work Center Stand
- 1. Fiber NIC 1Gbps cards would not be available in some selected Europe countries and Korea. And Does not support PXE boot.
- 2. Sold separately or as an optional feature.
- 3. Must be configured at time of purchase.
- 4. When a 2nd M.2 SSD is installed after purchase in 65W CPU SKU configs, then After Market Option SATA Drive Bay Kit v2 (13L70AA) is needed.



Overview

HP Elite SFF 800 G9 Desktop PC

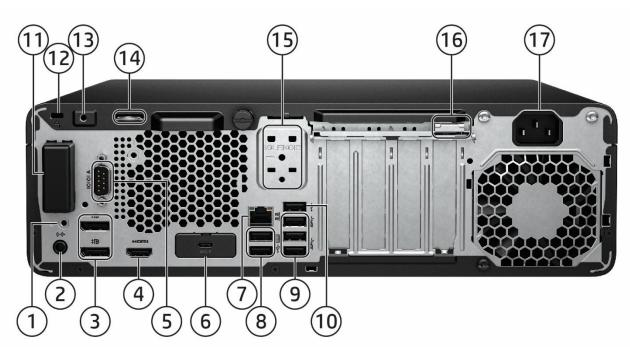


- 1. Slim optical drive (optional)
- 2. Type-C® SuperSpeed USB 20Gbps signaling rate port (charge support up to 5V/3A)
- 3. (4) Type A SuperSpeed USB 10Gbps signaling rate port (1 with charge support up to 5V/1.5A)
- 4. SD 4 Card Reader (optional)
- 5. Combo Audio Jack with CTIA and OMTP headset support
- 6. Dual-state power button
- 7. Hard drive activity light

Not shown

- (1) PCI Express Gen4 x161
- (1) PCI Express Gen3 x16 (wired as x4)
- (2) PCI Express x1
- (3) M.2 (1 as M.2 2230 socket for WLAN/BT and 2 as M.2 2280 socket for storage)
- 1. Only discrete graphics cards can be inserted.

HP Elite SFF 800 G9 Desktop PC



- External antenna (select products only) 1.
- 2. Audio line-out jack (supports line-in re-tasking)
- (2) Dual-Mode DisplayPort™ 1.4a (DP++) 3.
- HDMI port 1.4b 4.
- 5. Optional Serial port (shown here installed)
- 6. Optional port, choice of (shown here USB-C® installed):
 - DisplayPort™ 1.4a
 Serial
 - HDMI 2.1
 - VGA
- Dual Type-A SuperSpeed USB 5Gbps signaling rate port
- USB-C® SuperSpeed 10Gbps signaling rate port (Alt Mode DP 1.4 with 15W output)
- 7. RJ45 network connector

- 8. (2) Type A Hi-Speed USB 480 Mbps signaling rate port with wake from S4/S5
- 9. (3) Type A SuperSpeed USB 5Gbps signaling rate port
- (1) Type A Hi-Speed USB 480 Mbps signaling rate port 10.
- 11. Internal WLAN antenna cover (optional, shown here not installed)
- 12. Standard cable lock slot
- 13. Business Lock (optional, shown here not installed)
- 14. Pad lock
- 15. Intrusion sensor / hood lock (optional, shown here not installed)
- Integrated keyboard/mouse wire hoop 16.
- 17. Power cord connector

Not shown

Optional Ports

Thunderbolt[™] 3 port card¹

PS/2 & serial port card (connected to the mainboard via a flyer cable)1

Parallel port1


1. Each of the legacy port options would occupy one rear slot.

Bays

- (2) 3.5" internal storage drive bay
- (1) Slim optical drive bay (ODD or removable storage)



HP Elite Tower 800/880 G9 Desktop PC



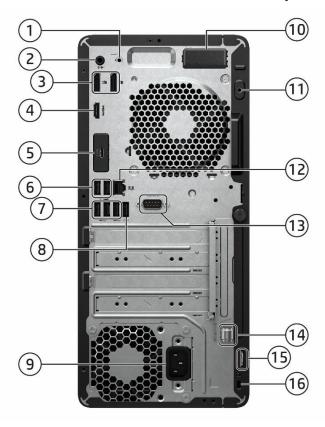
- 1. Slim optical drive bay (optional)
- 2. Slim optical bay for removable 2.5" HDD or M.2 SSD (optional)
- 3. Hard drive activity light
- 4. Dual-state power button
- 5. Combo Audio Jack with CTIA and OMTP headset support
- 6. SD card 4.0 reader (optional)
- 7. (4) Type-A SuperSpeed USB 10Gbps signaling rate port (1 with charge support up to 5V/1.5A)
- Type-C[®] SuperSpeed USB 20Gbps signaling rate port (charge support up to 5V/3A)

Not shown

- (1) PCI Express Gen4 x161
- (1) PCI Express Gen3 x16 (wired as x4)
- (2) PCI Express x1
- (3) M.2 (1 as M.2 2230 socket for WLAN/BT and 2 as M.2 2280 socket for storage)
- 1. Only discrete graphics cards can be inserted.



HP Elite Tower Desk 800/880 G9 Desktop PC



- 1. External WLAN antenna (select products only)
- 2. Audio line-out jack (supports line-in re-tasking)
- 3. (2) Dual-Mode DisplayPort™ 1.4a (DP++)
- 4. HDMI port 1.4b
- 5. Flex port, choice of (shown here HDMI installed):
 - DisplayPort™ 1.4a
- signaling rate port
 Serial
- VGA

• HDMI 2.1

VGA
 USB-C® SuperSpeed USB 10Gbps signaling rate port (USB-

C® option has alt mode DisplayPort™ 1.4 and 15W output)

(2) Type A Hi-Speed USB 480 Mbps signaling rate port with wake from S4/S5

- 7. (3) Type A SuperSpeed USB 5Gbps signaling rate port
- 8. (1) Type A Hi-Speed USB 480 Mbps signaling rate port
- 9. Power cord connector
- 10. Internal WLAN antenna (optional, shown here installed)
- 11. Business Lock (optional, shown here not installed)
- Dual Type-A SuperSpeed USB 5Gbps 12. RJ-45 (network) jack
 - 13. Serial port (optional, shown here installed)
 - 14. Integrated keyboard/mouse wire hoop
 - 15. Pad Lock
 - 16. Standard cable lock slot

Not shown

Optional ports

Thunderbolt™ 3 card1

PS/2 & serial port card (connected to mainboard via a flyer cable)¹

Parallel Port1

1. Each of the legacy options will occupy one rear slot.

Bavs

- (2) 3.5" internal storage drive bay
- (2) Slim optical drive bay (optional, ODD and removable storage)



HP EliteOne 840 23.8 inch & 870 27 inch G9 All-in-One Desktop PC Touch/Non-Touch

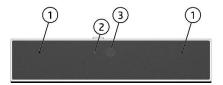


- 1. Camera (optional)
- 2. Speakers (optional)

3. Wireless Charger (in base) (optional)

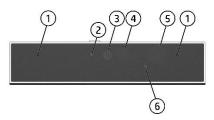
HP EliteOne 840 23.8 inch & 870 27 inch G9 All-in-One Desktop PC Touch/Non-Touch

5MP Webcam with Temporal Noise Reduction (TNR) (optional)



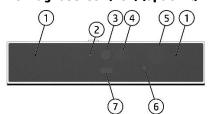
- 1. Dual Microphones
 - 2. Webcam Light
 - 3. Webcam

5MP Webcam +IR Sensor + Time-of-Flight (TOF) Sensor (optional)



- 1. Dual Microphones
 - 2. Webcam Light
 - 3. Webcam
 - 4. IR Sensor
 - 5. IR Light
 - 6. CLS Sensor

16MP (4MP Binning) Swivel Webcam +IR Sensor + Color Light Sensor + Time of Flight Sensor (TOF) (optional)



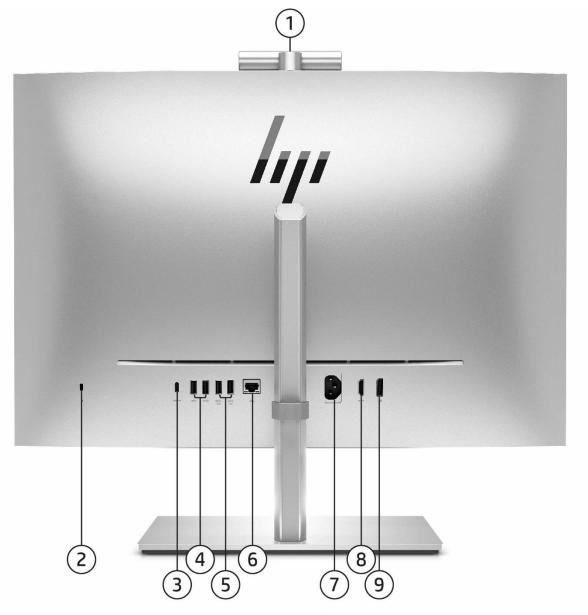
- 1. Dual Microphones
 - 2. Webcam Light
 - 3. Webcam
 - 4. IR Sensor
 - 5. IR Light
 - 6. CLS Sensor
 - 7. TOF Sensor

HP EliteOne 840 23.8 inch & 870 27 inch G9 All-in-One Desktop PC Touch/Non-Touch



- 1. Type-A SuperSpeed USB 10Gbps signaling rate port (charge support up to 5V/3A)
- 2. Type-C® SuperSpeed USB 20Gbps signaling rate port (charge support up to (5V/3A)
- 3. Combo Audio Jack with CTIA and OMTP headset Support

HP EliteOne 840 23.8 inch G9 All-in-One Desktop PC Touch/Non-Touch

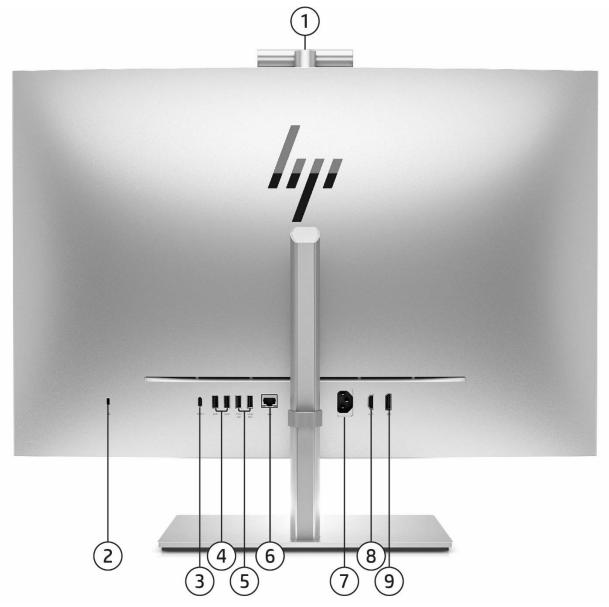


Rear components and rear ports

- 1. Camera (optional)
- 2. Standard Cable Lock Slot
- 3. Type-C[®] SuperSpeed USB 10Gbps signaling rate port (USB-C[®] option has alt mode DisplayPort[™] 1.4 and 15W output)
- 4. Type-A SuperSpeed USB 5Gbps signaling rate port (x2)
- 5. Type-A SuperSpeed USB 10Gbps signaling rate port (x2)
- RJ-45 network connector/jack
- 7. Power Connector
- 8. HDMI-in 1.4 connector
- 9. Dual-Mode DisplayPort™1.4 (DP++)



HP EliteOne 870 27 inch G9 All-in-One Desktop PC Touch/Non-Touch

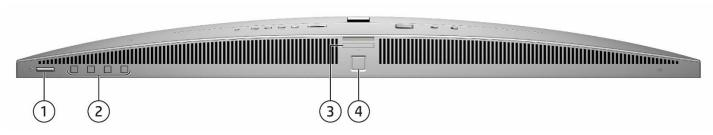


Rear components and rear ports

- 1. Camera (optional)
- 2. Standard Cable Lock Slot
- 3. Type-C[®] SuperSpeed USB 10Gbps signaling rate port (USB-C[®] option has alt mode DisplayPort[™] 1.4 and 15W output)
- 4. Type-A SuperSpeed USB 5Gbps signaling rate port (x2)
- 5. Type-A SuperSpeed USB 10Gbps signaling rate port (x2)
- 5. RJ-45 network connector/jack
- 7. Power Connector
- 8. HDMI-in 1.4 connector
- 9. Dual-Mode DisplayPort™1.4 (DP++)

Overview

HP EliteOne 840 23.8 inch & 870 27 inch G9 All-in-One Desktop PC Touch/Non-Touch



Bottom

- 1. Dual-State Power button
- 2. OSD control buttons

- 3. SD card reader 4.0 (optional)
- 4. Fingerprint Sensor (optional)

Not shown

Slots

- (1) internal M.2 PCIe x1 connector for optional wireless NIC
- (3) internal M.2 PCIe x4 connector for optional M.2 SSD storage

VESA

Support for VESA 100 mounting system on back of PC chassis (mounting hardware sold separately)



Features

AT A GLANCE

- Choice of four form factors: Mini, Small Form Factor, Tower Desktop PC and All-In-One
- HP developed and engineered UEFI V2.7 BIOS supporting security, manageability, and software image stability
- Intel® Q670 chipset supporting Intel® 12th & 13th generation Core™ processors, featuring integrated Intel® UHD Graphics and Intel® vPro® Technology (available with Core i5-12500(T), i5-13500(T) and above processors)
- Support up to three (3) M.2 storage slots (All-in-One)
- Intel® UHD graphics with optional NVIDIA & AMD Radeon™ discrete graphics
- Intel® Ethernet Connection I219LM GbE LOM integrated network connection
- Intel® Wi-Fi 6E AX211 (2x2) and Bluetooth® 5.3 Wireless Card².
- DDR5 Synchronous Dynamic Random Access Memory (SDRAM) (Transfer rates up to 4800 MT/s for Mini and AIO, up to 4400 MT/s for Tower and SFF)
- 5600MHz DDR5 Synchronous Dynamic Random Access Memory (SDRAM) (Transfer rates up to 5200 MT/s for AIO)**
- Support up to 8 monitors via two standard DisplayPort™ 1.4a ports, one standard HDMI 2.1 (Mini) or HDMI 1.4b
 (Tower/SFF), and a configurable Flex I/O port for video options and a discrete graphics card on Tower, SFF and Mini. All-in One supports up to two additional monitors via DisplayPort™, or Type-C® USB in alternate mode.
- Configurable FlexPort which provides the following choices: HDMI 2.1, Serial, VGA, DisplayPort™ 1.4a, or USB Type-C® with DisplayPort™ 1.4 (USB Type-C® with DisplayPort™ 1.4 with Power Delivery [PD] on Mini), Thunderbolt 3 (PCIe card on TWR, SFF), Thunderbolt 3 with USB4.0 (port on Mini and will be ready in post launch), and Dual USB Type-A for (Tower, SFF and Mini). See Ports section for port availability by platform. FlexPort is not supported on All-in-One.
- Power consumption of Desktop Mini PC varies per configuration, for the best user experience, please connect PC power cord while using USB-C® cable via Super Speed USB Type-C® port in the rear side of the platform.
- 2nd FlexPort available for configuration on the HP Elite Mini G9 Desktop PCs with the following ports: mini-DisplayPort™ ports and micro-HDMI (when configured with discrete graphic card), Serial, Dual USB Type-A, and 2nd external antenna.
- Configurable NVIDIA® GeForce® discrete graphics card with (3) mini-DisplayPort™ ports and (1) micro-HDMI video port for Mini to support up to (8) monitors with 4K resolution
- Configurable, NVIDIA® GeForce® VR ready and NVIDIA® Quadro® discrete graphics on Tower¹
- Models can be configured with multiple data drives in a RAID array and support RAID 1 configured from factory. Systems
 can be put into RAID1 and RAID0 configurations outside of the factory by adding the appropriate 2nd storage device. To
 enable RAID1 function, system should be configured with the same type and capacity storage device. SFF and TWR desktop
 PCs support a 3rd non-RAID storage when 2 drives are configured with RAID; the Mini desktop PC does not support a 3rd
 non-RAID drive when 2 drives are configured with RAID.
- Audio by Bang & Olufsen (All-in-One)
- HP Eye Ease TÜV Certified Integrated Low Blue Light Panels (All-in-One)
- TÜV Low Noise Certified
- Multicamera software support of an additional webcam (optional) (sold separately) (All-in-One)
- Enhanced Security with HP Security Suite (Refer to Security Section for details)
- ENERGY STAR® certified models available. EPEAT® registered where applicable. Based on US EPEAT® registration according to IEEE 1680.1-2018 EPEAT®. EPEAT® status varies by country. Visit http://www.epeat.net for more information.
- CCC, CECP and SEPA Certified (TWR/SFF/Mini Desktop/All-in-One)
- TCO Edge for All-in-One & TCO 9.0 for Tower/SFF/Mini Desktop
- PC chassis and all internal components and modules are manufactured with low halogen content
- Dust filter available for the following platforms (Mini Desktop PC SFFs and Tower)
- Protected by HP Services, including limited warranties up to 1-1-1(terms and conditions vary by country; certain restrictions and exclusions apply); Care Packs are available up to 5 years Next Business Day Onsite Hardware Support.
- Compliance with CE (Class B) / FCC (Class B) / UL (UL60950-1 /UL62368-1) / CSA (CSA C22.2 No.60950-1-07 / CSA C22.2 No.62368-1-14) / ICES-003 / CCC / VCCI (Class B) / KCC (Class B)

1. VR-ready as optional feature, specific configuration to support: 800 TWR with the Nvidia GeForce 3070 LRH card.

NOTE: See important legal disclosures for all listed specs in their respective feature sections



Features

PRODUCT NAME

HP Elite Mini 800 G9 Desktop PC HP Elite SFF 800 G9 Desktop PC HP Elite Tower 800/880 G9 Desktop PC HP EliteOne 840 23.8 inch G9 All-in-One Desktop PC HP EliteOne 870 27 inch G9 All-in-One Desktop PC

OPERATING SYSTEM

Preinstalled Windows 11 Pro¹

Windows 11 Pro Education¹

Windows 11 Home - HP recommends Windows 11 Pro for business¹

Windows 11 Home Single Language - HP recommends Windows 11 Pro for business1

Windows 11 Pro (preinstalled with Windows 10 Pro Downgrade)^{1,2}

Windows 11 Pro (Windows 11 Enterprise or Windows 10 Enterprise available with a Volume

Licensing Agreement)1

FreeDOS

- 1. Not all features are available in all editions or versions of Windows. Systems may require upgraded and/or separately purchased hardware, drivers, software or BIOS update to take full advantage of Windows functionality. Windows is automatically updated and enabled. High speed internet and Microsoft account required. ISP fees may apply and additional requirements may apply over time for updates. See http://www.windows.com.
- 2. This system is preinstalled with Windows 10 Pro software and also comes with a license for Windows 11 Pro software and provision for recovery software. You may only use one version of the Windows software at a time. Switching between versions will require you to uninstall one version and install the other version. You must back up all data (files, photos, etc.) before uninstalling and installing operating systems to avoid loss of your data.

CHIPSET

	<u>Mini</u>	<u>SFF</u>	<u>TWR</u>	<u> AiO</u>
Intel® Q670	<u>X</u>	<u>X</u>	<u>X</u>	<u>X</u>



Features

PROCESSORS

Intel® 12 th Generation Core™ Processors	<u>Mini</u>	<u>SFF</u>	TWR	<u>AiO</u>
Intel® Core™ i9-12900 Processor with Intel® UHD Graphics 770 (2.4GHz, up to 5.1 GHz with Intel® Turbo Boost Max Technology¹, 30MB L3 cache, 16 cores) 65W². Supports Intel® vPro® Technology³	х	х	х	х
Intel® Core™ i9-12900T Processor with Intel® UHD Graphics 770 (1.4GHz, up to 4.9GHz with Intel® Turbo Boost Technology¹, 30MB cache, 16 cores) 35W²- Supports Intel® vPro® Technology³	Х			
Intel® Core™ i7-12700 processor with Intel® UHD Graphics 770 (2.1 GHz, up to 4.9 GHz with Intel® Turbo Boost Technology¹, 25 MB L3 cache, 12 cores) 65W²	х	x	х	x
Supports Intel® vPro® Technology³				
Intel® Core™ i7-12700T Processor with Intel® UHD Graphics 770 (1.4 GHz, up to 4.7 GHz with Intel® Turbo Boost Technology¹,25MB cache, 12 cores) 35W ^{2.}	X			
Supports Intel® vPro® Technology³				<u> </u>
Intel® Core™ i5-12600 processor with Intel® UHD Graphics770 (3.3 GHz, up to 4.8 GHz with Intel Turbo Boost Technology¹, 18 MB cache, 6 cores) 65W². Supports Intel® vPro® Technology³	х	x	х	X
Intel® Core™ i5-12600T processor with Intel® UHD Graphics 770 (2.1GHz, up to 4.6 GHz with Intel Turbo Boost Technology¹, 18 MB cache, 6 cores) 35W². Supports Intel® vPro® Technology³	х			
Supports meet virio recimotogy				JL
Intel® Core™ i5-12500 processor with Intel® UHD Graphics 770 (3.0GHz, up to 4.6 GHz with Intel Turbo Boost Technology¹, 18 MB cache, 6 cores) 65W². Supports Intel® vPro® Technology³	x	х	X	X
Intel® Core™ i5-12500T processor with Intel® UHD Graphics 770 (2.0GHz, up to 4.4 GHz with Intel Turbo Boost Technology¹, 18 MB cache, 6 cores) 35W². Supports Intel® vPro® Technology³	х			
		II	JL	<u> </u>
Intel® Core™ i5-12400 processor with Intel® UHD Graphics 730 (2.5 GHz, up to 4.4 GHz with Intel Turbo Boost Technology¹, 18 MB cache, 6 cores) 65W².	Х	х	х	X
Intel® Core™ i5-12400T processor with Intel® UHD Graphics 730 (1.8GHz, up to 4.2 GHz with Intel Turbo Boost Technology¹, 18 MB cache, 6 cores) 35W².	X			
		1	1	11
Intel® Core™ i3-12300 processor with Intel® UHD Graphics 730 (3.5GHz, up to 4.4 GHz with Intel Turbo Boost Technology¹, 12 MB cache, 4 cores) 65W².	Х	х	х	Х
Intel® Core™ i3-12300T processor with Intel® UHD Graphics 730 (2.3GHz, up to 4.2 GHz with Intel Turbo Boost Technology¹, 12 MB cache, 4 cores) 35W²-	X			
Intel® Core™ i3-12100 processor with Intel® UHD Graphics 730 (3.3GHz, up to 4.3 GHz with Intel Turbo Boost Technology¹, 12 MB cache, 4 cores) 65W².	Х	Х	Х	Х



Features

Intel® Core™ i3-12100T processor with Intel® UHD Graphics 730 (2.2GHz, up to 4.1 GHz with Intel Turbo Boost Technology¹, 12 MB cache, 4 cores) 35W².	X			
		I -	1	11
Intel® 13 th Generation Core™ Processors	<u>Mini</u>	<u>SFF</u>	<u>TWR</u>	<u>AiO</u>
Intel® Core™ i9-13900 Processor with Intel® UHD Graphics 770 (P-core Max turbo frequency up to 5.2 GHz, up to 5.5 GHz with Intel® Turbo Boost Max Technology¹, 36MB L3 cache, 24 cores) 65W². Supports Intel® vPro® Technology³	х	х	х	х
Intel® Core™ i9-13900T Processor with Intel® UHD Graphics 770 (P-core Max turbo frequency up to 5.1 GHz, up to 5.3GHz with Intel® Turbo Boost Technology¹, 36MB cache, 24 cores) 35W². Supports Intel® vPro® Technology³	х			
		11	1	7[
Intel® Core™ i7-13700 processor with Intel® UHD Graphics 770 (P-core Max turbo frequency up to 5.1 GHz, up to 5.2 GHz with Intel® Turbo Boost Technology¹, 30 MB L3 cache, 16 cores) 65W² Supports Intel® vPro® Technology³	x	х	х	x
Intel® Core™ i7-13700T Processor with Intel® UHD Graphics 770 (P-core Max turbo frequency up to 4.8 GHz, up to 4.9 GHz with Intel® Turbo Boost Technology¹,30MB cache, 16 cores) 35W². Supports Intel® vPro® Technology³	х			
		J		
Intel® Core™ i5-13600 processor with Intel® UHD Graphics 770 (P-core Max turbo frequency up to 5.0 GHz, 24 MB cache, 14 cores) 65W ^{2.} Supports Intel® vPro® Technology³	х	х	x	x
Intel® Core™ i5-13600T processor with Intel® UHD Graphics 770 (P-core Max turbo frequency up to 4.8 GHz, 20 MB cache, 14 cores) 35W². Supports Intel® vPro® Technology³	X			
Intel® Core™ i5-13500 processor with Intel® UHD Graphics 770 (P-core Max turbo frequency up to 4.8 GHz, 24 MB cache, 14 cores) 65W ^{2.} Supports Intel® vPro® Technology³	x	х	x	x
Intel® Core™ i5-13500T processor with Intel® UHD Graphics 770 (P-core Max turbo frequency up to 4.6 GHz, , 20 MB cache, 14 cores) 35W ^{2.} Supports Intel® vPro® Technology³	X			
Intel® Core™ i5-13400 processor with Intel® UHD Graphics 730 (P-core Max turbo frequency up to 4.6 GHz, 20 MB cache, 10 cores) 65W ^{2.}	х	х	Х	Х
Intel® Core™ i5-13400T processor with Intel® UHD Graphics 730 (P-core Max turbo frequency up to 4.4 GHz,, 20 MB cache, 10 cores) 35W².	Х			
Intel® Core™ i3-13100 processor with Intel® UHD Graphics 730 (P-core Max turbo frequency up to 4.5 GHz, 12 MB cache, 4 cores) 65W²-	Х	Х	х	X
Intel® Core™ i3-13100T processor with Intel® UHD Graphics 730 (P-core Max turbo frequency up to 4.2 GHz, , 12 MB cache, 4 cores) 35W².	Х			

^{1.} Intel® Turbo Boost technology requires a PC with a processor with Intel Turbo Boost capability. Intel Turbo Boost performance varies depending on hardware, software and overall system. See http://www.intel.com/technology/turboboost for more information.

^{2.} Multi-core is designed to improve performance of certain software products. Not all customers or software applications will necessarily benefit from use of this technology. Performance and clock frequency will vary depending on application workload and your hardware and software



Features

configurations. Intel's numbering, branding and/or naming is not a configuration measurement of higher performance.

3. For full Intel® vPro® functionality, Windows 10 Pro 64 bit, a vPro supported processor, vPro enabled chipset, vPro enabled wired LAN and/or WLAN card and TPM 2.0 are required. See http://intel.com/vpro. Some functionality of vPro technology, such as Intel Active management technology and Intel Virtualization technology, requires additional 3rd party software in order to run. Availability of future "virtual appliances" applications for Intel vPro technology is dependent on 3rd party software providers. Compatibility of this generation of Intel vPro technology-based hardware with future "virtual appliances" is yet to be determined.

GRAPHICS

Integrated Intel® Graphics	<u>Mini</u>	<u>SFF</u>	<u>TWR</u>	<u>AiO</u>
Intel® UHD Graphics 770 (integrated in 12 th & 13 th gen Core i5-1x500(T), and above processors)	X	Х	Х	Х
Intel® UHD Graphics 730 (integrated in 12 th & 13 th gen Core i5-1x 400(T), and i3 processors)	х	х	х	X

Optional Discrete Graphics Solutions	<u>Mini</u>	<u>SFF</u>	<u>TWR</u>	<u>AiO</u>
NVIDIA® GeForce® RTX 3070 8GB GDDR6 LHR Graphics card ¹			X	
NVIDIA® GeForce® RTX 3050Ti 4GB GDDR6 Graphics card	X ²			Х
NVIDIA® GeForce® RTX 3050 8GB GDDR6 Graphics card ^{3, 4}			Х	
NVIDIA® GeForce® RTX 3060 12GB GDDR6 Graphics card³			X	
NVIDIA® T400 2GB GDDR6 3 mDP Graphics card ⁵		X	Х	
NVIDIA® T400 4GB GDDR6 Graphics card		X	Х	
Intel® Arc™ A380 6GB GDDR6 Graphics card⁴			Х	
AMD Radeon™ RX 6300 2GB GDDR6 Graphics card		X	Х	

- 1. Requires the 550W chassis
- 2. Only available on the Desktop Mini with a 35W Processor and supports (3) Mini DP 1.4 Ports and (1) Micro —HDMI 2.0 port in order to drive up to 8 displays directly on the Desktop Mini.
- 3. Not available with the 260W chassis.
- 4. Only available with the 13th Generation processors.
- 5. Only available with the 12th Generation processors.

Adapters and Cables	<u>Mini</u>	<u>SFF</u>	<u>TWR</u>	<u>AiO</u>
HP DisplayPort™ Cable	X	Х	Х	X
HP DisplayPort™ to DVI-D Adapter	Х			Х
HP DisplayPort™ to HDMI True 4K Adapter	X	Х	Х	X
HP DisplayPort™ to VGA Adapter	X	Х	X	X
HP USB to Serial Port Adapter	X	Х	Х	X
HP USB-C® to HDMI Adapter				X
HP USB-C® to DisplayPort™ Adapter				X
HP HDMI Standard Cable Kit (HDMI)		Х	X	X
50cm USB-C Cable (100W power delivery)	X			



Features

STORAGE

NOTE: Starting from November 1st, 2023, all shipments will require Windows to be installed when selecting a SSD. HDD can only be configured as additional data drives and not as the boot drive.

3.5 inch SATA Hard Disk Drives (HDD)	<u>Mini</u>	<u>SFF</u>	<u>TWR</u>	<u>AiO</u>
500GB* 7200RPM SATA HDD		Х	Х	
1TB* 7200RPM SATA HDD		Х	X	
2TB* 7200RPM SATA HDD		Х	Х	

2.5 inch SATA Hard Disk Drives (HDD)	<u>Mini</u>	<u>SFF**</u>	TWR**	<u>AiO</u>
500GB* 7200RPM SATA HDD	X	X	X	
1TB* 7200RPM SATA HDD	X	X	Х	
2TB* 5400RPM SATA HDD	X			
500GB 7200RPM Self Encrypted OPAL2 SATA HDD**	X	X	X	

^{*} Storage DriveLock does not work with Self Encrypting or Optane based storage.

^{** 2.5} inch SATA Hard Disk Drives are only available with the removable Hard Disk Drive carrier, and as the primary drive only on Tower and SFF.

M.2 PCIe NVMe Solid State Drives (SSD) ¹	<u>Mini</u>	<u>SFF</u>	<u>TWR</u>	<u>AiO</u>
256GB M.2 2280 PCIe NVMe SSD	Х	X	X	Х
512GB M.2 2280 PCIe NVMe SSD	Х	X	X	X
1TB M.2 2280 PCIe NVMe SSD	Х	X	X	Х
256GB M.2 2280 PCIe NVMe Three Layer Cell SSD ³	Х	X	X	X
512GB M.2 2280 PCIe NVMe Three Layer Cell SSD	Х	X	X	Х
1TB M.2 2280 PCIe NVMe Three Layer Cell SSD	Х	X	X	X
2TB M.2 2280 PCIe NVMe Three Layer Cell SSD	Х	X	X	Х
256GB M.2 2280 PCIe NVMe Self Encrypted OPAL2 Three Layer Cell SSD ^{2, 3}	Х	X	X	X
512GB M.2 2280 PCIe NVMe Self Encrypted OPAL2 Three Layer Cell SSD ²	X	X	X	X
256GB M.2 2280 PCIe OPAL2 NVMe SSD	X	X	X	X

^{1.} For hard drives and solid state drives, GB = 1 billion bytes. TB = 1 trillion bytes. Actual formatted capacity is less. Up to 36 GB (for Windows) of system disk is reserved for the system recovery software

^{3.} Only available with the 12th Generation processors.

Optical Disc Drives	<u>Mini</u>	<u>SFF</u>	<u>TWR</u>	<u>AiO</u>
HP 9.5mm Slim DVD-ROM Drive ¹		X	X	
HP 9.5mm Slim DVD Writer Drive ¹		X	Х	

^{1.} HD-DVD disks cannot be played on this drive. No support for DVD-RAM. Actual speeds may vary. Don't copy copyright-protected materials. Double Layer discs can store more data than single layer discs. Discs burned with this drive may not be compatible with many existing single-layer DVD drives and players.

Media Card Reader	<u>Mini</u>	<u>SFF</u>	<u>TWR</u>	<u>AiO</u>
SD 4.0 with 5-in-1 Interface (Supports SD, SDXC, SDHC, UHS-I, UHS-II)		X	X	Х



^{2.} Storage DriveLock does not work with Self Encrypting or Optane based storage

HP Elite Series 800 G9 Desktops PCs

QuickSpecs

Features

NOTE: For hard drives and solid state drives, GB = 1 billion bytes. TB = 1 trillion bytes. Actual formatted capacity is less. Up to 36 GB (for Windows) of system disk is reserved for the system recovery software.



Features

MEMORY

Memory Type	<u>Mini</u>	SFF*	TWR*	<u>AiO</u>
DDR5-4800 (Transfer rates up to 4800 MT/s), Max 64 GB, 2 SO-DIMM	Х			Х
DDR5-4800 UDIMM module, Max 128 GB, 4 DIMM slots		Х	Х	
DDR5-5600 (Transfer rates up to 5600 MT/s), Max 64 GB, 2 SO-DIMM				Х

^{*}NOTE: Memory modules support data transfer rates up to 4800 MT/s; system speed up to 4400 MT/s, following Intel's design guideline. Actual data rate is determined by the system configuration.

^{*}NOTE: All memory slots are customer accessible / upgradeable.

Memory Configuration	<u>Mini</u>	<u>SFF</u>	<u>TWR</u>	<u>AiO</u>
8GB (1 x 8GB)	X	X	Х	X
16GB (2 x 8GB)	X	Х	Х	X
32GB (4 x 8GB)		X	Х	
16GB (1 x 16GB)	Х	Х	Х	X
32GB (2 x 16GB)	X	Х	Х	X
64GB (4 x 16GB)		Х	Х	
32GB (1 x 32GB)	Х	Х	Х	X
64GB (2 x 32GB)	Х	Х	Х	X
128GB (4 x 32GB)		Х	Х	



^{*}NOTE: System architecture design is 2 DIMMS per channel and the population starts from the furthest memory slot from the processor.

^{*}NOTE: Symmetric configurations are required for the 2 DIMMs within the same memory channel.

^{*}NOTE: To achieve optimal memory speed, HP strongly recommends using identical memory modules (e.g., same capacity, same part number and from the same supplier) within the same memory channel

Features

NETWORKING/COMMUNICATIONS

Ethernet (RJ-45)	<u>Mini</u>	<u>SFF</u>	<u>TWR</u>	<u>AiO</u>
Intel® I219-LM 1 Gigabit Network Connection LOM (vPro)	X	X	X	X
Intel® Ethernet Network Adapter I225-T1 (optional)	X	Х	X	

Wireless	<u>Mini</u>	<u>SFF</u>	<u>TWR</u>	<u>AiO</u>
Intel® Wi-Fi 6E AX211 + BT5.3 Wireless Card (802.11AX 2x2 vPro, supporting gigabit data rate¹)	X	Х	X	X
Intel® Wi-Fi 6E AX211 + BT5.3 Wireless Card (802.11AX 2x2 non-vPro, supporting gigabit data rate¹)	X	X	X	X
Realtek RTL8852BE 802.11ax² 2x2 Wi-Fi® 6¹ + BT5.3 Wireless Card	X	X	Х	X

^{1.} Wi-Fi 6 is designed to support gigabit data rate when transferring files between two devices connected to the same router. Requires a wireless router, sold separately, that supports 80MHz and higher channels.

NOTE: All HP G9 Minis and AiOs support Wi-Fi 6E. HP 800 G9 TWR/SFF desktops with Intel® 13th Gen CPUs support Wi-Fi 6E.

NOTE: The HP 800 G9 TWR/SFF requires Intel® 13th Gen processor to support Wi-Fi 6E and requires a Wi-Fi 6E router, sold separately, to function in the 6GHz band. Availability of public wireless access points limited. Wi-Fi 6E is backwards compatible with prior 802.11 specs. Available in countries where Wi-Fi 6E is supported. For HP 800 G9 TWR/SFF without Intel® 13th Gen processors, the product does not support Wi-Fi 6E standard and does not operate under 6GHz band. The product is compatible with 6GHz and other routers, sold separately, which have capability to operate in 2.4GHz and 5GHz, in compliance with Wi-Fi 6 and prior 802.11 specs. The actual throughput depends on network condition and router configuration. Internet service required and public wireless access points are limited.

NOTE: WiFi-6E might be restricted by local regulation and only available in countries where Wi-Fi 6E is supported. HP will enable countries in the future by upgrading BIOS in default as the technology becomes available in more regions.

KEYBOARDS AND POINTING DEVICES

Keyboards	<u>Mini</u>	<u>SFF</u>	<u>TWR</u>	<u>AiO</u>
HP Wired Desktop 320K Keyboard	Х	Х	X	X
HP USB Business Slim Wired SmartCard CCID Keyboard	Х	Х	X	X
HP Business Slim PS/2 Wired Keyboard		Х	X	
HP 125 Wired Keyboard	Х	Х	X	X
HP 125 AntiMicrobial Wired Keyboard (China Only)	Х	Х	X	X

Keyboard and Mouse Combo	<u>Mini</u>	<u>SFF</u>	<u>TWR</u>	<u>AiO</u>
HP 655 Wireless Keyboard and Mouse Combo	Х	Х	Х	Х

Mouse	<u>Mini</u>	<u>SFF</u>	<u>TWR</u>	<u>AiO</u>
HP Wired 320M Mouse	X	X	X	X
HP PS/2 Mouse		X	X	
HP Wired 125 Mouse	X	X	X	X
HP Wired 128 Laser Mouse	X	X	X	X
HP Wired 125 Antimicrobial Mouse (China only)	X	X	X	X



^{2.} Usage of the 6GHz band relies on Windows 11 Operating System support.

Features

SECURITY

	<u>Mini</u>	<u>SFF</u>	<u>TWR</u>	<u>AiO</u>
TPM 2.0 endpoint security controller (Infineon SLB9672/Nuvoton NPCT760HABYX) shipped with Windows 11. Common Criteria EAL4+Certified. FIPS 140-2 Level 2 Certified.	x	х	х	х
Solenoid Lock & Intrusion Sensor (optional)		X	X	
Intrusion Sensor for Mini/AiO (integrated in the PCA, can be enabled/disabled through BIOS)	х			X
Support for chassis cable lock devices	(10 mm barrel or smaller)	x	x	х
Support for chassis padlocks devices	Х	X	X	
HP Fingerprint Sensor (optional)				Х
SATA port disablement (via BIOS)	Х	X	X	
Serial, USB enable / disable (via BIOS)	Х	X	X	Х
Serial, parallel, USB enable / disable (via BIOS)	Х	X	X	Х
Optional USB Port Disable at factory (user configurable via BIOS)	Х	X	X	Х
Removable media write/boot control	Х	X	X	Х
Power-on password (via BIOS)	Х	X	X	Х
Setup password (via BIOS)	Х	X	X	Х



Features

PORTS

I/O Ports – Internal Ports	<u>Mini</u>	<u>SFF</u>	<u>TWR</u>	<u>AiO</u>
PCI Express 4.0 x16		1	1	
PCI Express 3.0 x16 (wired as x4)		1	1	
PCI Express 3.0 x1		2	2	
SATA 3.0 (6Gbps) port.		4	4	
Internal SATA storage connector	1			
M.2 PCIe	(1) M.2 PCIe3 x1 2230 (for WLAN) (1) M.2 PCIe4 x4 2280 (for storage) (1) M.2 PCIe4 x4 2280 (for storage)	2230 (for WLAN) (2) M.2 PCIe 4 x4 2280 (for storage)	(1) M.2 PCle 3 x1 2230 (for WLAN) (2) M.2 PCle 4 x4 2280 (for storage)	(1) M.2 WLAN+BT Combo; (3) M.2 2280 for NVME SSD storage. One attached to CPU PCIe Gen 4.0, Two attached to PCH PCIe Gen 3.0

NOTE: M.2 SSD attached to CPU is PCle Gen 4, the other two M.2 are PCle Gen 3 (AIO).

NOTE: For Mini with M.2 Storage config, there will be no SATA drive bracket. If you plan to use or upgrade the storage with any 2.5" SATA drive, please select a DM SATA Drive Bracket (available as both factory configured and after-market option).

NOTE: PCI slots for TWR are full height and SFF are low profile.

Standard User Accessible Ports	<u>Mini</u>	<u>SFF</u>	<u>TWR</u>	<u>AiO</u>
Type-A Hi-Speed USB 480Mbps signaling rate port		3 (rear)	3(rear)	
Type-A SuperSpeed USB 5 Gbps signaling rate port		3 (rear)	3 (rear)	2 (rear)
Type-A SuperSpeed USB 10 Gbps signaling rate port	2(front) 3 (rear)	4 (front)	4 (front)	2 (rear) 1 (side)
Type-C [®] SuperSpeed USB 10Gbps signaling rate port (USB-C [®] option has alt mode DisplayPort™ 1.4 and 15W output)				1 (rear)
Type-C® SuperSpeed USB 20Gbps signaling rate port	1 (front)	1 (front)	1 (front)	1 (side)
Video ¹	2 DisplayPort™ 1.4a 1 HDMI 2.1	2 DisplayPort™ 1.4a 1 HDMI 1.4b	2 DisplayPort™ 1.4a 1 HDMI 1.4b	1 DisplayPort™ 1.4 (rear) 1 USB Type-C® with alt mode display (rear) 1 HDMI-In (rear)
Audio	1 Combo Audio Jack with CTIA and OMTP headset support (front)	1 Universal Audio Jack with CTIA and OMPT headset support (front); 1 Audio-Line- in/Line out (rear)	1 Universal Audio Jack with CTIA and OMPT headset support (front); 1 Audio-Line- in/Line out (rear)	1 CTIA/OMTP UAJ (side)

^{1.} For actual resolution supported, refer to the Graphics section of this document.



Features

(1) Flexible Port 1, choice of <u>one</u> of the following:	<u>Mini</u>	<u>SFF</u>	<u>TWR</u>	<u>AiO</u>
Dual Type-A SuperSpeed USB 5 Gbps signaling rate port	1	1	1	
Type-C® SuperSpeed USB 10Gbps signaling rate port	1 SuperSpeed USB 10Gbps signaling rate port w/ DisplayPort™ Alt Mode and power intake via USB Type-C® Power Delivery up to 100W	1	1	
Thunderbolt™ 3.0 with USB 4.01	1 ²	1	1	
Video	1 DisplayPort™ 1.4a <u>or</u> HDMI 2.1 <u>or</u> VGA	1 DisplayPort™ 1.4a <u>or</u> HDMI 2.1 <u>or</u> VGA	1 DisplayPort™ 1.4a <u>or</u> HDMI 2.1 <u>or</u> VGA	
Serial	1 ²	1	1	
Fiber NIC Adapter	1 1 Gbps NIC			
RJ-45 Ethernet NIC	1 2.5GbE			

^{1.} Occupies a PCIe slot on TWR/SFF. Available in Q3, 2021.

^{2.} Sold separately or as an optional feature.

(1) Flexible Port 2, choice of <u>one</u> of the following:	<u>Mini</u>	<u>SFF</u>	<u>TWR</u>	<u>AiO</u>
Type-A USB	1 Dual Type-A Hi- Speed USB 480Mbps signaling rate port			
Serial	1			
Discrete Graphics	1			
2 nd External antenna	1			

NOTE: For Desktop Mini with M.2 Storage config, there will be no SATA drive bracket. If you plan to use or upgrade the storage with any 2.5" SATA drive, please select a DM SATA Drive Bracket (available as both factory configured and after market option).

Bays	<u>Mini</u>	<u>SFF</u>	<u>TWR</u>	<u>AiO</u>
Slim Optical Disc Drive (ODD or removable storage, optional)		1	2	
SD Card Reader (optional)		1	1	1
2.5" Internal Storage Drive	1 ³			
3.5" Internal Storage Drive		2	2	

^{3.} SATA 2.5" internal storage drive cannot be selected if discrete graphic card is selected.



Features

USB SPECIFICATION AND MARKETING NAME MAPPING TABLE

Marketing Name	Technical Terminology	
Hi-Speed USB 480Mbps signaling rate	USB 2.0	
SuperSpeed USB 5Gbps signaling rate	USB 3.2 Gen 1	
SuperSpeed USB 10Gbps signaling rate	USB 3.2 Gen 2	
SuperSpeed USB 20Gbps signaling rate	USB 3.2 Gen 2x2	



Features

SOFTWARE COMPONENTS AND APPLICATIONS WITH WINDOWS

Software

HP Easy Clean¹

HP OuickDrop²

HP PC Hardware Diagnostics UEFI

HP Desktop Support Utilities

HP Privacy Settings

HP Setup Integrated 00BE

HP Support Assistant³

HP Notifications

HP Connection Optimizer

HP Smart Support⁴

HP Services Scan⁵

Buy Microsoft Office (sold separately)

myHP with Multicamera support (AIO&Mini)

Manageability Features

HP Connect for Microsoft Endpoint Manager⁶

HP Image Assistant Gen5 (download)

HP Manageability Integration Kit (download)⁷

HP Client Management Script Library (download)

HP Patch Assistant (download)8

HP Driver Packs (download)

HP Cloud Recovery9

HP Client Catalog (download)

Security Management

HP Wolf Security for Business¹⁰ includes:

HP Sure Click¹¹

HP Sure Sense 212

HP Sure Run¹³

HP Sure Recover¹⁴

HP Sure Start¹⁵

HP Tamper Lock¹⁶

HP Sure Admin¹⁷

BIOS

HP BIOSphere Gen6¹⁸

HP Secure Erase¹⁹

HP DriveLock & Automatic DriveLock

BIOS Update via Network

Absolute Persistence Module²⁰

TPM 2.0 Embedded Security Chip (Common Criteria EAL4+ Certified) (FIPS 140-2 Level 2 Certified)

- 1. HP Easy Clean requires Windows 10 RS3 and will disable the keyboard, touchscreen, and clickpad only. Ports are not disabled. See user guide for cleaning instructions.
- 2. HP Quick Drop requires Internet access and Windows 10 or higher PC preinstalled with HP QuickDrop app and either an Android device (phone or tablet) running Android 7 or higher with the Android HP QuickDrop app, and /or an iOS device (phone or tablet) running iOS 12 or higher with the iOS HP QuickDrop app.
- 3. HP Support Assistant requires Windows and Internet Access
- 4. HP Smart Support requires HP TewchPulse to be installed. For more information about how to enable ot ti download HP Smart Support please visit http://www.hp.com/smart-support.
- 5. HP Services Scan is provided with Windows Update on select products and will check entitlement on each hardware device to determine if an HP TechPulse-enabled service has been purchased, and will download applicable software automatically. HP TechPulse is a telemetry and analytics platform that provides critical data around devices and applications and is not sold as a standalone service. HP TechPulse follows stringent GDPR privacy regulations and is ISO27001, ISO27701, ISO27017 and SOC2 Type2 certified for Information Security. Internet access with connection to



Features

TechPulse portal is required. For full system requirements or to disable this feature, please visit http://www.hpdaas.com/requirements. Not applicable in China.

- 6. HP Connect for Microsoft Endpoint Manager is available from the Azure Market Place for HP Pro, Elite, Z and Point-of-Sale PCs managed with Microsoft Endpoint Manager. Subscription to Microsoft Endpoint Manager required and sold separately. Network connection required.
- 7. HP Manageability Integration Kit can be downloaded from http://www.hp.com/go/clientmanagement.
- 8. HP Patch Assistant available on select HP PCs with the HP Manageability Kit that are managed through Microsoft System Center Configuration Manager. HP Manageability Integration Kit can be downloaded from http://www8.hp.com/us/en/ads/clientmanagement/overview.html.

 9. HP Cloud Recovery is available for Z by HP, HP Elite and Pro desktops and laptops PCs with Intel® or AMD processors and requires an open, wired network connection. Note: You must back up important files, data, photos, videos, etc. before use to avoid loss of data. Detail, please refer to: https://support.hp.com/us-en/document/c05115630.
- 10. HP Wolf Security for Business requires Windows 10 or higher, includes various HP security features and is available on HP Pro, Elite, RPOS and Workstation products. See product details for included security features and OS requirement.
- 11. HP Sure Click requires Windows 10 Pro or higher or Enterprise. See https://bit.ly/2PrLT6A SureClick for complete details.
- 12. HP Sure Sense 2 is available on select HP PCs with Windows 10 Pro, Windows 10 Enterprise, Windows 11 Pro, or Windows 11 Enterprise OS.
- 13. HP Sure Run Gen5 is available on select HP PCs and requires Windows 10 and higher.
- 14. HP Sure Recover Gen5 with Embedded Reimaging is an optional feature which requires Windows 10 and higher must be configured at purchase. You must back up important files, data, photos, videos, etc. before use to avoid loss of data. Network based recovery using Wi-Fi is only available on PCs with Intel Wi-Fi Module
- 15. HP Sure Start Gen7 is available on select HP PCs and requires Windows 10 and higher
- 16. Enable/disable by customers or IT administrator with administrator authority.
- 17. HP Sure Admin requires Windows 10 or higher, HP BIOS, HP Manageability Integration Kit from http://www.hp.com/go/clientmanagement and HP Sure Admin Local Access Authenticator smartphone app from the Android or Apple store
- 18. HP BIOSphere Gen6 features may vary depending on the platform and configuration.
- 19. HP Secure Erase for the methods outlined in the National Institute of Standards and Technology Special Publication 800-88 "Clear" sanitation method. HP Secure Erase does not support platforms with Intel® Optane™.
- 20. Absolute firmware module is shipped turned off and can only be activated with the purchase a license subscription and full activation of the software agent. License subscriptions can be purchased for terms ranging multiple years. Service is limited, check with Absolute for availability outside the U.S. Certain conditions apply. For full details visit: https://www.absolute.com/about/legal/agreements/absolute/.



Features

UNIT ENVIRONMENT AND OPERATING CONDITIONS

ENERGY STAR® certified models available

ENERGY STAR® certified. EPEAT® registered where applicable. Based on US EPEAT® registration according to IEEE 1680.1-2018 EPEAT®. EPEAT® status varies by country. Visit http://www.epeat.net for more information.

Low halogen (chassis, all internal components and modules)1

TAA compliant models available

1. External power supplies, power cords, cables and peripherals are not Low Halogen. Service parts obtained after purchase may not be Low Halogen.

UNIT ENVIRONMENT AND OPERATING CONDITIONS

General Unit Operating Guidelines

- Keep the computer away from excessive moisture, direct moisture and the extremes of heat and cold, to ensure that unit
 is operated within the specified operating range.
- Leave a 10.2 cm (4 in) clearance on all vented sides of the computer to permit the required airflow.
- Never restrict airflow into the computer by blocking any vents or air intakes.
- Do not stack computers on top of each other or place computers so near each other that they are subject to each other's re-circulated or preheated air.
- Occasionally clean the air vents on the front, back, and any other vented side of the computer. Lint, dust and other foreign
 matter can block the vents and limit the airflow.
- If the computer is to be operated within a separate enclosure, intake and exhaust ventilation must be provided on the
 enclosure, and the same operating guidelines listed above will still apply.

Temperature Range Operating: 50° to 95° F (10° to 35° C)²

Non-operating: -22° to 149° F (-30° to 65° C)

Relative Humidity Operating: 10% to 90% (non-condensing at ambient)

Non-operating: 5% to 95% (non-condensing at ambient)

Maximum Altitude Operating: 5000m

(unpressurized) Non-operating: 50000ft (15240 m)

2. Operating temperature is de-rated 1.0 deg C per 300 m (1000 ft) to 3000 m (10,000 ft) above sea level, no direct sustained sunlight. Maximum rate of change is 10 deg C/Hr. The upper limit may be limited by the type and number of options installed.



Features

ENVIRONMENTAL & INDUSTRY

HP Elite Mini 800 G9 Desktop PC

HP Elite Mini 800 G9 Desk Eco-Label Certifications & declarations Sustainable Impact Specifications	This product has received or is in to be labeled with one or more of the IT ECO declaration US ENERGY STAR® US Federal Energy Manager	ment Program (FEMP) he United States. See http:/ Program (CECP) Protection Administration (2) No 617/2013 (ErP Lot 3) he, Panel and Speaker ¹	ed to the following approvals and may //www.epeat.net for registration (SEPA)	
	 Low halogen³ Outside Box and corrugated cushions are 100% sustainably sourced and recyclable⁴ Molded Paper Pulp Cushion inside box is 100% sustainably sourced and recyclable⁵ Bulk packaging available⁶ 			
System Configuration	The configuration used for the End Desktop model is based on a "Typ		ared Noise Emissions data for the	
Energy Consumption (in accordance with US ENERGY STAR® test method)	115VAC, 60Hz	230VAC, 50Hz	100VAC, 50Hz	
Normal (Short idle)	7.38 W	7.49 W	7.18 W	
Normal Operation (Long idle)	2.34 W	2.42 W	2.18 W	
Sleep	2.26 W	2.34 W	2.1 W	
Off	0.63 W	0.71 W	0.47 W	
Heat Dissipation*	not offer ENERGY STAR® certified con	e ENERGY STAR® Logo are com A) ENERGY STAR® specification figurations, then energy effici		
Normal Operation (Short idle)	25.2 BTU/hr	25.6 BTU/hr	24.6 BTU/hr	
Normal Operation (Long idle)	8 BTU/hr	8.3 BTU/hr	7.5 BTU/hr	
Sleep	7.7 BTU/hr	8 BTU/hr	7.2 BTU/hr	
Off	2.2 BTU/hr 2.4 BTU/hr 1.6 BTU/hr			
	NOTE: Heat dissipation is calculated bone hour.	based on the measured watts,	assuming the service level is attained for	
Declared Noise Emissions (in accordance with ISO 7779 and ISO 9296)	Sound Power (L _{WAd} , bels)		Sound Pressure (L _{pAm} , decibels)	
Typically Configured – Idle	2.7		17	



Features

Fixed Disk – Random writes		2.7	17	
Longevity and Upgrading	This product can be upgraded, possibly extending its useful life by several years. Upgradeable features and/or components contained in the product may include:			
		and the state of t	1. 457 St. H d. f.	
	Spare parts are available throughout the warranty period and or for up to "5" years after the			
Additional Information	 production. This product is in compliance with the Restrictions of Hazardous Substances (RoHS) directions 			
Additional information	-	/65/EC.	Substances (ROHS) unective	
		P product is designed to comply with the Waste Electrical a	and Electronic Equipment	
) Directive – 2002/96/EC.		
	• This pı	oduct is in compliance with California Proposition 65 (Stat	e of California; Safe Drinking	
		and Toxic Enforcement Act of 1986).		
		oduct is in compliance with the IEEE 1680 (EPEAT) standa	rd at the Gold level, see	
		www.epeat.net		
		s parts weighing over 25 grams used in the product are m	arked per ISO11469 and	
	ISO104	13. Oduct is 92.7% recycle-able when properly disposed of at	and of life	
	i i i i i i i	oduct is 32.7% recycle-able when property disposed of at	end of the.	
			T	
Packaging Materials	External:	PAPER/Corrugated	405 g	
	Internal	PAPER/Molded pulp	74 g	
	Internal:	PLASTIC/Polyethylene low density - LDPE	5 g	
	The plastic packaging material contains at least 80.0% recycled content. The corrugated paper packaging materials contains at least 80.0% recycled content.			
RoHS Compliance		lies fully with materials regulations. We were among the f		
Non's comptiance		n the European Union (EU) Restriction of Hazardous Subst		
		rldwide through the HP GSE. HP has contributed to the dev		
	legislation in Europe, as well as China, India, and Vietnam.			
	We believe the RoHS directive and similar laws play an important role in promoting industry-wide			
elimination of substances of concern. We have supported the inclusion of additional subst				
	including PVC, BFRs, and certain phthalates—in future RoHS legislation that pertains to electrical and electronics products.			
	We met our v	voluntary objective to achieve worldwide compliance with	the new FII RoHS	
	We met our voluntary objective to achieve worldwide compliance with the new EU RoHS requirements for virtually all relevant products by July 2013, and we will continue to extend the scope of the commitment to include further restricted substances as regulations continue to evolve.			
	To obtain a c	opy of the HP RoHS Compliance Statement, see: HP RoHS	nosition statement	
Material Usage		duct does not contain any of the following substances in e	xcess of regulatory limits	
	(refer to the HP General Specification for the Environment at http://www.hp.com/hpinfo/globalcitizenship/environment/pdf/gse.pdf):			
	• Asbest		se.par):	
		Azo Colorants		
		Brominated Flame Retardants – may not be used as flam	e retardants in plastics	
 Cadmium Chlorinated Hydrocarbons Chlorinated Paraffins Formaldehyde 				
	Halogenated Diphenyl Methanes Lead carbonates and sulfates			
 Lead and Lead compounds Mercuric Oxide Batteries 				
		ic Oxide Batteries - finishes must not be used on the external surface design	ed to be frequently bandled	
		d by the user.	ica to be frequently fidiluted	
		Depleting Substances		
	,	, , , , , , , , , , , , , , , , , , , ,		



Features

	Polybrominated Biphenyls (PBBs)
	Polybrominated Biphenyl Ethers (PBBEs)
	Polybrominated Biphenyl Oxides (PBBOs)
	Polychlorinated Biphenyl (PCB)
	Polychlorinated Terphenyls (PCT)
	 Polyvinyl Chloride (PVC) – except for wires and cables, and certain retail packaging has been
	voluntarily removed from most applications.
	Radioactive Substances
	 Tributyl Tin (TBT), Triphenyl Tin (TPT), Tributyl Tin Oxide (TBTO)
Packaging Usage	HP follows these guidelines to decrease the environmental impact of product packaging:
	Eliminate the use of heavy metals such as lead, chromium, mercury and cadmium in
	packaging materials.
	 Eliminate the use of ozone-depleting substances (ODS) in packaging materials.
	 Design packaging materials for ease of disassembly.
	 Maximize the use of post-consumer recycled content materials in packaging materials.
	Use readily recyclable packaging materials such as paper and corrugated materials. Padves pine and visible of padves as to improve the page of the lafticion of the laftic
	Reduce size and weight of packages to improve transportation fuel efficiency. Reduce size and weight of packages to improve transportation fuel efficiency.
	 Plastic packaging materials are marked according to ISO 11469 and DIN 6120 standards.
Find of life Management	UD to a ffew and of life UD and at action and an adjacent in a second and a first up a first u
	HP Inc. offers end-of-life HP product return and recycling programs in many geographic areas. To
	recycle your product, please go to: http://www.hp.com/go/reuse-recycle or contact your nearest
	HP sales office. Products returned to HP will be recycled, recovered or disposed of in a responsible
	manner.
	The EU WEEE directive (2002/95/EC) requires manufacturers to provide treatment information for
	each product type for use by treatment facilities. This information (product disassembly
	instructions) is posted on the Hewlett Packard web site at: http://www.hp.com/go/recyclers. These
	nstructions may be used by recyclers and other WEEE treatment facilities as well as HP OEM
	customers who integrate and re-sell HP equipment.
	Global Citizenship Report
	http://www.hp.com/hpinfo/globalcitizenship/gcreport/index.html
1	Eco-label certifications
	http://www8.hp.com/us/en/hp-information/environment/ecolabels.html
1	SO 14001 certificates:
	http://h20195.www2.hp.com/V2/GetDocument.aspx?docname=c04755842
	and
	http://www.hp.com/hpinfo/globalcitizenship/environment/pdf/cert.pdf
footnotes	
	1. Percentage of ocean-bound plastic contained in each component varies by product.
	2. Recycled plastic content percentage is based on the definition set in the IEEE 1680.1-2018 standard. 3. External power supplies, WWAN modules, power cords, cables and peripherals excluded.
	100% outer box packaging and corrugated cushions made from sustainably sourced certified and recycled
	fibers.
	4. 100% outer box packaging and corrugated cushions made from sustainably sourced certified and recycled
	fibers.
	5. Fiber cushions made from 100% recycled wood fiber and organic materials.
	5. Plastic cushions are made from from >90% recycled plastic.

Features

HP Elite SFF 800 G9 Desktop PC

Eco-Label Certifications & declarations declarations Sustainable Impact Specifications				
		inside box is 100% sustainably sour		
System Configuration	The configuration used for the End Desktop model is based on a "Typ	ergy Consumption and Declared Noisically Configured Desktop.	se Emissions data for the	
Energy Consumption (in accordance with US ENERGY STAR® test	115VAC, 60Hz	230VAC, 50Hz	100VAC, 50Hz	
method)				
Normal Operation (Short idle)	11.6 W	11.9 W	11.6 W	
Normal Operation (Long idle)	10.4 W	11 W 11 W		
Sleep	0.9 W	0.9 W	0.9 W	
Off	0.7 W	0.7 W	0.6 W	
	family. HP computers marked with the Environmental Protection Agency (EP not offer ENERGY STAR® compliant co configured PC featuring a hard disk dr system.	for an ENERGY STAR® compliant produce ENERGY STAR® Logo are compliant wit A) ENERGY STAR® specifications for comnfigurations, then energy efficiency dative, a high efficiency power supply, and	h the applicable U.S. puters. If a model family does a listed is for a typically a Microsoft Windows® operating	
Heat Dissipation*	115VAC, 60Hz	230VAC, 50Hz	100VAC, 50Hz	
Normal Operation (Short idle)	39.672 BTU/hr	40.698 BTU/hr	39.672 BTU/hr	
Normal Operation (Long idle)	35.568 BTU/hr	37.62 BTU/hr	37.62 BTU/hr	
Sleep	3.078 BTU/hr	3.078 BTU/hr	3.078 BTU/hr	
Off	2.394 BTU/hr	2.394 BTU/hr 2.394 BTU/hr		
	NOTE: Heat dissipation is calculated bone hour.	ased on the measured watts, assuming	the service level is attained for	
Declared Noise Emissions (in accordance with ISO 7779 and ISO 9296)	Sound Power (L _{WAd} , bels)		Sound Pressure (L _{pAm} , decibels)	
Typically Configured – Idle	3.0 20.8		20.8	
Fixed Disk–Random writes	3.3 21.2			
	1 6116			



Features

Longevity and Upgrading	This product can be upgraded, possibly extending its useful life by several years. Upgradeable features and/or components contained in the product may include: Spare parts are available throughout the warranty period and or for up to "5" years after the end of production. • This product is in compliance with the Restrictions of Hazardous Substances (RoHS) directive - 2011/65/EC. • This HP product is designed to comply with the Waste Electrical and Electronic Equipment (WEEE) Directive – 2002/96/EC. • This product is in compliance with California Proposition 65 (State of California; Safe Drinking Water and Toxic Enforcement Act of 1986). • This product is in compliance with the IEEE 1680 (EPEAT) standard at the Gold level, see http://www.epeat.net • Plastics parts weighing over 25 grams used in the product are marked per ISO11469 and ISO1043. • This product is 92.9% recycle-able when properly disposed of at end of life		
Additional Information			
Packaging Materials	External:	PAPER/Corrugated	1158 g
		PAPER/Molded Pulp	590 g
	Internal:	PLASTIC/Polyethylene low density - LDPE	26 g
		packaging material contains at least 0.0% recycled conten	
		ated paper packaging materials contains at least 35.0% rec	
RoHS Compliance	HP Inc. complies fully with materials regulations. We were among the first companies to extend the restrictions in the European Union (EU) Restriction of Hazardous Substances (RoHS) Directive to our products worldwide through the HP GSE. HP has contributed to the development of related legislation in Europe, as well as China, India, and Vietnam. We believe the RoHS directive and similar laws play an important role in promoting industry-wide elimination of substances of concern. We have supported the inclusion of additional substances—including PVC, BFRs, and certain phthalates—in future RoHS legislation that pertains to electrical and electronics products. We met our voluntary objective to achieve worldwide compliance with the new EU RoHS requirements for virtually all relevant products by July 2013, and we will continue to extend the scope of the commitment to include further restricted substances as regulations continue to evolve. To obtain a copy of the HP RoHS Compliance Statement, see: HP RoHS position statement.		
Material Usage	This product does not contain any of the following substances in excess of regulatory limits (refer to the HP General Specification for the Environment at http://www.hp.com/hpinfo/globalcitizenship/environment/supplychain/gen_specification s.html):		
	• Certair • Cadmi • Chlorir • Chlorir • Bis(2-I • Benzyl • Dibuty	n Azo Colorants n Brominated Flame Retardants – may not be used as flam	e retardants in plastics



Features

	Halogenated Diphenyl Methanes
	Lead carbonates and sulfates
	Lead and Lead compounds
	Mercuric Oxide Batteries
	• Nickel – finishes must not be used on the external surface designed to be frequently handled
	or carried by the user.
	Ozone Depleting Substances
	Polybrominated Biphenyls (PBBs) Polybrominated Biphenyls (PBBs)
	Polybrominated Biphenyl Ethers (PBBEs) Polybrominated Biphenyl Ovider (PBBO)
	Polybrominated Biphenyl Oxides (PBBOs) Polyblorianted Biphenyl (PCD)
	Polychlorinated Biphenyl (PCB) Polychlorinated Tombonyls (PCT)
	Polychlorinated Terphenyls (PCT) Polychlorinated (PVC)
	 Polyvinyl Chloride (PVC) – except for wires and cables, and certain retail packaging has been voluntarily removed from most applications.
	voluntarily removed from most applications. • Radioactive Substances
	Tributyl Tin (TBT), Triphenyl Tin (TPT), Tributyl Tin Oxide (TBTO)
	- Tributyt Till (TBT), Triphenyt Till (TPT), Tributyt Till Oxide (TBTO)
Packaging Usage	HP follows these guidelines to decrease the environmental impact of product packaging:
_	Eliminate the use of heavy metals such as lead, chromium, mercury and cadmium in
	packaging materials.
	 Eliminate the use of ozone-depleting substances (ODS) in packaging materials.
	Design packaging materials for ease of disassembly.
	 Maximize the use of post-consumer recycled content materials in packaging materials.
	 Use readily recyclable packaging materials such as paper and corrugated materials.
	 Reduce size and weight of packages to improve transportation fuel efficiency.
	 Plastic packaging materials are marked according to ISO 11469 and DIN 6120 standards.
End-of-life Management	HP Inc. offers end-of-life HP product return and recycling programs in many geographic areas. To
and Recycling	recycle your product, please go to: http://www.hp.com/go/reuse-recycle or contact your nearest
	HP sales office. Products returned to HP will be recycled, recovered or disposed of in a responsible
	manner.
	The FILLWETT 1: - 1' - (2002)05/55) '
	The EU WEEE directive (2002/95/EC) requires manufacturers to provide treatment information for
	each product type for use by treatment facilities. This information (product disassembly
	instructions) is posted on the Hewlett Packard web site at: http://www.hp.com/go/recyclers. These instructions may be used by recyclers and other WEEE treatment facilities as well as HP OEM
	customers who integrate and re-sell HP equipment.
	Global Citizenship Report
	http://www.hp.com/hpinfo/globalcitizenship/gcreport/index.html
	Eco-label certifications
	http://www8.hp.com/us/en/hp-information/environment/ecolabels.html
	ISO 14001 certificates:
	http://h20195.www2.hp.com/V2/GetDocument.aspx?docname=c04755842
	and
	http://www.hp.com/hpinfo/globalcitizenship/environment/pdf/cert.pdf
footnotes	Percentage of ocean-bound plastic contained in each component varies by product.
	2. Recycled plastic content percentage is based on the definition set in the IEEE 1680.1-2018 standard.
Į.	3. 100% outer box packaging and corrugated cushions made from sustainably sourced certified and recycled
	CI COLOR DE LA
	fibers.
	4. Fiber cushions made from 100% recycled wood fiber and organic materials. 5. Plastic cushions are made from >90% recycled plastic.



Features

HP Elite Tower 800 G9 Desktop PC

Eco-Label Certifications & declarations	This product has received or is in the process of being certified to the following approvals and may be labeled with one or more of these marks: • IT ECO declaration • US ENERGY STAR® • US Federal Energy Management Program (FEMP) • EPEAT® Gold registered in the United States. See http://www.epeat.net for registration status in your country. • TCO Certified • China Energy Conservation Program (CECP) • China State Environmental Protection Administration (SEPA) • Taiwan Green Mark • Korea Eco-label • Japan PC Green label • Commission Regulation (EC) No 617/2013 (ErP Lot 3)			
Sustainable Impact Specifications	 Ocean-bound plastic in System and CPU Fan, Speaker¹ 60% post-consumer recycled plastic² Outside Box and corrugated cushions are 100% sustainably sourced and recyclable³ Molded Paper Pulp Cushion inside box is 100% sustainably sourced and recyclable⁴ Bulk packaging available⁵ 			
System Configuration	The configuration used for the End Desktop model is based on a Typic	ergy Consumption and Declared Nois cally Configured Desktop.	se Emissions data for the	
Energy Consumption (in accordance with US ENERGY STAR® test method)	115VAC, 60Hz	230VAC, 50Hz	100VAC, 60Hz	
Normal Operation (Short idle)	12.3 W	12.6 W	12.5 W	
Normal Operation (Long idle)	11.4 W	11.1 W	11.4 W	
Sleep	1 W	1 W	0.9 W	
Off	0.6 W	0.7 W	0.6 W	
	NOTE: Energy efficiency data listed is for an ENERGY STAR® compliant product if offered within the model family. HP computers marked with the ENERGY STAR® Logo are compliant with the applicable U.S. Environmental Protection Agency (EPA) ENERGY STAR® specifications for computers. If a model family does not offer ENERGY STAR® compliant configurations, then energy efficiency data listed is for a typically configured PC featuring a hard disk drive, a high efficiency power supply, and a Microsoft Windows® operating system.			
Heat Dissipation*	115VAC, 60Hz	230VAC, 50Hz	100VAC, 60Hz	
Normal Operation (Short idle)	42.1 BTU/hr	43.1 BTU/hr	42.8 BTU/hr	
Normal Operation (Long idle)	39 BTU/hr	38 BTU/hr	39 BTU/hr	
Sleep	3.4 BTU/hr	11.6 BTU/hr	3.1 BTU/hr	
Off	2.1 BTU/hr	2.4 BTU/hr	2.1 BTU/hr	
	NOTE: Heat dissipation is calculated based on the measured watts, assuming the service level is attained for one hour.			
Declared Noise Emissions (in accordance with ISO 7779 and ISO 9296)	Sound Power Sound Pressure (L _{pAm} , decibels)		L _{pAm} , decibels)	
Typically Configured – Idle	3.1 19			
Fixed Disk–Random writes	3.3 21			



Features

Longevity and Upgrading	This product can be upgraded, possibly extending its useful life by several years. Upgradeable features and/or components contained in the product may include: Spare parts are available throughout the warranty period and or for up to "5" years after the end of production.		
Additional Information	 This product is in compliance with the Restrictions of Hazardous Substances (RoHS) directive 2011/65/EC. This HP product is designed to comply with the Waste Electrical and Electronic Equipment (WEEE) Directive – 2002/96/EC. 		
		oduct is in compliance with California Proposition 65 (Stati er and Toxic Enforcement Act of 1986).	e of California; Safe Drinking
	-	oduct is in compliance with the IEEE 1680 (EPEAT) standar	d at the Gold level, see
	• Plastic ISO	o://www.epeat.net s parts weighing over 25 grams used in the product are ma 1043.	
	• This pr	oduct is 93.4% recycle-able when properly disposed of at	end of life
Packaging Materials	External:	PAPER/Corrugated	1106 g
		PAPER/Molded Pulp	666 g
	Internal:	PLASTIC/Polyethylene low density - LDPE	40 g
		packaging material contains at least 0.0% recycled conten Ited paper packaging materials contains at least 35.0% rec	
RoHS Compliance	HP Inc. complies fully with materials regulations. We were among the first companies to extend the restrictions in the European Union (EU) Restriction of Hazardous Substances (RoHS) Directive to our products worldwide through the HP GSE. HP has contributed to the development of related legislation in Europe, as well as China, India, and Vietnam. We believe the RoHS directive and similar laws play an important role in promoting industry-wide elimination of substances of concern. We have supported the inclusion of additional substances—including PVC, BFRs, and certain phthalates—in future RoHS legislation that pertains to electrical and electronics products. We met our voluntary objective to achieve worldwide compliance with the new EU RoHS requirements for virtually all relevant products by July 2013, and we will continue to extend the scope of the commitment to include further restricted substances as regulations continue to evolve.		
	To obtain a copy of the HP RoHS Compliance Statement, see: HP RoHS position statement.		position statement.
Material Usage	This product does not contain any of the following substances in excess of regulatory limits (refer to the HP General Specification for the Environment at http://www.hp.com/hpinfo/globalcitizenship/environment/supplychain/gen_specifications.html):		
	• Asbest • Certair • Certair • Cadmit • Chlorin • Chlorin • Bis(2-E • Benzyl • Dibutyl • Diisobt • Formal • Haloge	os Azo Colorants Brominated Flame Retardants – may not be used as flame Im Iated Hydrocarbons Iated Paraffins Ethylhexyl) phthalate (DEHP) butyl phthalate (BBP) I phthalate (DBP)	



 Mercuric Oxide Batteries Nickel – finishes must not be used on the external surface designed to be frequently handled or carried by the user. Ozone Depleting Substances Polybrominated Biphenyls (PBBs)
or carried by the user. • Ozone Depleting Substances • Polybrominated Biphenyls (PBBs)
Ozone Depleting SubstancesPolybrominated Biphenyls (PBBs)
Polybrominated Biphenyls (PBBs)
Polybrominated Biphenyl Ethers (PBBEs)
Polybrominated Biphenyl Oxides (PBBOs)
Polychlorinated Biphenyl (PCB)
Polychlorinated Terphenyls (PCT)
• Polyvinyl Chloride (PVC) — except for wires and cables, and certain retail packaging has been
voluntarily removed from most applications.
• Radioactive Substances
• Tributyl Tin (TBT), Triphenyl Tin (TPT), Tributyl Tin Oxide (TBTO)
follows these guidelines to decrease the environmental impact of product packaging:
• Eliminate the use of heavy metals such as lead, chromium, mercury and cadmium in packaging materials.
• Eliminate the use of ozone-depleting substances (ODS) in packaging materials.
Design packaging materials for ease of disassembly.
Maximize the use of post-consumer recycled content materials in packaging materials.
Use readily recyclable packaging materials such as paper and corrugated materials. Particle of the first such as paper and corrugated materials.
Reduce size and weight of packages to improve transportation fuel efficiency. Placetic packaging materials are marked according to ISO 11160 and PIN C130 attendants.
 Plastic packaging materials are marked according to ISO 11469 and DIN 6120 standards. Inc. offers end-of-life HP product return and recycling programs in many geographic areas. To
cycle your product, please go to: http://www.hp.com/go/reuse-recycle or contact your nearest
sales office. Products returned to HP will be recycled, recovered or disposed of in a responsible
inner.
e EU WEEE directive (2002/95/EC) requires manufacturers to provide treatment information for
ch product type for use by treatment facilities. This information (product disassembly
tructions) is posted on the Hewlett Packard web site at: http://www.hp.com/go/recyclers. These
tructions may be used by recyclers and other WEEE treatment facilities as well as HP OEM
stomers who integrate and re-sell HP equipment.
obal Citizenship Report
p://www.hp.com/hpinfo/globalcitizenship/gcreport/index.html p-label certifications
p://www8.hp.com/us/en/hp-information/environment/ecolabels.html
) 14001 certificates:
p://h20195.www2.hp.com/V2/GetDocument.aspx?docname=c04755842
d
p://www.hp.com/hpinfo/globalcitizenship/environment/pdf/cert.pdf
Percentage of ocean-bound plastic contained in each component varies by product.
Recycled plastic content percentage is based on the definition set in the IEEE 1680.1-2018 standard.
100% outer box packaging and corrugated cushions made from sustainably sourced certified and recycled
ibers.
iber cushions made from 100% recycled wood fiber and organic materials.
Plastic cushions are made from >90% recycled plastic.



Features

HP Elite Tower 880 G9 Desktop PC

HP Elite Tower 880 G9 Des	sktop PC			
Eco-Label Certifications &		he process of being certified to the	following approvals and may	
declarations	be labeled with one or more of the	ese marks:		
	• IT ECO declaration			
	• US ENERGY STAR®	(====)		
	US Federal Energy Managen The ATT Could be a single and in the single and			
	_	e United States. See http://www.e	peat.net for registration status	
	in your country. • TCO Certified			
	China Energy Conservation I	Program (CECD)		
		Protection Administration (SEPA)		
	Taiwan Green Mark	Total Indiana (SEL 7)		
	Korea Eco-label			
	 Japan PC Green label 			
	Commission Regulation (EC)	No 617/2013 (ErP Lot 3)		
Sustainable Impact	Ocean-bound plastic in Syst	em and CPITEan Speaker ¹		
Specifications	• 60% post-consumer recycle			
		cushions are 100% sustainably so	urced and recyclable ³	
		inside box is 100% sustainably sou		
	 Bulk packaging available⁵ 	-	•	
System Configuration	The configuration used for the En	ergy Consumption and Declared No	oise Emissions data for the	
	Desktop model is based on a Typi	cally Configured Desktop.		
Energy Consumption				
(in accordance with US	115VAC, 60Hz	115VAC, 60Hz 230VAC, 50Hz		
ENERGY STAR® test	1134AC, 00112	230VAC, 30112	100VAC, 60Hz	
method)				
Normal Operation	12.3 W	12.6 W	12.5 W	
(Short idle)				
Normal Operation (Long idle)	11.4 W	11.1 W	11.4 W	
Sleep	1 W	1 W	0.9 W	
Off	0.6 W	0.7 W	0.6 W	
	family. HP computers marked with th Environmental Protection Agency (EP not offer ENERGY STAR® compliant co	for an ENERGY STAR® compliant produce ENERGY STAR® Logo are compliant was ENERGY STAR® specifications for configurations, then energy efficiency daive, a high efficiency power supply, an	ith the applicable U.S. mputers. If a model family does ata listed is for a typically	
Heat Dissipation*	115VAC, 60Hz	230VAC, 50Hz	100VAC, 60Hz	
Normal Operation (Short idle)	42.1 BTU/hr	43.1 BTU/hr	42.8 BTU/hr	
Normal Operation (Long idle)	39 BTU/hr	38 BTU/hr	39 BTU/hr	
Sleep	3.4 BTU/hr	11.6 BTU/hr	3.1 BTU/hr	
Off	2.1 BTU/hr	2.4 BTU/hr	2.1 BTU/hr	
	NOTE: Heat dissipation is calculated bone hour.	ased on the measured watts, assumin	g the service level is attained for	
Declared Noise Emissions	Sound Power		Sound Pressure	
(in accordance with				
ISO 7779 and ISO 9296)	(L _{pAm} , decibels)			
Typically Configured – Idle	3.1		19	
Fixed Disk–Random writes	3.3		21	



Longevity and Upgrading	This product can be upgraded, possibly extending its useful life by several years. Upgradeable features and/or components contained in the product may include:		
	Spare parts a production.	are available throughout the warranty period and or for up	to "5" years after the end of
Additional Information	 This product is in compliance with the Restrictions of Hazardous Substances (RoHS) directive 2011/65/EC. This HP product is designed to comply with the Waste Electrical and Electronic Equipment (WEEE) Directive – 2002/96/EC. This product is in compliance with California Proposition 65 (State of California; Safe Drinking Water and Toxic Enforcement Act of 1986). This product is in compliance with the IEEE 1680 (EPEAT) standard at the Gold level, see 		
	http • Plastic ISO	o://www.epeat.net s parts weighing over 25 grams used in the product are mail 1043. roduct is 93.4% recycle-able when properly disposed of at	arked per ISO11469 and
Packaging Materials	External:	PAPER/Corrugated	1106 g
		PAPER/Molded Pulp	666 g
	Internal:	PLASTIC/Polyethylene low density - LDPE	40 g
		packaging material contains at least 0.0% recycled conten	
		ited paper packaging materials contains at least 35.0% re	
RoHS Compliance	HP Inc. complies fully with materials regulations. We were among the first companies to extend the restrictions in the European Union (EU) Restriction of Hazardous Substances (RoHS) Directive to our products worldwide through the HP GSE. HP has contributed to the development of related legislation in Europe, as well as China, India, and Vietnam. We believe the RoHS directive and similar laws play an important role in promoting industry-wide elimination of substances of concern. We have supported the inclusion of additional substances—including PVC, BFRs, and certain phthalates—in future RoHS legislation that pertains to electrical and electronics products. We met our voluntary objective to achieve worldwide compliance with the new EU RoHS requirements for virtually all relevant products by July 2013, and we will continue to extend the scope of the commitment to include further restricted substances as regulations continue to evolve.		
	To obtain a c	opy of the HP RoHS Compliance Statement, see: HP RoHS	position statement.
Material Usage	to the HP Ge	does not contain any of the following substances in excess neral Specification for the Environment at hp.com/hpinfo/globalcitizenship/environment/supplychai	
	• Certai • Cadmi • Chlori • Chlori • Bis(2- • Benzy • Dibuty • Diisob • Forma • Halog • Lead o	n Azo Colorants n Brominated Flame Retardants – may not be used as flan	ne retardants in plastics



ed on the external surface designed to be frequently handled s) s (PBBEs) s (PBBOs) T) t for wires and cables, and certain retail packaging has been applications. (TPT), Tributyl Tin Oxide (TBTO)
se the environmental impact of product packaging: Is such as lead, chromium, mercury and cadmium in
eting substances (ODS) in packaging materials.
ease of disassembly.
mer recycled content materials in packaging materials.
materials such as paper and corrugated materials. ges to improve transportation fuel efficiency. narked according to ISO 11469 and DIN 6120 standards.
eturn and recycling programs in many geographic areas. To
p://www.hp.com/go/reuse-recycle or contact your nearest IP will be recycled, recovered or disposed of in a responsible
equires manufacturers to provide treatment information for it facilities. This information (product disassembly Packard web site at: http://www.hp.com/go/recyclers. These and other WEEE treatment facilities as well as HP OEM P equipment.
renship/gcreport/index.html
nation/environment/ecolabels.html
ocument.aspx?docname=c04755842 renship/environment/pdf/cert.pdf
ained in each component varies by product. ased on the definition set in the IEEE 1680.1-2018 standard. ed cushions made from sustainably sourced certified and recycled d wood fiber and organic materials. cycled plastic.



Features

HP EliteOne 840 23.8-inch G9 All-in-One Desktop PC

Eco-Label Certifications & declarations	This product has received or is in the process of being certified to the following approvals and may be labeled with one or more of these marks: • IT ECO declaration • US ENERGY STAR® • US Federal Energy Management Program (FEMP) • EPEAT® Gold registered in the United States. See http://www.epeat.net for registration status in your country. • TCO Certified • China Energy Conservation Program (CECP) • China State Environmental Protection Administration (SEPA) • Taiwan Green Mark • Korea Eco-label • Japan PC Green label • Commission Regulation (EC) No 617/2013 (ErP Lot 3)			
Sustainable Impact Specifications	 Ocean-bound plastic in Rear cover, Speaker Box¹ 65% post-consumer recycled plastic² Outside Box and corrugated cushions are 100% sustainably sourced and recyclable³ Molded Paper Pulp Cushion inside box is 100% sustainably sourced and recyclable⁴ Bulk packaging available⁵ 			
System Configuration	The configuration used for the Energy Consumption and Declared Noise Emissions data for the All-in-One PC model is based on a typically configured PC featuring a hard disk drive, a high efficiency power supply, and a Microsoft Windows® operating system.			
Energy Consumption (in accordance with US ENERGY STAR® test method)	115VAC, 60Hz	230VAC, 50Hz	100VAC, 50Hz	
Normal Operation (Short idle)	19.88 W	19.96 W	19.69 W	
Normal Operation (Long idle)	2.94 W	3.02 W	2.78 W	
Sleep	2.93 W	3.01 W	2.77 W	
Off	0.81 W	0.82 W	0.79 W	
Hook Binds address	family. HP computers marked with the Environmental Protection Agency (EP, not offer ENERGY STAR® compliant co configured PC featuring a hard disk dr system.	for an ENERGY STAR® compliant produ e ENERGY STAR® Logo are compliant wi A) ENERGY STAR® specifications for cor infigurations, then energy efficiency da ive, a high efficiency power supply, and	th the applicable U.S. nputers. If a model family does ta listed is for a typically I a Microsoft Windows® operating	
Heat Dissipation*	115VAC, 60Hz	230VAC, 50Hz	100VAC, 50Hz	
Normal Operation (Short idle)	68 BTU/hr	68.3 BTU/hr	67.3 BTU/hr	
Normal Operation (Long idle)	10.1 BTU/hr 10.3 BTU/hr		9.5 BTU/hr	
Sleep	10 BTU/hr 10.3 BTU/hr		9.5 BTU/hr	
Off	2.8 BTU/hr 2.8 BTU/hr 2.7 BTU/hr NOTE: Heat dissipation is calculated based on the measured watts, assuming the service level is attained one hour.			
Declared Noise Emissions	Sound Power		Sound Pressure	
(in accordance with ISO 7779 and ISO 9296) Typically Configured – Idle	(L _{WAd} , bels)		(L _{pAm} , decibels) 15.4	



Fixed Disk – Random writes		2.6		15.4
Longevity and Upgrading		can be upgraded, possibly ext or components contained in		
	• 1 Mini • 1 MXM • 1 mSA • 1 2.5"	ory slots PCIe half-length slot 3.0 Type A - 35W slot		DD/SSD/SED/SSHD)
	Spare parts a production.	re available throughout the w	arranty period and or fo	r up to "5" years after the end of
Additional Information	 This product is in compliance with the Restrictions of Hazardous Substances (RoHS) directive 2011/65/EC. This HP product is designed to comply with the Waste Electrical and Electronic Equipment (WEEE) Directive – 2002/96/EC. This product is in compliance with California Proposition 65 (State of California; Safe Drinking Water and Toxic Enforcement Act of 1986). This product is in compliance with the IEEE 1680 (EPEAT) standard at the Gold level, see http://www.epeat.net 			
	ISO1	es parts weighing over 25 grai 043. roduct is 97.5% recycle-able v	•	•
Packaging Materials	External:	PAPER/Paper		1240 g
		PAPER/Molded Pulp		1489 g
	Internal:	PLASTIC/Other ackaging material contains at	least xx% recucled cont	49 g ent
		ed paper packaging materials		
RoHS Compliance	HP Inc. comp restrictions in products wo	lies fully with materials regul	ations. We were among t triction of Hazardous Su P has contributed to the	the first companies to extend the obstances (RoHS) Directive to our
	We believe the RoHS directive and similar laws play an important role in promoting industry-wide elimination of substances of concern. We have supported the inclusion of additional substances—including PVC, BFRs, and certain phthalates—in future RoHS legislation that pertains to electrical and electronics products. We met our voluntary objective to achieve worldwide compliance with the new EU RoHS requirements for virtually all relevant products by July 2013, and we will continue to extend the scope of the commitment to include further restricted substances as regulations continue to evolve.			sion of additional substances—
	To obtain a c	opy of the HP RoHS Complian	e Statement, see HP Ro	HS position statement.
Material Usage	to the HP Gei	neral Specification for the Env	ronment at	chain/gen_specifications.html):
	• Certa • Cadm	in Azo Colorants in Brominated Flame Retarda	nts – may not be used as	s flame retardants in plastics



	 Chlorinated Paraffins Bis(2-Ethylhexyl) phthalate (DEHP) Benzyl butyl phthalate (BBP) Dibutyl phthalate (DBP) Diisobutyl phthalate (DIBP) Formaldehyde Halogenated Diphenyl Methanes Lead carbonates and sulfates Lead and Lead compounds Mercuric Oxide Batteries Nickel – finishes must not be used on the external surface designed to be frequently handled or carried by the user. Ozone Depleting Substances Polybrominated Biphenyls (PBBs) Polybrominated Biphenyl Ethers (PBBEs) Polybrominated Biphenyl Oxides (PBBOs) Polychlorinated Biphenyl (PCB) Polychlorinated Terphenyls (PCT) Polyvinyl Chloride (PVC) – except for wires and cables, and certain retail packaging has been voluntarily removed from most applications. Radioactive Substances Tributyl Tin (TBT), Triphenyl Tin (TPT), Tributyl Tin Oxide (TBTO)
Packaging Usage	 HP follows these guidelines to decrease the environmental impact of product packaging: Eliminate the use of heavy metals such as lead, chromium, mercury and cadmium in packaging materials. Eliminate the use of ozone-depleting substances (ODS) in packaging materials. Design packaging materials for ease of disassembly. Maximize the use of post-consumer recycled content materials in packaging materials. Use readily recyclable packaging materials such as paper and corrugated materials. Reduce size and weight of packages to improve transportation fuel efficiency. Plastic packaging materials are marked according to ISO 11469 and DIN 6120 standards.
and Recycling	HP Inc. offers end-of-life HP product return and recycling programs in many geographic areas. To recycle your product, please go to: http://www.hp.com/go/reuse-recycle or contact your nearest HP sales office. Products returned to HP will be recycled, recovered or disposed of in a responsible manner. The EU WEEE directive (2002/95/EC) requires manufacturers to provide treatment information for each product type for use by treatment facilities. This information (product disassembly instructions) is posted on the Hewlett Packard web site at: http://www.hp.com/go/recyclers . These instructions may be used by recyclers and other WEEE treatment facilities as well as HP 0EM customers who integrate and re-sell HP equipment. Global Citizenship Report
HP, Inc. Corporate Environmental Information	Global Citizenship Report



	http://www.hp.com/hpinfo/globalcitizenship/gcreport/index.html
	Eco-label certifications
	http://www8.hp.com/us/en/hp-information/environment/ecolabels.html
	ISO 14001 certificates:
	http://h20195.www2.hp.com/V2/GetDocument.aspx?docname=c04755842
	and
	http://www.hp.com/hpinfo/globalcitizenship/environment/pdf/cert.pdf
footnotes	 Percentage of ocean-bound plastic contained in each component varies by product. Recycled plastic content percentage is based on the definition set in the IEEE 1680.1-2018 standard. 100% outer box packaging and corrugated cushions made from sustainably sourced certified and recycled fibers.
	4. Fiber cushions made from 100% recycled wood fiber and organic materials.5. Plastic cushions are made from >90% recycled plastic.



Features

HP EliteOne 870 27-inch G9 All-in-One Desktop PC

Eco-Label Certifications & declarations	This product has received or is in the process of being certified to the following approvals and may be labeled with one or more of these marks: • IT ECO declaration • US ENERGY STAR® • US Federal Energy Management Program (FEMP) • EPEAT® Gold registered in the United States. See http://www.epeat.net for registration status in your country. • TCO Certified • China Energy Conservation Program (CECP) • China State Environmental Protection Administration (SEPA) • Taiwan Green Mark • Korea Eco-label • Japan PC Green label • Commission Regulation (EC) No 617/2013 (ErP Lot 3)			
Sustainable Impact Specifications	 Ocean-bound plastic in Rear cover, Speaker Box¹ 70% post-consumer recycled plastic² External Power Supply 90% Efficiency³ Outside Box and corrugated cushions are 100% sustainably sourced and recyclable⁴ Molded Paper Pulp Cushion inside box is 100% sustainably sourced and recyclable⁵ Bulk packaging available⁶ 			
System Configuration	The configuration used for the Energy Consumption and Declared Noise Emissions data for the All-in-One PC model is based on a typically configured PC featuring a hard disk drive, a high efficiency power supply, and a Microsoft Windows® operating system.			
Energy Consumption (in accordance with US ENERGY STAR® test method)	115VAC, 60Hz	230VAC, 50Hz	100VAC, 60Hz	
Normal Operation (Short idle)	25.79 W	25.88 W	25.61 W	
Normal Operation (Long idle)	2.99 W	3.08 W	2.81 W	
Sleep	2.96 W	3.05 W	2.78 W	
Off	0.86 W	0.87 W	0.84 W	
	Note: Energy efficiency data listed is for an ENERGY STAR® compliant product if offered within the model family. HP computers marked with the ENERGY STAR® Logo are compliant with the applicable U.S. Environmental Protection Agency (EPA) ENERGY STAR® specifications for computers. If a model family does not offer ENERGY STAR® compliant configurations, then energy efficiency data listed is for a typically configured PC featuring a hard disk drive, a high efficiency power supply, and a Microsoft Windows® operating system.			
Heat Dissipation*	115VAC, 60Hz	230VAC, 50Hz	100VAC, 60Hz	
Normal Operation (Short idle)	184.2 BTU/hr	184.9 BTU/hr	182.9 BTU/hr	
Normal Operation (Long idle)	21.4 BTU/hr	22 BTU/hr	20.1 BTU/hr	
Sleep	21.1 BTU/hr	21.8 BTU/hr	19.9 BTU/hr	
Off	6.1 BTU/hr	6.2 BTU/hr 6 BTU/hr		
		ted based on the measured watts, assu		
Declared Noise Emissions (in accordance with ISO 7779 and ISO 9296)	Sound Power (L _{WAd} , bels)		Sound Pressure (L _{pAm} , decibels)	



Typically Configured – Idle		2.6		15.4
Fixed Disk – Random writes		2.6		15.4
Longevity and Upgrading		can be upgraded, possibly extendin /or components contained in the pr		
	• 1 Mini • 1 MXM • 1 mSA • 1 2.5"	ory slots PCIe half-length slot 3.0 Type A - 35W slot	.5" hard drives (H	DD/SSD/SED/SSHD)
	Spare parts a production.	re available throughout the warran	ty period and or fo	or up to "5" years after the end of
Additional Information	- 20 • This H (WE • This pi Wat • This pi http • Plastic	roduct is in compliance with the Res 11/65/EC. P product is designed to comply wit EE) Directive – 2002/96/EC. roduct is in compliance with Califorrer and Toxic Enforcement Act of 19 roduct is in compliance with the IEEI c://www.epeat.net is parts weighing over 25 grams use 1043.	h the Waste Electr ia Proposition 65 36). E 1680 (EPEAT) sta d in the product a	rical and Electronic Equipment (State of California; Safe Drinking andard at the Gold level, see re marked per ISO11469 and
Packaging Materials	External:	PAPER/Paper		244 g
rackaging materials	LAternat.	COMPOSITE/paper/carton+plasti		4450 g
	Internal:	PLASTIC/Polyethylene low densit		26 g
		packaging material contains at least	•	
		ted paper packaging materials cont		
restrict produc legislat		lies fully with materials regulations in the European Union (EU) Restriction Idwide through the HP GSE. HP has Europe, as well as China, India, and	on of Hazardous S contributed to the Vietnam.	ubstances (RoHS) Directive to our e development of related
	We believe the RoHS directive and similar laws play an important role in promoting industry-wide elimination of substances of concern. We have supported the inclusion of additional substances—including PVC, BFRs, and certain phthalates—in future RoHS legislation that pertains to electrical and electronics products.			
	We met our voluntary objective to achieve worldwide compliance with the new EU RoHS requirements for virtually all relevant products by July 2013, and we will continue to extend the scope of the commitment to include further restricted substances as regulations continue to evolve.			
	To obtain a copy of the HP RoHS Compliance Statement, see: HP RoHS position statement.			
Material Usage	to the HP Ge	does not contain any of the followineral Specification for the Environmp.com/hpinfo/globalcitizenship/er	ent at	
_	-			



reatures	
	Asbestos
	Certain Azo Colorants
	Certain Brominated Flame Retardants – may not be used as flame retardants in plastics
	• Cadmium
	Chlorinated Hydrocarbons
	Chlorinated Paraffins
	Bis(2-Ethylhexyl) phthalate (DEHP)
	Benzyl butyl phthalate (BBP)
	Dibutyl phthalate (DBP)
	Dibutyl phthalate (DBP) Diisobutyl phthalate (DIBP)
	• Formaldehyde
	<u> </u>
	Halogenated Diphenyl Methanes Load south and sulfates.
	Lead carbonates and sulfates
	Lead and Lead compounds
	Mercuric Oxide Batteries
	Nickel – finishes must not be used on the external surface designed to be frequently handled
	or carried by the user.
	Ozone Depleting Substances
	Polybrominated Biphenyls (PBBs)
	Polybrominated Biphenyl Ethers (PBBEs)
	Polybrominated Biphenyl Oxides (PBBOs)
	Polychlorinated Biphenyl (PCB)
	Polychlorinated Terphenyls (PCT)
	Polyvinyl Chloride (PVC) — except for wires and cables, and certain retail packaging has been
	voluntarily removed from most applications.
	Radioactive Substances
	Tributyl Tin (TBT), Triphenyl Tin (TPT), Tributyl Tin Oxide (TBTO)
Packaging Usage	HP follows these guidelines to decrease the environmental impact of product packaging:
	Eliminate the use of heavy metals such as lead, chromium, mercury and cadmium in
	packaging materials.
	Eliminate the use of ozone-depleting substances (ODS) in packaging materials.
	Design packaging materials for ease of disassembly.
	Maximize the use of post-consumer recycled content materials in packaging materials.
	Use readily recyclable packaging materials such as paper and corrugated materials.
	Reduce size and weight of packages to improve transportation fuel efficiency.
	Plastic packaging materials are marked according to ISO 11469 and DIN 6120 standards.
	Trastic packaging materials are marked according to 150 11 105 and 511 0120 standards.
End-of-life Management	HP Inc. offers end-of-life HP product return and recycling programs in many geographic areas. To
and Recycling	recycle your product, please go to: http://www.hp.com/go/reuse-recycle or contact your nearest
	HP sales office. Products returned to HP will be recycled, recovered or disposed of in a responsible
	manner.
	The EU WEEE directive (2002/95/EC) requires manufacturers to provide treatment information for
	each product type for use by treatment facilities. This information (product disassembly
	instructions) is posted on the Hewlett Packard web site at: http://www.hp.com/go/recyclers. These
	instructions may be used by recyclers and other WEEE treatment facilities as well as HP OEM
	customers who integrate and re-sell HP equipment.
HP, Inc. Corporate	For more information about HP's commitment to the environment:
Environmental	
Information	Global Citizenship Report
	http://www.hp.com/hpinfo/globalcitizenship/gcreport/index.html
	Eco-label certifications
	http://www8.hp.com/us/en/hp-information/environment/ecolabels.html
	ISO 14001 certificates:
	·

	http://h20195.www2.hp.com/V2/GetDocument.aspx?docname=c04755842 and http://www.hp.com/hpinfo/globalcitizenship/environment/pdf/cert.pdf
footnotes	 Percentage of ocean-bound plastic contained in each component varies by product. Recycled plastic content percentage is based on the definition set in the IEEE 1680.1-2018 standard. External power supplies, WWAN modules, power cords, cables and peripherals excluded. 100% outer box packaging and corrugated cushions made from sustainably sourced certified and recycled fibers. 100% outer box packaging and corrugated cushions made from sustainably sourced certified and recycled fibers. Fiber cushions made from 100% recycled wood fiber and organic materials. Plastic cushions are made from from >90% recycled plastic.



Features

SERVICE AND SUPPORT

On-site Warranty¹: One-year (1-1-1) limited warranty delivers one year of on-site, next business day² service for parts and labor support. Service offers terms up to 5 years by choosing an optional HP Care Pack. To choose the right level of service for your HP product, visit HP Care Pack Central: http://www.hp.com/go/cpc.³

- 1. Terms and conditions may vary by country. Certain restrictions and exclusions apply. Other warranty variations may be offered in your region.
 2. On-site service may be provided pursuant to a service contract between HP and an authorized HP third-party provider and is not available in
- certain countries. Global service response times are based on commercially reasonable best effort and may vary by country.
- 3. Service levels and response times for HP Care Packs may vary depending on your geographic location. Service starts on date of hardware purchase. Restrictions and limitations apply. For details, visit www.hp.com/go/cpc. HP services are governed by the applicable HP terms and conditions of service provided or indicated to Customer at the time of purchase. Customer may have additional statutory rights according to applicable local laws, and such rights are not in any way affected by the HP terms and conditions of service or the HP Limited Warranty provided with your HP Product.

CERTIFICATION AND COMPLIANCE

Energy Efficiency Compliance

ENERGY STAR® certified. EPEAT® registered where applicable. EPEAT® registration varies by country. See http://www.epeat.net for registration status by country. According to IEEE 1680.1-2018.



Technical specifications – Processors

PROCESSORS

12th and 13th Generation Intel® Core™ Processors

All HP EliteDesk 800 G9 Business PC models featuring this technology include processors that are part of the Intel® Stable Image Platform Program (SIPP) designed to ensure the stability promise inherent in the value proposition of the HP Elite series G9 Desktop Business PC.

Intel® Management Engine (ME) v16 – An advanced set of remote management features and functionality which provides network administrators the latest and most effective tools to remotely discover, heal, and protect networked client systems regardless of the system's health or power state. AMT 16 includes the following advanced management functions:

- Support for configuration of Intel ME 16.0 capabilities
- No reset after provisioning
- Support for Intel Enterprise Digital Fence
- The Platform Discovery Utility can now discover these additional Intel products:
 - o Public Key Infrastructure
- Profile Editor and Profile Editor Plugin Interface
- Required Permissions for Solutions Framework



Technical Specifications – Display Panel Specifications

DISPLAY PANEL SPECIFICATIONS

NOTE: All specifications represent the typical specifications provided by HP's component manufacturers; actual performance may vary either higher or lower. For All in One only Intel® HD Graphics (integrated).

23.8" diagonal IPS widescreen WLED backlit anti-glare LCD (1920 x 1080) Projected Capacitive Touch supports up to 10 touch-points

Support HW low blue light feature

 Typo
 IPS WLED Backlit LCD

 Active area (mm)
 527.04 x 296.46

 Native resolution (HxV)
 1920 x 1080

 Refresh rate
 60 Hz @ 1920 x 1080

Aspect ratio 16:9

Pixel pitch (HxV)(mm) 0.2745 x 0.2745

Contrast ratio 1000:1
Brightness 300nits*
Viewing angle (HxV) 178° x 178°

Backlight lamp life (to half brightness) 30,000 hours minimum

Color support Up to 16.7 million colors with 8 Bit (6 Bit + FRC)

Color gamutsRGB 99%Anti-glareYesResponse time14ms

Default color temperature Warm (6500K)

NOTE*: Actual brightness will be lower with touchscreen

23.8" diagonal IPS widescreen WLED backlit anti-glare LCD (1920 x 1080) non-touch

Support HW low blue light feature

 Type
 IPS WLED Backlit LCD

 Active area (mm)
 527.04 x 296.46

 Native resolution (HxV)
 1920 x 1080

 Refresh rate
 60 Hz @ 1920 x 1080

Aspect ratio 16:9

Pixel pitch (HxV)(mm) 0.2745 x 0.2745

Contrast ratio 1000:1
Brightness 250nits*
Viewing angle (HxV) 178° x 178°

Backlight lamp life (to half brightness) 30,000 hours minimum

Color support Up to 16.7 million colors with 8 Bit (6 Bit + FRC)

Color gamutNTSC 72%Anti-glareYesResponse time14ms

Default color temperature Warm (6500K)



Technical Specifications – Display Panel Specifications

27.0" diagonal IPS widescreen WLED backlit anti-glare LCD (1920 x 1080) non-touch

Support HW low blue light feature

 Type
 IPS WLED Backlit LCD

 Active area (mm)
 597.888 x 336.312

 Native resolution (HxV)
 1920 x 1080

 Refresh rate
 60 Hz @ 1920 x 1080

Aspect ratio 16:9

Pixel pitch (HxV)(mm) 0.3114 x 0.3114

Contrast ratio1000:1Brightness250nits*Viewing angle (HxV)178° x 178°

Backlight lamp life (to half brightness) 30,000 hours minimum

Color support Up to 16.7 million colors with 8 Bit(6 Bit + FRC)

Color gamutNTSC 72%Anti-glareYesResponse time14ms

Default color temperature Warm (6500K)

NOTE*: Actual brightness will be lower with touchscreen

27.0" diagonal IPS widescreen WLED backlit anti-glare LCD (2560 x 1440) non-touch

Support HW low blue light feature

 Type
 IPS WLED Backlit LCD

 Active area (mm)
 596.736 x 335.664

 Native resolution (HxV)
 2560 x 1440

Refresh rate 60 Hz @ 2560 x 1440

Aspect ratio 16:9

Pixel pitch (HxV)(mm) 0.2331 x 0.2331

Contrast ratio 1000:1
Brightness* 250nits*
Viewing angle (HxV) 178° x 178°

Backlight lamp life (to half brightness) 30,000 hours minimum

Color support Up to 16.7 million colors with 8 bit (True)

Color gamutNTSC 72%Anti-glareYesResponse time14ms

Default color temperature Warm (6500K)

NOTE*: Actual brightness will be lower with touchscreen.

For 27" touch optional models, a glass touch cover panel is used over the anti-glare panel which sits beneath. The top cover-glass is not anti-glare.



Technical Specifications – Display Panel Specifications

27.0" diagonal IPS widescreen WLED backlit LCD (2560 x 1440) Touch

Projected Capacitive Touch supports up to 10 touch-points

Support HW low blue light feature

 Type
 IPS WLED Backlit LCD

 Active area (mm)
 596.736 x 335.664

 Native resolution (HxV)
 2560 x 1440

Refresh rate 60 Hz @ 2560 x 1440

Aspect ratio 16:9

Pixel pitch (HxV)(mm) 0.2331 x 0.2331

Contrast ratio 1000:1
Brightness* 250nits*
Viewing angle (HxV) 178° x 178°

Backlight lamp life (to half brightness) 30,000 hours minimum

Color support Up to 16.7 million colors with 8 bit (True)

Color gamutNTSC 72%Anti-glareNoResponse time14ms

Default color temperature Warm (6500K)

NOTE*: Actual brightness will be lower with touchscreen.

For 27" touch optional models, a glass touch cover panel is used over the anti-glare panel which sits beneath. The top cover-glass is not anti-glare.



Technical Specifications — Stand Specifications

Height - Vertical/Landscape Adjustment	130mm (±2 mm)
Portrait Adjustment	No portrait
Tilt Angle	-5° to +18° (±2°) in landscape and portrait
Rotation (Swivel)	90° (±1°) (45 left, 45 right)
Pivot	No pivot
Height - Vertical Adjustment	No height
Tilt Angle	+36.5° to +58° (+/-1.5°)
Rotation (swivel)	No swivel
	Portrait Adjustment Tilt Angle Rotation (Swivel) Pivot Height - Vertical Adjustment Tilt Angle



Technical Specifications – Graphics

GRAPHICS

HP Elite Mini 800 G9 Desktop PC

Intel® HD Graphics (integrated)

VGA Controller Integrated

DisplayPort™ Multimode capable; supports HDCP, Display Port Audio (2 streams), HBR2 link rates and

Multi-Stream Technology for a maximum of 2 displays connected to any output controlled

by Intel® Graphics

HDMI (on board / optional) Supports HDMI 2.1 features

Supports HDCP 2.3

Supports audio over HDMI

VGA (optional) VGA output

USB-C® DP Alt Mode (optional) DisplayPort™ over the optional USB-C® module

Memory The actual amount of maximum graphics memory can be >4GB. System memory is allocated

for graphics as needed using Intel's Dynamic Video Memory Technology (DVMT), to provide

an optimal balance between graphics and system memory use.

Maximum Color Depth up to 16 bits/color

Graphics/Video API Support HEVC 10b Enc/12b Dec HW

VP9 12b Dec HW

HDR Rec. 2020 DX12

 Max resolution (DP)
 4096 x 2304 @60Hz

 Max resolution (HDMI)
 4096 x 2160@_60Hz

 Max resolution (option VGA)
 2048 x 1536@ 60Hz

 Max resolution (option DP)
 5120 x 2160@ 60Hz

 Max resolution (option HDMI)
 3840 x 2160@ 60Hz

 Max resolution (option Type C)
 5120 x 3200@60Hz

NVIDIA® GeForce 3050Ti Graphics Card

Engine Clock Base: 1222.5MHZ Boost: 1485MHZ

Memory Clock5501 MHzMemory Size (width)4GB (128-bit)Memory TypeGDDR6

Max. Resolution (DP) 5120x3200@60Hz

Max. Resolution (HDMI) 4096x2160x24 bpp@60Hz

HDCP Compliance Yes **Total power consumption (W)** 60W



Technical Specifications – Graphics

HP Elite SFF 800 G9 Desktop PC

Intel® HD Graphics (integrated)

VGA Controller Integrated

DisplayPort™ Multimode capable; supports HDCP, Display Port Audio), Onboard support HBR2 link

rates/option DP support to HBR3 and Multi-Stream Technology for a maximum of 3-

displays connected to any output controlled by Intel® Graphics

HDMI (onboard / optional) Supports HDMI 2.1 features (onboard HDMI support HDMI1.4; Option HDMI support HDMI

2.1)

Supports HDCP 2.3 (Support HDCP 1.4/2.3)

Supports audio over HDMI

VGA (optional)

VGA output

USB-C® DP Alt Mode (optional) DisplayPort™ over the optional USB-C® module (Support DP1.4 HBR2)

The actual amount of maximum graphics memory can be >4GB. System memory is Memory

allocated for graphics as needed using Intel's Dynamic Video Memory Technology (DVMT),

to provide an optimal balance between graphics and system memory use.

Maximum Color Depth up to 16 bits/color

Graphics/Video API Support HEVC 10b Enc/12b Dec HW

VP9 12b Dec HW à AV1 decode support 8/10b, 4:2:0

Rec. 2020 DX12

2048 x 1536@60Hz Max. Resolution (VGA Option) Max. Resolution (Onboard HDMI) 1920 x 1080@60Hz Max. Resolution (Option HDMI) 3840 x 2160@60Hz

Max. Resolution (On board DP) HBR2: 4096 x 2304@60hz 24 bpp Max. Resolution (Option DP) HBR3: 5120 x3200 @60hz 24 bpp Max. Resolution (Option Type C) DP HBR2: 4096 x2304 @60hz 24bpp

NVIDIA® T400 2GB Graphics Card

Engine Clock 2100 MHz **Memory Clock** 5001 MHz Memory Size (width) 2GB (64-bit) **Memory Type** 256M x 16 GDDR6 7680x4320@120Hz Max. Resolution (DP)

Multi Display Support 4 displays **HDCP Compliance** Yes Rear I/O connectors (bracket) mDPx3

Cooling (active/passive) Active fan-sink (Active cooling with dynamic speed)

Total power consumption (W) 30W

PCB form-factor with bracket LP PCB with LP bracket



Technical Specifications – Graphics

NVIDIA® T400 4GB Graphics Card

Engine Clock2100 MHzMemory Clock5001 MHzMemory Size (width)4GB (64-bit)

 Memory Type
 512M x 16 GDDR6

 Max. Resolution (DP)
 7680x4320@120Hz

Multi Display Support 4 displays

HDCP Compliance Yes
Rear I/O connectors (bracket) mDPx3

Cooling (active/passive) Active fan-sink (Active cooling with dynamic speed)

Total power consumption (W) 30W

PCB form-factor with bracket LP PCB with LP bracket

MD Radeon™ RX 6300 2GB GDDR6 Graphics card

Engine Clock Base: 1512 Mhz Boost: 2040 Mhz

Memory Size / Width 2GB / 32bit

Graphic Memory Type / Clock 512Mx32 GDDR6 ,1 pcs / 16Gbps

 Max. Resolution (HDMI)
 7680x4320@60Hz

 Max. Resolution (DP)
 7680x4320@120Hz

Multi Display Support 2 displays

HDCP Compliance Yes

Rear I/O connectors (bracket) HDMIx1+ DPx1 (LP)

Cooling (active/passive) Active
Total power consumption (W) 32W

Form-factor X:160.2mm/Y:68.9mm/Z: 22.6mm PCB with single slot



Technical Specifications – Graphics

HP Elite Tower 800 G9 Desktop PC

Intel® UHD Graphics (integrated)

VGA Controller Integrated

DisplayPort™ Multimode capable; supports HDCP, Display Port Audio, Onboard support HBR2 link

rates/option DP support to HBR3 and Multi-Stream Technology for a maximum of 3_displays

connected to any output controlled by Intel® Graphics

HDMI (onboard / optional) Supports HDMI 2.1 features (onboard HDMI support HDMI.4; Option HDMI support HDMI

2.1)

Supports HDCP 2.3 (Support HDCP 1.4/2.3)

Supports audio over HDMI

VGA (optional) VGA output

USB-C® DP Alt Mode (optional) DisplayPort™ over the optional USB-C® module (Support DP1.4 HBR2)

Memory The actual amount of maximum graphics memory can be >4GB. System memory is

allocated for graphics as needed using Intel's Dynamic Video Memory Technology (DVMT),

to provide an optimal balance between graphics and system memory use.

Maximum Color Depth up to 16 bits/color

Graphics/Video API Support HEVC 10b Enc/12b Dec HW

VP9 12b Dec HW à AV1 decode support 8/10b, 4:2:0

HDR Rec. 2020 DX12

 Max. Resolution (VGA Option)
 2048 x 1536@60Hz

 Max. Resolution (Onboard HDMI)
 1920 x 1080@60Hz

 Max. Resolution (Option HDMI)
 3840 x 2160@60Hz

 Max. Resolution (Option HDMI)
 3840 x 2160@60Hz

Max. Resolution (On board DP)
Max. Resolution (Option DP)
HBR2: 4096 x 2304@60hz 24 bpp
HBR3: 5120 x3200 @60hz 24 bpp
DP HBR2: 4096 x2304 @60hz 24bpp

NVIDIA® GeForce® RTX 3070 LHR Graphics Card

 Engine Clock
 1730 MHz

 Memory Clock
 8000 MHz

 Memory Size(width)
 8 GB (256-bit)

 Memory Type
 256M x 32 GDDR6

 Max. Resolution (HDMI)
 7680x4320@60Hz

 Max. Resolution (DP)
 7680x4320@60Hz

Multi Display Support 4 displays

HDCP Compliance Yes

Rear I/O connectors (bracket) HDMIx1+ DPx3

Cooling (active/passive) Active fan-sink (Active cooling with dynamic speed)

Total power consumption (W) <220W

PCB form-factor with bracket ATX (Full height) PCB with ATX dual slot bracket

NOTE: 12 pins connector requires for RTX3070 with 550W PSU



Technical Specifications – Graphics

NVIDIA® GeForce® RTX 3060 LHR Graphics Card

Engine Clock Base: 1320 Mhz Boost: 1777 Mhz

Frame Buffer Size / Width 12GB / 192bit

Graphic Memory Type / Clock 512Mx16 GDDR6 @ 6 pcs / 16Gbps

 Max. Resolution (HDMI)
 7680x4320@60Hz

 Max. Resolution (DP)
 7680x4320@60Hz

Multi Display Support 4 displays

HDCP Compliance Yes

Rear I/O connectors (bracket) HDMIx1+ DPx3

Cooling (active/passive) Active fansink with 4 pin fan control

Total power consumption (W) 170W

PCB form-factor with bracket ATX (X:188mm/Y:111.15mm/Z: 34.80mm) PCB with ATX dual slot bracket

NOTE: 8 pins connector requires for RTX3060 with 400W PSU

NVIDIA® GeForce® RTX 3050 8GB GDDR6 Graphics Card

Engine Clock Base: 1515 Mhz Boost: 1755 Mhz

Frame Buffer Size / Width 8GB/128bit

Graphic Memory Type / Clock 512Mx32 GDDR6 @ 4 pcs/14Gbps

 Max. Resolution (HDMI)
 7680x4320@60Hz

 Max. Resolution (DP)
 7680x4320@60Hz

Multi Display Support 4 displays
HDCP Compliance Yes

Rear I/O connectors (bracket) HDMIx1+ DPx3

Cooling (active/passive) Active fansink with 4 pin fan control

Total power consumption (W) 120W

Form-factor ATX (X:144.7mm/Y:111.15mm/Z: 36.70mm) PCB with ATX dual slot bracket

NOTE: 8 pins connector requires for RTX3050 with 400W PSU

NVIDIA® T400 2GB Graphics Card

Engine Clock2100 MHzMemory Clock5001 MHzMemory Size (width)2GB (64-bit)Memory Type256M x 16 GDDR6

Memory Type256M x 16 GDDR6Max. Resolution (DP)7680x4320@120Hz

Multi Display Support4 displaysHDCP ComplianceYesRear I/O connectors (bracket)mDPx3

Cooling (active/passive) Active fan-sink (Active cooling with dynamic speed)

Total power consumption (W) 30W



Technical Specifications – Graphics

NVIDIA® T400 4GB Graphics Card

 Engine Clock
 2100 MHz

 Memory Clock
 5001 MHz

 Memory Size (width)
 4GB (64-bit)

 Memory Type
 512M x 16 GDDR6

 Max. Resolution (DP)
 7680x4320@120Hz

Multi Display Support 4 displays

HDCP Compliance Yes **Rear I/O connectors (bracket)** mDPx3

Cooling (active/passive) Active fan-sink (Active cooling with dynamic speed)

Total power consumption (W) 30W

PCB form-factor with bracket LP PCB with LP bracket

Intel® Arc™ A380 6GB GDDR6 Graphics card4

Engine Clock 2150Mhz
Frame Buffer Size / Width 6GB/96bit

Graphic Memory Type / ClockGDDR6 ,3 pcs/15.5GbpsMax. Resolution (HDMI)4096 x2160@60HzMax. Resolution (DP)7680x4320@60Hz

Multi Display Support 4 displays

HDCP Compliance Yes

Rear I/O connectors (bracket) DP x3 + HDMI x1

Cooling (active/passive) Active **Total power consumption (W)** 75W

AMD Radeon™ RX 6300 2GB GDDR6 Graphics card

Engine Clock Base: 1512 Mhz Boost: 2040 Mhz

Memory Size/Width 2GB/32bit

Graphic Memory Type/Clock 512Mx32 GDDR6 ,1 pcs/16Gbps

 Max. Resolution (HDMI)
 7680x4320@60Hz

 Max. Resolution (DP)
 7680x4320@120Hz

Multi Display Support 2 displays

HDCP Compliance Yes

Rear I/O connectors (bracket) HDMIx1+ DPx1 (FH)

Cooling (active/passive) Active **Total power consumption (W)** 32W

Form-factor X:160.2mm/Y:68.9mm/Z: 22.6mm PCB with single slot



Technical Specifications – Graphics

HP EliteOne 840 23.8 inch G9 All-in-One Desktop PC

Intel® UHD Graphics (integrated)

VGA Controller Integrated

DisplayPort™ 1.4 Multimode capable; supports HDCP, Display Port Audio (2 streams), HBR3 link rates and

Multi-Stream Technology for a maximum of 3 displays (including the integrated panel and

all attached displays)

HDMI-in Support HDMI-In

Memory The actual amount of maximum graphics memory can be >4GB. System memory is

allocated for graphics as needed using Intel's Dynamic Video Memory Technology (DVMT),

to provide an optimal balance between graphics and system memory use.

Maximum Color Depthup to 10 bits/colorGraphics/Video API SupportHEVC 10b Enc/Dec HW

VP9 10b Dec HW

HDR Rec. 2020 DX12

 Max. Resolution (DP)
 5120 x 3200@60Hz

 Max. Resolution (Type C)
 5120 x 3200@60Hz

NVIDIA® GeForce 3050Ti Graphics Card

Engine Clock 735 MHz

Memory Clock 5501 MHz

Memory Size (width) 4GB (128-bit)

Memory Type GDDR6

Max. Resolution (DP) 5120x3200@60Hz

HDCP Compliance Yes **Total power consumption (W)** 35W



Technical Specifications – Graphics

HP EliteOne 870 27 inch G9 All-in-One Desktop PC

Intel® UHD Graphics (integrated)

VGA Controller Integrated

DisplayPort™ 1.4 Multimode capable; supports HDCP, Display Port Audio (2 streams), HBR3link rates and

Multi-Stream Technology for a maximum of 3 displays (including the integrated panel and

all attached displays)

HDMI-in Support HDMI-In

Memory The actual amount of maximum graphics memory can be >4GB. System memory is

allocated for graphics as needed using Intel's Dynamic Video Memory Technology (DVMT),

to provide an optimal balance between graphics and system memory use.

Maximum Color Depthup to 10 bits/colorGraphics/Video API SupportHEVC 10b Enc/Dec HW

VP9 10b Dec HW

HDR Rec. 2020 DX12

 Max. Resolution (DP)
 5120 x 3200@60Hz

 Max. Resolution (Type C)
 5120 x 3200@60Hz

NVIDIA® GeForce 3050Ti Graphics Card

Engine Clock735 MHzMemory Clock5501 MHzMemory Size (width)4GB (128-bit)Memory TypeGDDR6

riemory rype dobno

Max. Resolution (DP) 5120x3200@60Hz

HDCP Compliance Yes
Total power consumption (W) 35W



Technical Specifications – Storage

STORAGE

NOTE: Starting from November 1st, 2023, all shipments will require Windows to be installed when selecting a SSD. HDD can only be configured as additional data drives and not as the boot drive.

500GB 7200RPM 3.5in SATA HDD

Capacity500GBRotational Speed7,200 rpmInterfaceSATA 6.0 Gb/sBuffer Size32 MB

 Logical Blocks
 976,773,168

 Seek Time
 11 ms (Average)

 Height
 1 in/2.54 cm

Width Media diameter: 3.5 in/8.89 cm

Physical size: 4 in/10.2 cm

Operating Temperature 41° to 131° F (5° to 55° C)

NOTE: For storage drives, GB = 1 billion bytes. TB = 1 trillion bytes. Actual formatted capacity is less. Up to 36GB (for Windows) is reserved for system recovery software.

1TB 7200RPM 3.5in SATA HDD

Capacity 1TB

Rotational Speed 7,200 rpm **Interface** SATA 6 Gb/s **Buffer Size** 64 MB

 Logical Blocks
 1,953,525,168

 Seek Time
 11 ms (Average)

 Height
 1 in/2.54 cm

Width (nominal) Media diameter: 3.5 in/8.89 cm

Physical size: 4 in/10.2 cm

Operating Temperature 41° to 131° F (5° to 55° C)

NOTE: For storage drives, GB = 1 billion bytes. TB = 1 trillion bytes. Actual formatted capacity is less. Up to 36GB (for Windows) is reserved for system recovery software.

2TB 7200RPM 3.5in SATA HDD

Capacity 2TB

Rotational Speed 7,200 rpm **Interface** SATA 6 Gb/s **Buffer Size** 128 MB

 Logical Blocks
 3,907,050,336

 Seek Time
 11 ms (Average)

 Height
 1.028 in/26.11 mm

Width (nominal) Media diameter: 3.5 in/88.9 mm

Physical size: 4 in/102 mm

Operating Temperature 41° to 131° F (5° to 55° C)



Technical Specifications – Storage

NOTE: For storage drives, GB = 1 billion bytes. TB = 1 trillion bytes. Actual formatted capacity is less. Up to 36GB (for Windows) is reserved for system recovery software.

500GB 7200RPM 2.5in SATA HDD

Capacity 500GB **Rotational Speed** 7,200 rpm Interface SATA 6 Gb/s **Buffer Size** Up to 128 MB **Logical Blocks** 976,773,168 **Seek Time** 12 ms (Average) Height 0.283 in/7.2 mm (Max.) Width (nominal) 2.75 in/70 mm (nominal) 41° to 131° F (5° to 55° C) **Operating Temperature**

NOTE: For storage drives, GB = 1 billion bytes. TB = 1 trillion bytes. Actual formatted capacity is less. Up to 36GB (for Windows) is reserved for system recovery software.

1TB 7200RPM 2.5in SATA HDD

Capacity 1TB

Rotational Speed 7,200 rpm
Interface SATA 6 Gb/s
Buffer Size Up to 128 MB
Logical Blocks 1,953,525,168
Seek Time 12 ms (Average)

 Height
 0.283 in/7.2 mm (Max.)

 Width (nominal)
 2.75 in/70 mm (nominal)

 Operating Temperature
 41° to 131° F (5° to 55° C)

NOTE: For storage drives, GB = 1 billion bytes. TB = 1 trillion bytes. Actual formatted capacity is less. Up to 36GB (for Windows) is reserved for system recovery software.

2TB 5400RPM 2.5in SATA HDD

Capacity 2TB

Rotational Speed 5,400 rpm
Interface SATA 6 Gb/s
Buffer Size 128 MB

Logical Blocks 3,907,050,336 **Seek Time** 12 ms (Average)

Height0.374 in/9.5 mm (nominal)Width (nominal)2.75 in/70 mm (nominal)Operating Temperature41° to 131° F (5° to 55° C)

NOTE: For storage drives, GB = 1 billion bytes. TB = 1 trillion bytes. Actual formatted capacity is less. Up to 36GB (for Windows) is reserved for system recovery software.



Technical Specifications – Storage

500GB 7200RPM 2.5in Self Encrypted OPAL2 SATA HDD

Capacity 500GB

Architecture Self-Encrypting (SED) Solid State Drive with SATA interface

Interface SATA 6 Gb/s
Buffer Size 128 MB
Logical Blocks 976,773,168
Seek Time 12 ms (Average)
Height 0.283 in/7.2 mm

 Height
 0.283 in/7.2 mm (Max.)

 Width
 2.75 in/70 mm (nominal)

 Operating Temperature
 41° to 131° F (5° to 55° C)

NOTE: For storage drives, GB = 1 billion bytes. TB = 1 trillion bytes. Actual formatted capacity is less. Up to 36GB (for Windows) is reserved for system recovery software.

256GB M.2 2280 PCIe NVMe SSD

Capacity256GBInterfacePCIe NVMeMinimum Sequential Read2000 MB/s ±10%Minimum Sequential Write900 MB/s ±10%Logical Blocks500,118,192FeaturesTRIM: L1.2

NOTE: For storage drives, GB = 1 billion bytes. TB = 1 trillion bytes. Actual formatted capacity is less. Up to 36GB (for Windows) is reserved for system recovery software.

512GB M.2 2280 PCIe NVMe SSD

Capacity512GBInterfacePCIe NVMeMinimum Sequential Read2200 MB/s ±10%Minimum Sequential Write1000 MB/s ±10%Logical Blocks1,000,215,216FeaturesTRIM; L1.2

NOTE: For storage drives, GB = 1 billion bytes. TB = 1 trillion bytes. Actual formatted capacity is less. Up to 36GB (for Windows) is reserved for system recovery software.

1TB M.2 2280 PCIe NVMe SSD

Capacity 1TB

Interface PCIe NVMe

Minimum Sequential Read 2200 MB/s ±10%
Minimum Sequential Write 1600 MB/s ±10%
Logical Blocks 2,000,409,264
Features TRIM; L1.2

NOTE: For storage drives, GB = 1 billion bytes. TB = 1 trillion bytes. Actual formatted capacity is less. Up to 36GB (for Windows) is reserved for system recovery software.



Technical Specifications – Storage

256GB M.2 2280 PCIe NVMe Three Layer Cell SSD

Capacity256GBInterfacePCIE Gen4x4Minimum Sequential Read4000 MB/s ±10%Minimum Sequential Write2000 MB/s ±10%Logical Blocks500,118,192

Features TRIM; L1.2; Pyrite 2.0

NOTE: For storage drives, GB = 1 billion bytes. TB = 1 trillion bytes. Actual formatted capacity is less. Up to 36GB (for Windows) is reserved for system recovery software.

512GB M.2 2280 PCIe NVMe Three Layer Cell SSD

Capacity 512GB
Interface PCIE Gen4x4
Minimum Sequential Read 6400 MB/s ±10%
Minimum Sequential Write 3500 MB/s ±10%
Logical Blocks 1,000,215,216
Features TRIM; L1.2; Pyrite 2.0

NOTE: For storage drives, GB = 1 billion bytes. TB = 1 trillion bytes. Actual formatted capacity is less. Up to 36GB (for Windows) is reserved for system recovery software.

1TB M.2 2280 PCIe NVMe Three Layer Cell SSD

Capacity 1TB

Interface PCIE Gen4x4

Minimum Sequential Read 6400 MB/s ±10%

Minimum Sequential Write 5000 MB/s ±10%

Logical Blocks 2,000,409,264

Features TRIM; L1.2; Pyrite 2.0

NOTE: For storage drives, GB = 1 billion bytes. TB = 1 trillion bytes. Actual formatted capacity is less. Up to 36GB (for Windows) is reserved for system recovery software.

2TB M.2 2280 PCIe NVMe Three Layer Cell SSD

Capacity 2TB

 Interface
 PCIE Gen4x4

 Minimum Sequential Read
 6400 MB/s ±10%

 Minimum Sequential Write
 5000 MB/s ±10%

 Logical Blocks
 4,000,797,360

 Features
 TRIM; L1.2; Pyrite 2.0

NOTE: For storage drives, GB = 1 billion bytes. TB = 1 trillion bytes. Actual formatted capacity is less. Up to 36GB (for Windows) is reserved for system recovery software.



Technical Specifications – Storage

256GB M.2 2280 PCIe NVMe Self Encrypted OPAL2 Value SSD

256GB Capacity **Interface** PCIE NVMe **Minimum Sequential Read** 2000 MB/s ±10% **Minimum Sequential Write** 900 MB/s ±10% **Logical Blocks** 500,118,192 **Features** Pyrite 2.0; TRIM; L1.2

NOTE: For storage drives, GB = 1 billion bytes, TB = 1 trillion bytes, Actual formatted capacity is less. Up to 36GB (for Windows) is reserved for system recovery software.

256GB M.2 2280 PCIe NVMe Self Encrypted OPAL2 Three Layer Cell SSD

Capacity 256GB Interface PCIE Gen4x4 Minimum Sequential Read 4000 MB/s ±10% **Minimum Sequential Write** 2000 MB/s ±10% **Logical Blocks** 500.118.192

Features TRIM; L1.2; TCG Opal 2.0

NOTE: For storage drives, GB = 1 billion bytes. TB = 1 trillion bytes. Actual formatted capacity is less. Up to 36GB (for Windows) is reserved for system recovery software.

512GB M.2 2280 PCIe NVMe Self Encrypted OPAL2 Three Layer Cell SSD

Capacity 512GB Interface PCIE Gen4x4 Minimum Sequential Read 6400 MB/s ±10% **Minimum Sequential Write** 3500 MB/s ±10% **Logical Blocks** 1,000,215,216

Features TRIM; L1.2; TCG Opal 2.0

NOTE: For storage drives, GB = 1 billion bytes. TB = 1 trillion bytes. Actual formatted capacity is less. Up to 36GB (for Windows) is reserved for system recovery software.

OPTICAL DISC DRIVES

HP 9.5mm Slim DVD-ROM Drive

Height 9.5 mm height

Orientation Either horizontal or vertical

Interface type SATA/ATAPI

Dimensions ($W \times H \times D$) 5.04 x 0.37 x 5.0 in (128 x 9.5 x 127 mm) without bezel

Weight (max) Up to 0.31 lb (140q) without bezel

Read Speeds DVD+R/-R/+RW/

-RW/+R DL /-R DL Up to 8X DVD-ROM Up to 8X CD-ROM, CD-R Up to 24X

CD-RW Up to 24X

Access time Random: DVD-ROM: 170 ms (typical), CD-ROM: 170 ms (typical) (typical reads, including

settling)



Technical Specifications – Storage

Power Source Slimline SATA DC power receptacle

DC Power Requirement 5 VDC ± 5%-100 mV ripple p-p DC Current 5 VDC (< 1000 mA typical, 1600 mA maximum)

Environmental conditions Temperature 41° to 122° F (5° to 50° C)

(operating - non-condensing) Relative Humidity 10% to 80%

Maximum Wet Bulb Temperature 84° F (29° C)

HP 9.5mm Slim DVD Writer Drive

Height 9.5 mm height

Orientation Either horizontal or vertical

Interface type SATA/ATAPI

Disc recording capacity Up to 8.5 GB DL or 4.7 GB standard

Dimensions (W x H x D) 5.04 x 0.37 x 5.0 in (128 x 9.5 x 127 mm) without bezel

 Weight (max)
 0.31 lb (140 g)

 Write Speeds
 DVD-R DL - Up to 6X

 DVD+R - Up to 8X

 DVD+RW_Up to 8X

DVD+RW - Up to 8X DVD+R DL - Up to 6X DVD-R - Up to 8X DVD-RW - Up to 6X CD-R - Up to 24X CD-RW - Up to 10X

DVD-RW, DVD+RW - Up to 8X

Read Speeds DVD-R DL, DVD+R DL - Up to 8X

DVD+R, DVD-R - Up to 8X

DVD-ROM DL, DVD-ROM - Up to 8X

CD-ROM, CD-R - Up to 24X

CD-RW - Up to 24X

Access time Random DVD-ROM: 170 ms (typical), CD-ROM: 170 ms (typical) (typical reads, including Full Stroke DVD-ROM: 320 ms (typical), CD-ROM: 320 ms (typical)

settling) Stop Time 6 seconds (typical)

Power Source Slimline SATA DC power receptacle

DC Power Requirement 5 VDC ± 5%-100 mV ripple p-p DC Current 5 VDC (< 1000 mA typical, 1600 mA maximum)

Environmental conditions Temperature 41° to 122° F (5° to 50° C) **(operating - non-condensing)** Relative Humidity 10% to 80%

Maximum Wet Bulb Temperature 84° F (29° C)



Technical Specifications – Networking

NETWORKING AND COMMUNICATIONS

Intel® I219-LM 1 Gigabit	Network Connection LOM (vPro)
Connector	RJ-45
System Interface	PCI (Intel proprietary) + SMBus
Data rates supported	10 Mbit/s operation (10BASE-T; IEEE 802.3i; IEEE 802.3 clauses 13-14)
	100 Mbit/s operation (100BASE-TX; IEEE 802.3u; IEEE 802.3 clauses 21-30)
	1000 Mbit/s operation (1000BASE-T; IEEE 802.3ab; IEEE 8023 clauses 40)
	Auto-Negotiation (Automatic Speed Selection)
	Full Duplex Operation at all Speeds, Half Duplex operation at 10 and 100 Mbit/s
IEEE Compliance	IEEE 802.1p QoS (Quality of Service) Support
	IEEE 802.1q VLAN support
	IEEE 802.3x Flow Control (IEEE 802.3 clauses 31-32; configurable)
	IEEE 802.3az EEE (Energy Efficient Ethernet)
Performance	TCP/IP/UDP Checksum Offload (configurable)
	Protocol Offload (ARP & NS)
	Large send offload and Giant send offload
	Receiving Side Scaling (Hash Mode Only)
	Jumbo Frame 9K
Power consumption	Cable Disconnetion: 25mW
	100Mbps Full Run: 450mW
	1000bp Full Run: 1000mW
	WoL Enable(S3/S4/S5): 50mW
	WoL Disable(S3/S4/S5): 25mW
Power	ACPI compliant – multiple power modes
Management	Situation-sensitive features reduce power consumption
	Advanced link down power saving for reducing link down power consumption
Management Interface	Auto MDI/MDIX Crossover cable detection
IT Manageability	Wake-on-LAN from modern standby or sleep state (Magic Packet and Microsoft Wake-Up Frame);
	Wake-on-LAN from off (Magic Packet only)
	PXE 2.1 Remote Boot
	Statistics Gathering (SNMP MIB II, Ethernet-like MIB, Ethernet MIB (802.3x, clause 30))
	Comprehensive diagnostic and configuration software suite
	Virtual Cable Doctor for Ethernet cable status
Security & Manageability	Intel® vPro™ support with appropriate Intel® chipset components

Intel® 1225-LM 2.5 Gigabit Network Connection LOM (non-vPro)	
Connector	RJ-45
System Interface	PCI(Intel proprietary) + SMBus
Data rates supported	1. 10 Mbit/s operation (10BASE-T; IEEE 802.3i; IEEE 802.3 clauses 13-14)
	2. 100 Mbit/s operation (100BASE-TX; IEEE 802.3u; IEEE 802.3 clauses 21-30)
	3. 1000 Mbit/s operation (1000BASE-T; IEEE 802.3ab; IEEE 802.3 clauses 40)
	4. 2.5 Gbit/s operation (2.5GBASE-T; IEEE 802.3bz Clause 126)
	5. Auto-Negotiation (Automatic Speed Selection)
	Full Duplex Operation at all Speeds, Half Duplex operation at 10, 100 & 1000 Mbit/s
IEEE Compliance	IEEE 802.1p QoS (Quality of Service) Support
-	IEEE 802.1q VLAN support
	IEEE 802.3x Flow Control (IEEE 802.3 clauses 31-32; configurable)
	IEEE 802.3az EEE (Energy Efficient Ethernet)
	IEEE 802.3i 10BASE-T
	IEEE 802.3u 100BASE-TX
	IEEE 802.3ab 1000BAE-T
	IEEE 802.3bz 2.5GBASE-T



Technical Specifications – Networking

Performance	TCP/IP/UDP Checksum Offload (configurable)
i ciroimance	Protocol Offload (ARP & NS)
	Large send offload and Giant send offload
	Receiving Side Scaling (Hash Mode Only)
	Jumbo Frame 9K
Da	
Power consumption	Cable Disconnetion: 25mW
	100Mbps Full Run: 450mW
	1000bp Full Run: 1000mW
	WoL Enable(S3/S4/S5): 50mW
	WoL Disable(S3/S4/S5): 25mW
Power	ACPI compliant – multiple power modes
Management	Situation-sensitive features reduce power consumption
	Advanced link down power saving for reducing link down power consumption
Management Interface	Auto MDI/MDIX Crossover cable detection
IT Manageability	Wake-on-LAN from modern standby or sleep state (Magic Packet and Microsoft Wake-Up Frame);
	Wake-on-LAN from off (Magic Packet only)
	PXE 2.1 Remote Boot
	Statistics Gathering (SNMP MIB II, Ethernet-like MIB, Ethernet MIB (802.3x, clause 30))
	Comprehensive diagnostic and configuration software suite
	Virtual Cable Doctor for Ethernet cable status
Security & Manageability	Intel® non-vPro™ support with appropriate Intel® chipset components



Technical Specifications – Networking

Reditek KIL8852DE 802. I	lax 2x2 Wi-Fi® + BT5.3 Wireless Card (802.11ax 2x2, supporting gigabit data rate) ¹
Wireless LAN Standards	IEEE 802.11a
	IEEE 802.11b
	IEEE 802.11g
	IEEE 802.11n
	IEEE 802.11ac
	IEEE 802.11ax
	IEEE 802.11d
	IEEE 802.11e
	IEEE 802.11h
	IEEE 802.11i
	IEEE 802.11k
	IEEE 802.11r
	IEEE 802.11v
Interoperability	Wi-Fi® certified modules
Frequency Band	
riequelicy ballu	802.11b/g/n/ax • 2.402 – 2.482 GHz
	802.11a/n/ac/ax
	• 4.9 – 4.95 GHz (Japan)
	• 5.15 – 5.25 GHz
	• 5.25 – 5.35 GHz
	• 5.47 – 5.725 GHz
	• 5.825 – 5.850 GHz
Data Rates	• 802.11b: 1, 2, 5.5, 11 Mbps
	• 802.11g: 6, 9, 12, 18, 24, 36, 48, 54 Mbps
	• 802.11a: 6, 9, 12, 18, 24, 36, 48, 54 Mbps
	• 802.11n: max 300Mbps
	• 802.11ac: max 866.7Mbps
	• 802.11ax: max 1201Mbps
Modulation	Direct Sequence Spread Spectrum
	BPSK, QPSK, CCK, 16-QAM, 64-QAM, 256-QAM, 1024QAM
Security ²	• IEEE and Wi Fi® certified 64 / 128 bit WEP encryption for a/b/g mode only
	AES-CCMP: 128 bit in hardware
	802.1x authentication
	WPA, WPA2: 802.1x. WPA-PSK, WPA2-PSK, TKIP, and AES.
	WPA2 certification
	WPA3 certification
	• IEEE 802.11i
	• WAPI
Network Architecture	Ad-hoc (Peer to Peer)
Models	
	Infrastructure (Access Point Required)
Roaming	IEEE 802.11 compliant roaming between access points
Output Power ³	• 802.11b: +18.5dBm minimum
	• 802.11g: +17.5dBm minimum
	• 802.11a: +18.5dBm minimum
	• 802.11n HT20(2.4GHz): +15.5dBm minimum
	• 802.11n HT40(2.4GHz): +14.5dBm minimum
	• 802.11n HT20(5GHz): +15.5dBm minimum
	• 802.11n HT40(5GHz): +14.5dBm minimum
	• 802.11ac VHT80(5GHz): +11.5dBm minimum
	• 802.11ax HE40(2.4GHz): +11.3dBm minimum
	• 802.11ax HE80(5GHz): +10dBm minimum
Power Consumption	• Transmit mode:2.5 W
. ower consumption	Transmit mode.c.s w



Technical Specifications – Networking

	Idle mode (PSP): 180 mW (WLAN Associated)
	• Idle mode: 50 mW (WLAN unassociated)
	Connected Standby/Modern Standby: 10mW
	Radio disabled: 8 mW
Power Management	ACPI and PCI Express compliant power management
	802.11 compliant power saving mode
Receiver Sensitivity ⁴	802.11b, 1Mbps: -93.5dBm maximum
	802.11b, 11Mbps: -84dBm maximum
	802.11a/g, 6Mbps: -86dBm maximum
	802.11a/g, 54Mbps: -72dBm maximum
	802.11n, MCS07: -67dBm maximum
	802.11n, MCS15: -64dBm maximum
	802.11ac, MCS0: -84dBm maximum
	802.11ac, MCS9: -59dBm maximum
	802.11ax, MCS11(HE40): -57dBm maximum
	802.11ax, MCS11(HE80): -54dBm maximum
Antenna type	High efficiency antenna with spatial diversity, mounted in the display enclosure
	To a such added due libered 2.4/5 CUb antennas are availed to the country available.
	Two embedded dual band 2.4/5 GHz antennas are provided to the card to support WLAN
Pausa Paulau	MIMO communications and Bluetooth communications
Form Factor	PCI-Express M.2 MiniCard
Dimensions	1. Type 2230: 2.3 x 22.0 x 30.0 mm
Tel. * - L a	2. Type 1216: 1.67 x 12.0 x 16.0 mm
Weight	1. Type 2230: 2.8g
A	2. Type 126: 1.3g
Operating Voltage	3.3v +/- 9%
Temperature	Operating: 14° to 158° F (-10° to 70° C)
10.	Non-operating: -40° to 176° F (-40° to 80° C)
Humidity	Operating: 10% to 90% (non-condensing)
A1-1: 1.	Non-operating: 5% to 95% (non-condensing)
Altitude	Operating: 0 to 10,000 ft (3,048 m)
1 mm a	Non-operating: 0 to 50,000 ft (15,240 m)
LED Activity	LED Amber – Radio OFF;
	LED OFF – Radio ON
HP Integrated Module with Blu	uetooth 4.0/4.1/4.2/5.0/5.1/5.2/5.3 Wireless Card Technology
Bluetooth® Specification	4.0/4.1/4.2/5.0/5.1/5.2/5.3 Wireless Card Compliant
Frequency Band	2402 to 2480 MHz
Number of Available Channels	Legacy: 0~79 (1 MHz/CH)
Number of Available Chaimets	BLE: 0~39 (2 MHz/CH)
Data Rates and Throughput	
Data Kates and Throughput	Legacy: 3 Mbps data rate; throughput up to 2.17 Mbps
	BLE: 1 Mbps data rate; throughput up to 0.2 Mbps
	Legacy: Synchronous Connection Oriented links up to 3, 64 kbps, voice channels
	Legacy: Asynchronous Connection Less links 2178.1 kbps/177.1 kbps asymmetric (3-DH5)
	or 864 kbps symmetric (3-EV5)
Transmit Power	The Bluetooth component shall operate as a Class II Bluetooth device with a maximum
	transmit power of + 4 dBm for BR and EDR.
Power Consumption	Peak (Tx): 330 mW
	Peak (Rx): 230 mW
	Selective Suspend: 17 mW
Electrical Interface	Selective Suspend: 17 mW Microsoft Windows Bluetooth Software
Electrical Interface Bluetooth® Software Supported	



Technical Specifications – Networking

Link Topology		
Power Management	FCC (47 CFR) Part 15C, Section 15.247 & 15.249	
Certifications	ETS 300 328, ETS 300 826	
	Low Voltage Directive IECOEO	
	Low Voltage Directive IEC950	
	UL, CSA, and CE Mark	
	Peak (Tx): 330 mW	
	Peak (Rx): 230 mW	
	Peak (kx): 230 HW	
	Selective Suspend: 17 mW	
Power Management	Microsoft Windows Bluetooth Software	
6. 111		
Certifications	DT4.1 FCD F/G/7 Compliance	
Bluetooth Profiles Supported	BT4.1-ESR 5/6/7 Compliance LE Link Layer Ping	
	LE Dual Mode	
	LE Link Layer	
	LE Low Duty Cycle Directed Advertising	
	LE L2CAP Connection Oriented Channels	
	Train Nudging & Interlaced Scan	
	BT4.2 ESR08 Compliance	
	LE Secure Connection- Basic/Full	
	LE Privacy 1.2 –Link Layer Privacy	
	LE Privacy 1.2 –Extended Scanner Filter Policies	
	LE Data Packet Length Extension	
	FAX Profile (FAX)	
	Basic Imaging Profile (BIP)2	
	Headset Profile (HSP)	
	Hands Free Profile (HFP)	
	Advanced Audio Distribution Profile (A2DP)	
	BT5.1	
	ESR9/10 Compliance	
	LE Advertisement Extensions	
	Channel Selection Algo	
	Limited High Duty Cycle Non-Connectable Advertising	
	2Mbps LE	
	LE Long Range	

^{1.} Wireless access point and Internet service required and sold separately. Availability of public wireless access points limited. Wi-Fi 6 (802.11ax) is backwards compatible with prior 802.11 specs. Wi-Fi 6 is designed to support gigabit data rate when transferring files between two devices connected to the same router. Requires a wireless router, sold separately, that supports 80MHz and higher channels. Wireless access point and Internet service required and sold separately. Availability of public wireless access points limited. Wi-Fi 6 (802.11ax) is backwards compatible with prior 802.11 specs

- 2. Check latest software/driver release for updates on supported security features.
- 3. The FCC has declared as of September 1, 2014 products that utilize passive scanning on channel 12/13 and are capable of transmitting must fully comply with requirements of 15.247 or otherwise disable those channels.
- 4. Receiver sensitivity is measured at a packet error rate of 8% for 802.11b (CKK modulation) and a packet error rate of 10% for 802.11a/g (OFDM modulation).



Intel AX211 Wi-Fi 6F +BT 5.3	B Wireless Card M.2 160MHz CNVi WW WLAN¹	
Wireless LAN Standards	IEEE 802.11a	
	IEEE 802.11b	
	IEEE 802.11g	
	IEEE 802.11n	
	IEEE 802.11ac	
	IEEE 802.11ax	
	IEEE 802.11d	
	IEEE 802.11e	
	IEEE 802.11h	
	IEEE 802.11i	
	IEEE 802.11k	
	IEEE 802.11r	
	IEEE 802.11v	
Interoperability	Wi-Fi6 certified	
Frequency Band	802.11b/g/n/ax	
	• 2.402 – 2.482 GHz	
	802.11a/n/ac/ax	
	• 4.9 – 4.95 GHz (Japan)	
	• 5.15 – 5.25 GHz	
	• 5.25 – 5.35 GHz	
	• 5.47 – 5.725 GHz	
	• 5.825 – 5.850 GHz	
	• 5.955 – 6.415 GHz	
	• 6.435 – 6.515 GHz	
	• 6.535 – 6.875 GHz	
	• 6.895 – 7.115 GHz	
Data Rates	• 802.11b: 1, 2, 5.5, 11 Mbps	
	• 802.11g: 6, 9, 12, 18, 24, 36, 48, 54 Mbps	
	• 802.11a: 6, 9, 12, 18, 24, 36, 48, 54 Mbps	
	• 802.11n: max 300Mbps	
	• 802.11ac: 1733Mbps	
	• 802.11ax: max 2.4Gbps	
Modulation	Direct Sequence Spread Spectrum	
riodutation	bilect Sequence Spread Spectrum	
	OFDM, BPSK, QPSK, CCK, 16-QAM, 64-QAM, 256-QAM	
	, 1024QAM	
Security ²	• IEEE and Wi Fi® compliant 64 / 128 bit WEP encryption for a/b/g mode only	
Security	AES-CCMP: 128 bit in hardware	
	802.1x authentication WDA WDA 1002 100 WDA PSK WDA 2 PSK TKID and ASS	
	WPA, WPA2: 802.1x. WPA-PSK, WPA2-PSK, TKIP, and AES.	
	WPA2 certification	
	WPA3 certification	
	• IEEE 802.11i	
	• WAPI	
Network Architecture	Ad-hoc (Peer to Peer)	
Models		
	Infrastructure (Access Point Required)	
Roaming	IEEE 802.11 compliant roaming between access points	
Output Power ³	• 802.11b: +17dBm minimum	
	• 802.11g: +16dBm minimum	
	• 802.11a: +17dBm minimum	
	• 802.11n HT20(2.4GHz): +14dBm minimum	
	• 802.11n HT40(2.4GHz): +13dBm minimum	
	1 002.111111140(2.40112). · 1 3 u Dill I i i i i i i i i i i i i i i i i i	



	• 802.11n HT40(5GHz): +13dBm minimum	
	802.11ac VHT80(5GHz): +10dBm minimum	
	• 802.11ac VHT160(5GHz): +10dBm minimum	
	• 802.11ax HE40(2.4GHz): +12dBm minimum	
	• 802.11ax HE80(5GHz): +10dBm minimum	
Decree Communication	• 802.11ax HE160(5GHz): +10dBm minimum	
Power Consumption	• Transmit mode 2.0 W	
	Receive mode 1.6 W Idle mode (PSP) 180 mW (WLAN Associated)	
	• Idle mode 50 mW (WLAN Associated)	
	• Connected Standby 10mW	
	• Radio disabled 8 mW	
Power Management	ACPI and PCI Express compliant power management	
	802.11 compliant power saving mode	
Receiver Sensitivity ⁴	• 802.11b, 1Mbps: -93.5dBm maximum	
•	• 802.11b, 11Mbps: -84dBm maximum	
	• 802.11a/g, 6Mbps: -86dBm maximum	
	• 802.11a/g, 54Mbps: -72dBm maximum	
	• 802.11n, MCS07: -67dBm maximum	
	• 802.11n, MCS15: -64dBm maximum	
	• 802.11ac, MCS0(VHT80): -84dBm maximum	
	• 802.11ac, MCS9(VHT80): -59dBm maximum	
	• 802.11ac, MCS9(VHT160): -58.5dBm maximum	
	• 802.11ax, MCS11(HE40): -57dBm maximum	
	• 802.11ax, MCS11(HE80): -54dBm maximum	
Antenna type	• 802.11ax, MCS11(HE160): -53.5dBm maximum High efficiency antenna with spatial diversity, mounted in the display enclosure	
Antenna type	riigii erriciency anterina with spatial diversity, mounted in the display enclosure	
	Two embedded dual band 2.4/5/6 GHz antennas are provided to the card to support WLAN	
	MIMO communications and Bluetooth communications	
Form Factor	PCI-Express M.2 MiniCard	
Dimensions	1. Type 2230: 2.3 x 22.0 x 30.0 mm	
	1. Type 2230: 2.3 x 22.0 x 30.0 mm 2. Type 1216: 1.67 x 12.0 x 16.0 mm	
Weight	1. Type 2230: 2.8g	
-	2. Type 1216: 1.3g	
Operating Voltage	3.3v +/- 9%	
Temperature	Operating: 14° to 158° F (–10° to 70° C)	
	Non-operating: –40° to 176° F (–40° to 80° C)	
Humidity	Operating: 10% to 90% (non-condensing)	
	Non-operating: 5% to 95% (non-condensing)	
Altitude	Operating: 0 to 10,000 ft (3,048 m)	
	Non-operating: 0 to 50,000 ft (15,240 m)	
LED Activity	LED Amber – Radio OFF; LED OFF – Radio ON	
HP Integrated Module with Blu	etooth 4.0/4.1/4.2/5.0/5.1/5.2/5.3 Wireless Card Technology	
Bluetooth [®] Specification	4.0/4.1/4.2/5.0/5.1/5.2/5.3 Wireless Card Compliant	
Frequency Band	2402 to 2480 MHz	
Number of Available Channels	Legacy: 0~79 (1 MHz/CH) BLE: 0~39 (2 MHz/CH)	
Data Rates and Throughput	Legacy: 3 Mbps data rate; throughput up to 2.17 Mbps	
a mates and impagnipat	BLE: 1 Mbps data rate; throughput up to 0.2 Mbps	
	Legacy: Synchronous Connection Oriented links up to 3, 64 kbps, voice channels	
	Legacy: Asynchronous Connection Less links 2178.1 kbps/177.1 kbps asymmetric (3-DH5)	
	or 864 kbps symmetric (3-EV5)	



Transmit Power	The Bluetooth component shall operate as a Class II Bluetooth device with a maximum transmit power of + 9.5 dBm for BR and EDR.	
	·	
Power Consumption	Peak (Tx): 330 mW	
	Peak (Rx): 230 mW	
	Selective Suspend: 17 mW	
Bluetooth® Software Supported	Microsoft Windows Bluetooth Software	
Link Topology		
Power Management	Microsoft Windows ACPI, and USB Bus Support	
Certifications	FCC (47 CFR) Part 15C, Section 15.247 & 15.249	
Power Management	ETS 300 328, ETS 300 826	
Certifications		
	Low Voltage Directive IEC950	
	UL, CSA, and CE Mark	
Bluetooth Profiles Supported	BT4.1-ESR 5/6/7 Compliance	
	LE Link Layer Ping	
	LE Dual Mode LE Link Layer	
	LE Low Duty Cycle Directed Advertising	
	LE L2CAP Connection Oriented Channels	
	Train Nudging & Interlaced Scan	
	BT4.2 ESR08 Compliance	
	LE Secure Connection- Basic/Full	
	LE Privacy 1.2 –Link Layer Privacy	
	LE Privacy 1.2 – Extended Scanner Filter Policies	
	LE Data Packet Length Extension	
	FAX Profile (FAX)	
	Basic Imaging Profile (BIP)2	
	Headset Profile (HSP)	
	Hands Free Profile (HFP)	
	Advanced Audio Distribution Profile (A2DP)	
	BT5.2	
	ESR9/10 Compliance	
	LE Advertisement Extensions	
	Channel Selection Algo	
	Limited High Duty Cycle Non-Connectable Advertising	
	2Mbps LE	
	LE Long Range	

^{1.} Wi-Fi 6E requires a Wi-Fi 6E router, sold separately, to function in the 6GHz band. Availability of public wireless access points limited. Wi-Fi 6E is backwards compatible with prior 802.11 specs. And available in countries where Wi-Fi 6E is supported. Wi-Fi 6E is designed to support gigabit data rate when transferring files between two devices connected to the same router. Requires a wireless router, sold separately, that supports 80MHz and higher channels.

- 2. Check latest software/driver release for updates on supported security features.
- 3. The FCC has declared as of September 1, 2014 products that utilize passive scanning on channel 12/13 and are capable of transmitting must fully comply with requirements of 15.247 or otherwise disable those channels.
- 4. Receiver sensitivity is measured at a packet error rate of 8% for 802.11b (CKK modulation) and a packet error rate of 10% for 802.11a/g (OFDM modulation).
- 5. Usage of the 6GHz band relies on Windows 11 Operating System support.



Intel AX211 Wi-Fi 6F +BT 5.3	B Wireless Card M.2 vPro 160MHz CNVi WW WLAN¹	
Wireless LAN Standards	IEEE 802.11a	
Wil Cicis Enit Stallaal as	IEEE 802.11b	
	IEEE 802.11g	
	IEEE 802.11n	
	IEEE 802.11ac	
	IEEE 802.11ax	
	IEEE 802.11d	
	IEEE 802.11e	
	IEEE 802.11h	
	IEEE 802.11i	
	IEEE 802.11k	
	IEEE 802.11r	
	IEEE 802.11v	
Interoperability	Wi-Fi6 certified	
Frequency Band	802.11b/g/n/ax	
	• 2.402 – 2.482 GHz	
	802.11a/n/ac/ax	
	• 4.9 – 4.95 GHz (Japan)	
	• 5.15 – 5.25 GHz	
	• 5.25 – 5.35 GHz	
	• 5.47 – 5.725 GHz	
	• 5.825 – 5.850 GHz	
	• 5.955 – 6.415 GHz	
	• 6.435 – 6.515 GHz	
	• 6.535 – 6.875 GHz	
	• 6.895 – 7.115 GHz	
Data Rates	• 802.11b: 1, 2, 5.5, 11 Mbps	
	• 802.11g: 6, 9, 12, 18, 24, 36, 48, 54 Mbps	
	• 802.11a: 6, 9, 12, 18, 24, 36, 48, 54 Mbps	
	• 802.11n: max 300Mbps	
	• 802.11ac: 1733Mbps	
	• 802.11ax: max 2.4Gbps	
Modulation	Direct Sequence Spread Spectrum	
Fiodulation	briect Sequence Spread Spectrum	
	OFDM, BPSK, QPSK, CCK, 16-QAM, 64-QAM, 256-QAM	
	, 1024QAM	
Security ²	• IEEE and Wi-Fi® compliant 64 / 128 bit WEP encryption for a/b/g mode only	
Security	AES-CCMP: 128 bit in hardware	
	802.1x authentication	
	WPA, WPA2: 802.1x. WPA-PSK, WPA2-PSK, TKIP, and AES.	
	WPA, WPA2. 602.1X. WPA-F3N, WPA2-F3N, TNIF, dilu AE3. WPA2 certification	
	WPA3 certification	
	• IEEE 802.11i	
N	• WAPI	
Network Architecture	Ad-hoc (Peer to Peer)	
Models	Information (Access Deint Dec. 1941)	
	Infrastructure (Access Point Required)	
Roaming	IEEE 802.11 compliant roaming between access points	
Output Power ³	• 802.11b: +17dBm minimum	
	• 802.11g: +16dBm minimum	
	• 802.11a: +17dBm minimum	
	• 802.11n HT20(2.4GHz): +14dBm minimum	
	• 802.11n HT40(2.4GHz): +13dBm minimum	
	• 802.11n HT20(5GHz): +14dBm minimum	



*		
	• 802.11n HT40(5GHz): +13dBm minimum	
	• 802.11ac VHT80(5GHz): +10dBm minimum	
	• 802.11ac VHT160(5GHz): +10dBm minimum	
	• 802.11ax HE40(2.4GHz): +12dBm minimum	
	• 802.11ax HE80(5GHz): +10dBm minimum	
	• 802.11ax HE160(5GHz): +10dBm minimum	
Power Consumption	• Transmit mode 2.0 W	
	• Receive mode 1.6 W	
	• Idle mode (PSP) 180 mW (WLAN Associated)	
	Idle mode 50 mW (WLAN unassociated)	
	Connected Standby 10mW Radio disabled 8 mW	
Dawer Management		
Power Management	ACPI and PCI Express compliant power management 802.11 compliant power saving mode	
Receiver Sensitivity ⁴	• 802.11b, 1Mbps: -93.5dBm maximum	
Receiver Sensitivity	• 802.11b, 11Mbps: -84dBm maximum	
	• 802.11a/g, 6Mbps: -86dBm maximum	
	• 802.11a/g, 54Mbps: -72dBm maximum	
	• 802.11n, MCS07: -67dBm maximum	
	• 802.11n, MCS15: -64dBm maximum	
	• 802.11ac, MCS0(VHT80): -84dBm maximum	
	• 802.11ac, MCS9(VHT80): -59dBm maximum	
	• 802.11ac, MCS9(VHT160): -58.5dBm maximum	
	• 802.11ax, MCS11(HE40): -57dBm maximum	
	• 802.11ax, MCS11(HE80): -54dBm maximum	
	• 802.11ax, MCS11(HE160): -53.5dBm maximum	
Antenna type	High efficiency antenna with spatial diversity, mounted in the display enclosure	
	Two embedded dual band 2.4/5/6 GHz antennas are provided to the card to support WLAN	
	MIMO communications and Bluetooth communications	
Form Factor	PCI-Express M.2 MiniCard	
Dimensions	1. Type 2230: 2.3 x 22.0 x 30.0 mm	
Total - Called	2. Type 1216: 1.67 x 12.0 x 16.0 mm	
Weight	1. Type 2230: 2.8g	
Operating Voltage	2. Type 1216: 1.3g 3.3v +/- 9%	
Operating Voltage	·	
Temperature	Operating: 14° to 158° F (–10° to 70° C)	
Humidity	Non-operating: –40° to 176° F (–40° to 80° C) Operating: 10% to 90% (non-condensing)	
numurty	Non-operating: 5% to 95% (non-condensing)	
Altitude	Operating: 0 to 10,000 ft (3,048 m)	
Attitude	Non-operating: 0 to 50,000 ft (15,240 m)	
LED Activity	LED Amber – Radio OFF; LED OFF – Radio ON	
•	LED AMber – Radio OFF; LED OFF – Radio ON	
	tooth 4.0/4.1/4.2/5.0/5.1/5.2/5.3 Wireless Card Technology	
Bluetooth® Specification	4.0/4.1/4.2/5.0/5.1/5.2/5.3 Wireless Card Compliant	
Bluetooth® Specification Frequency Band		
Bluetooth® Specification	4.0/4.1/4.2/5.0/5.1/5.2/5.3 Wireless Card Compliant	
Bluetooth® Specification Frequency Band	4.0/4.1/4.2/5.0/5.1/5.2/5.3 Wireless Card Compliant 2402 to 2480 MHz Legacy: 0~79 (1 MHz/CH)	
Bluetooth® Specification Frequency Band Number of Available Channels	4.0/4.1/4.2/5.0/5.1/5.2/5.3 Wireless Card Compliant 2402 to 2480 MHz Legacy: 0~79 (1 MHz/CH) BLE: 0~39 (2 MHz/CH)	
Bluetooth® Specification Frequency Band Number of Available Channels	4.0/4.1/4.2/5.0/5.1/5.2/5.3 Wireless Card Compliant 2402 to 2480 MHz Legacy: 0~79 (1 MHz/CH) BLE: 0~39 (2 MHz/CH) Legacy: 3 Mbps data rate; throughput up to 2.17 Mbps	
Bluetooth® Specification Frequency Band Number of Available Channels	4.0/4.1/4.2/5.0/5.1/5.2/5.3 Wireless Card Compliant 2402 to 2480 MHz Legacy: 0~79 (1 MHz/CH) BLE: 0~39 (2 MHz/CH) Legacy: 3 Mbps data rate; throughput up to 2.17 Mbps BLE: 1 Mbps data rate; throughput up to 0.2 Mbps	



Transmit Power	The Bluetooth component shall operate as a Class II Bluetooth device with a maximum transmit power of + 9.5 dBm for BR and EDR. Peak (Tx): 330 mW	
Power Consumption	Peak (Tx): 330 mW	
	Peak (Rx): 230 mW	
	Selective Suspend: 17 mW	
Bluetooth® Software Supported Link Topology	Microsoft Windows Bluetooth Software	
Power Management	Microsoft Windows ACPI, and USB Bus Support	
Certifications	FCC (47 CFR) Part 15C, Section 15.247 & 15.249	
Power Management Certifications	ETS 300 328, ETS 300 826	
	Low Voltage Directive IEC950	
	UL, CSA, and CE Mark	
Bluetooth Profiles Supported	BT4.1-ESR 5/6/7 Compliance LE Link Layer Ping LE Dual Mode LE Link Layer LE Low Duty Cycle Directed Advertising LE L2CAP Connection Oriented Channels Train Nudging & Interlaced Scan BT4.2 ESR08 Compliance LE Secure Connection- Basic/Full LE Privacy 1.2 - Link Layer Privacy LE Privacy 1.2 - Extended Scanner Filter Policies LE Data Packet Length Extension FAX Profile (FAX) Basic Imaging Profile (BIP)2 Headset Profile (HSP) Hands Free Profile (HFP) Advanced Audio Distribution Profile (A2DP) BT5.2 ESR9/10 Compliance LE Advertisement Extensions Channel Selection Algo Limited High Duty Cycle Non-Connectable Advertising 2Mbps LE LE Long Range	

^{1. 1.} Wi-Fi 6E requires a Wi-Fi 6E router, sold separately, to function in the 6GHz band. Availability of public wireless access points limited. Wi-Fi 6E is backwards compatible with prior 802.11 specs. And available in countries where Wi-Fi 6E is supported. Wi-Fi 6E is designed to support gigabit data rate when transferring files between two devices connected to the same router. Requires a wireless router, sold separately, that supports 80MHz and higher channels.

- 2. Check latest software/driver release for updates on supported security features.
- 3. The FCC has declared as of September 1, 2014 products that utilize passive scanning on channel 12/13 and are capable of transmitting must fully comply with requirements of 15.247 or otherwise disable those channels.
- 4. Receiver sensitivity is measured at a packet error rate of 8% for 802.11b (CKK modulation) and a packet error rate of 10% for 802.11a/g (OFDM modulation).
- 5. Usage of the 6GHz band relies on Windows 11 Operating System support.



HP Flex 1GbE Fiber LC Single Port		
Connector	Fiber	
Cabling	I GbE over Category OM1 (or better) up to 100m	
Controller	Microchip LAN7801	
Data Rates Supported	100/1000 Mbps	
Compliance	IEE 802.1q priority enconding/tagging (QoS, CoS)	
	IEE 802.1q VLAN tagging	
	IEE 802.3x flow control	
Bus Architecture	USB	
Power requirement	Requires 3.3V (Integrated regulators for code Vdc)	
Boot ROM support	Yes	
Network transfer mode	Full-duplex; Half duplex	
Network transfer rate	100BASE-X (Half-duplex) 100Mbps	
	1000BASE-X (Half-duplex) 1000Mbps	
	1000BASE-X (Full-duplex) 2000Mbps	
Operating temperature	32° to 95° F (0° to 35°C)	
calvin	1.5 x 1.7 x 0.75 in (3.84 x 4.3 x 1.9 cm)	
Operating System Driver	Windows 11 64-Bit	
Support	Windows 10 64-Bit	
	Linux [®]	



Technical Specifications – Input/Output Devices

I/O DEVICES

Physical Characteristics	Keys	104, 105, 106, 107, 109 layout (depending upon country)	
	Dimensions (LxWxH)	171.97 x 68.35 x 8.27 in (436.8± 1.5 x 137.6± 1.0 x 21.0± 1.0 cm)	
	Weight	1.32 lb (0.6± 0.08 kg)	
Electrical	Operating voltage	4.4-5.25VDC	
	Power consumption	50-mA maximum (with 5 VDC power supplied and three LEDs ON)/	
	System interface	USB or PS/2	
	ESD	Contact Discharge: 2, 4,6,8KV Air Discharge: 2, 4, 8,10,12.5KV	
	EMI - RFI	Conforms to FCC rules for a Class B computing device	
Mechanical	Keycaps	Low-profile design	
	Switch actuation	60±12.5g nominal peak force with tactile feedback	
	Switch life	10 million keystrokes (Life tester)	
	Switch type	Contamination-resistant switch membrane	
	Key-leveling mechanisms	For all double-wide and greater-length keys	
	Cable length	6 ft (1.8 m)	
Environmental	Acoustics	43-dBA maximum sound pressure level	
	Operating temperature	50° to 122° F (10° to 50° C)	
	Non-operating temperature	Minus 30 degress to 60 degress Celsius	
	Operating humidity	10% to 90% (non-condensing at ambient)	
	Non-operating humidity	20% to 80% (non-condensing at ambient)	
	Operating shock	40 g, six surfaces	
	Non-operating shock	80 g, six surfaces	
	Operating vibration	2-g peak acceleration	
	Non-operating vibration	4-g peak acceleration	
	Drop (out of box)	26 in (66 cm) on carpet, six-drop sequence	
	Drop (in box)	30 in (76.2 cm) on concrete, 16-drop sequence	
Approvals	UL, FCC, CE Mark, TUV GS, VCCI	UL, FCC, CE Mark, TUV GS, VCCI, BSMI, RCM, KCC	
Ergonomic compliance	ANSI HFS 100, ISO 9241-4, and TUVGS		



Physical Characteristics	Keys	104, 105, 109 layout (depending upon country)
	Dimensions (LxWxH)	17.34 x 5.68 x 0.78in (440.6 x 144.5 x 1.98 cm)
	Weight	1.32 lb (598g)
Electrical	Operating voltage	5 VDC, +/-5%
	Power consumption	100mA (All LED on)
	System interface	USB Type A plug connector
	ESD	Contact Discharge: 8 KV Air Discharge: 12.5 KV
	EMI - RFI	Conforms to FCC rules for a Class B computing device
Mechanical	Keycaps	Low-profile design
	Switch actuation	60±10g nominal peak force with tactile feedback
	Switch life	10 million keystrokes (Life tester)
	Switch type	Contamination-resistant switch membrane
	Key-leveling mechanisms	For all double-wide and greater-length keys
	Cable length	6 ft (1.8 m)
invironmental	Acoustics	43-dBA maximum sound pressure level
	Operating temperature	50° to 122° F (10° to 50° C)
	Non-operating temperature	-22° to 140° F (-30° to 60° C)
	Operating humidity	10% to 90% (non-condensing at ambient)
	Non-operating humidity	20% to 80% (non-condensing at ambient)
	Operating shock	40 g, six surfaces
	Non-operating shock	80 g, six surfaces
	Operating vibration	2-g peak acceleration
	Non-operating vibration	4-g peak acceleration
	Drop (out of box)	26 in (66 cm) on carpet, six-drop sequence
	Drop (in box)	30 in (76.2 cm) on concrete, 16-drop sequence
Approvals	CE Marking, TUV, EAC, FCC, cUL	us/CSAus, ICES, RCM, VCCI, KCC, BSMI
Ergonomic compliance	ISO 9241-4, TUVGS	



HP 125 (AntiMicrobial) Wi	red Keyboard (China only)	-	
Physical Characteristics	Keys	104/105/107/109layout (depending upon country)	
	Dimensions (LxWxH)	436 x 138 x24.7 mm	
	Weight	471g	
Electrical	Operating voltage	5V +- 5%	
	Power consumption	50mA	
	System interface	USB Type A plug connector	
	ESD	Contact Discharge: 8 KV Air Discharge: 12.5 KV	
	EMI - RFI	Conforms to FCC rules for a Class B computing device	
Mechanical	Keycaps	Low-profile design	
	Switch actuation	55±10g nominal peak force with tactile feedback	
	Switch life	10 million keystrokes (Life tester)	
	Switch type	Contamination-resistant switch membrane	
	Key-leveling mechanisms	For all double-wide and greater-length keys	
	Cable length	1.8 m	
Environmental	Acoustics	43-dBA maximum sound pressure level	
	Operating temperature	50° to 122° F (10° to 50° C)	
	Non-operating temperature	-4° to 149° F (-20° to 65° C)	
	Operating humidity	10% to 95% (non-condensing at ambient)	
	Non-operating humidity	0% to 95% (non-condensing at ambient)	
	Operating shock	40 g, six surfaces	
	Non-operating shock	80 g, six surfaces	
	Operating vibration	2-g peak acceleration	
	Non-operating vibration	4-g peak acceleration	
	Drop (out of box)	26 in (66 cm) on carpet, six-drop sequence	
	Drop (in box)	30 in (76.2 cm) on concrete, 16-drop sequence	
Approvals	UL, cUL, FCC, CE, TUV GS, VCCI,	UL, cUL, FCC, CE, TUV GS, VCCI, BSMI, RCM, KCC, USB-IF, WHQL, EN/IEC 60601-1	
Ergonomic compliance	ANSI HFS 100, ISO 9241-4, and	ANSI HFS 100, ISO 9241-4, and TUVGS	



HP 655 wireless Keyboard	<u> </u>		
Physical Characteristics	Keys	104, 105, 107,109 layouts	
	Dimensions (LxWxH)	16.86 x 4.55 x 0.71 in (428.22 x 115.47 x 18.06 mm)	
	Weight	0.96 lb (435g)	
Electrical	Operating voltage	3 VDC, +/-5%	
	Power consumption	20 mA Max (All LED on)	
	System interface	2.4GHz Wireless	
	ESD	Contact Discharge: 8 KV Air Discharge: 15 KV	
	EMI - RFI	Conforms to FCC rules for a Class B computing device	
Mechanical	Keycaps	Plunger, 2.0 mm key travel	
	Key actuation	60±10g nominal peak force with tactile feedback	
	Key life	10 million keystrokes (Life tester)	
	Key structure type	Rubber dome & Membrane	
	Key-leveling mechanisms	For all double-wide and greater-length keys	
Environmental	Operating temperature	50° to 122° F (10° to 50° C)	
	Non-operating temperature	-22° to 140° F (-30° to 60° C)	
	Operating humidity	10% to 90% (non-condensing at ambient)	
	Non-operating humidity	20% to 80% (non-condensing at ambient)	
	Operating shock	40 g, six surfaces	
	Non-operating shock	80 g, six surfaces	
	Operating vibration	2-g peak acceleration	
	Non-operating vibration	4-g peak acceleration	
	Drop (out of box)	26 in (66 cm) on carpet, six-drop sequence	
	Drop (in box)	30 in (76.2 cm) on concrete, 16-drop sequence	
Approvals		CB, CE, FCC, CULus, ICES, IC, I TRC, TRA, CASA, UA, EAC, CNC, ANATEL, NOM-NYCE SCT, IFETEL, MPTC, RCM, BIS, Postel, VCCI, TELEC, KC, MCMC, IDA, BSMI, NCC, DWLF&M, TP-BY, MOC	
Ergonomic compliance	TUVGS	TUVGS	



Physical Characteristics	l.Va.va	104 105 107 100 -				
r nysicat characteristics		104, 105, 107,109 layout				
	Dimensions(LxWxH)	18.86*4.55*0.66 in (426.2 x 110.9 x 16.7 mm)				
	Weight	1.00 lb(452g)				
Electrical	Operating voltage	5 VDC, +/-5%				
	Power consumption	50 mA Max (All LED on)				
	System interface	USB Port				
	ESD	Contact Discharge: 8 KV A	Air Discharge: 15 KV (Class	s B)		
	EMI - RFI	European Standard EN 55 FCC/CFR 47: Part 15 Class	5022: 2006+A1: 2007, Cla s B	ss B.		
Mechanical	Keycaps	2.0mm +/-0.2mm at 120	gf Key travel			
Environmental	Operating temperature	10° C to 90° C				
	Non-operating temperature	-30° C to 95° C				
	Operating humidity	N/A				
	Non-operating humidity	10% to 90% (non-condensing at ambient)				
	Operating shock	N/A				
	Non-operating shock	Condition: Sample power off. Axis: X, Y, Z axis (all 6 faces) – sample normal mode of operation. Number of shocks: 1 shock/face. Pulse duration: < 3 ms Velocity change: 50lps (inch-per-second)- 65lps desired. ii. Trapezoidal Shock- Transportation Environment, Non-Operational Sample size: 5pcs. Condition: Sample power off. Orientation: All six faces: Front, Rear, Left, Right, Bottom, and Top. Configuration: As intended for shipment Number of shocks: 1 shock/face. Minimum faired acceleration: 30G's. Test also at 40 and 50G's to find margin. Velocity change: 266lps (inch-per-second) for product mass (m) 20 <m<40lb< td=""></m<40lb<>				
		Frequency (Hz)	Slope (dB/oct)	PSD (g²/Hz)		
		5-350	0	0.0001		
	Operating vibration	350-500	-6	-		
		500	- (~0.21G _{nms})	0.00005		
		Т	(~0.21G _{nms}) Total Test time: 10 minute	<u> </u>		
		Frequency (Hz)	Slope (dB/oct)	PSD (g²/Hz)		
		5.100	0	0.015		
	Non-operating vibration	100-137	-6	-		
		137-350	0	0.008		
		350-500	-6			



		500	-	0.0039	
	Drop (out of box) 76cm on carpet, six-drop sequence				
	Drop (in box)	10 times drop including 6 faces, one corner and 3 edges on rigid surface. Drop Height: 91cm			
Approvals	CB, CE, FCC, ICES, EAC, NOM-I	I-NYCE SCT, RCM, BIS, VCCI, KC, BSMI			
Ergonomic compliance	TUVGS				

HP PS/2 Mouse					
Dimensions (HxLxW)	4.53 x 2.48 x1.46 in (115.2x 63 x37 mm)				
Weight	0.22lb (101.6g)				
Environmental	Operating temperature	41° to 122° F (5° to 50° C)			
	Non-operating temperature	(-4° to 140° F)(-20° to 60° C)			
	Operating humidity	10% to 85% (non-condensing at ambient)			
	Non-operating humidity	5% to 95% (non-condensing at ambient)			
	Operating shock	40 g, six surfaces			
	Non-operating shock	80 g, six surfaces			
	Operating vibration	2-g peak acceleration			
	Non-operating vibration	4-g peak acceleration			
Electrical	Tracking speed	30 inch/sec (max)			
	Tracking acceleration	8G(max), 1G=9.8m/s2			
	System interface	PS/2			
Mechanical	Switch actuation	60±15g nominal peak force with tactile feedback			
	Switch life	3 million keystrokes (Life tester)			
	Switch type	Contamination-resistant switch membrane			
	Key-leveling mechanisms	For all double-wide and greater-length keys			
	Cable length	6 ft (1.8 m)			
	Color	Jack Black			
Regulatory approvals	Compliant	UL, FCC, CE Mark, TUV GS, VCCI, BSMI, RCM, KCC			



Physical Characteristics	Kevs	Left/right key			
-	Dimensions(LxWxH)	4.09 x2.50 x 1.40 in (103.	8x 63.4 x 35.5 mm)		
	Weight	0.16 lb(72g)	,		
Electrical	Operating voltage	5 VDC, +/-0.25V			
	Power consumption	100 mA Max			
	System interface	USB Port			
	ESD	Contact Discharge: 8 KV Air Discharge: 15 KV (Class B)			
	באַ	European Standard EN 55			
	EMI - RFI	FCC/CFR 47: Part 15 Class		os D.	
Mechanical	Keycaps	0.3mm key travel			
	Key actuation	75±20g			
	Key life	1million cycles			
	Key structure type	Tact Switch			
	Key-leveling mechanisms	N/A			
Environmental	Operating temperature	10° to 90° C			
	Non-operating temperature	-30° C to 95° C			
	Operating humidity	N/A			
F	Non-operating humidity	10% to 90% (non-condensing at ambient)			
	Operating shock	N/A			
		i. Half-Sine Shock — End-L Sample size: 5pcs. Condition: Sample power Axis: X, Y, Z axis (all 6 face Number of shocks: 1 shoc Pulse duration: < 3 ms Velocity change: 50lps (in ii. Trapezoidal Shock- Tra Sample size: 5pcs. Condition: Sample power Orientation: All six faces: Configuration: As intende Number of shocks: 1 shoc Minimum faired accelerat margin. Velocity change: 266lps (i 20 <m<40lb< td=""><td>off. es) – sample normal mode ck/face. ech-per-second)- 65lps de nsportation Environment, off. Front, Rear, Left, Right, Bod d for shipment ck/face. ion: 30G's. Test also at 40</td><td>e of operation. sired. Non-Operational ottom, and Top. and 50G's to find</td></m<40lb<>	off. es) – sample normal mode ck/face. ech-per-second)- 65lps de nsportation Environment, off. Front, Rear, Left, Right, Bod d for shipment ck/face. ion: 30G's. Test also at 40	e of operation. sired. Non-Operational ottom, and Top. and 50G's to find	
		Frequency (Hz)	Slope (dB/oct)	PSD (g²/Hz)	
		5-350	0	0.0001	
	Operating vibration	350-500	-6	-	
		500	- (~0.21G _{nms})	0.00005	
		Т	otal Test time: 10 minutes	<u> </u>	



		Frequency (Hz)	Slope (dB/oct)	PSD (g²/Hz)		
		5.100	0	0.015		
	Non-operating vibration	100-137	-6	-		
	Non operating violation	137-350	0	0.008		
		350-500	-6	-		
		500	-	0.0039		
	Drop (out of box)	76cm on carpet, six-drop sequence				
	Drop (in box)		N/A			
Approvals	CB, CE, FCC, cULus, ICES, EA	IC, NOM-NYCE SCT, RCM, VCCI, KC, BSMI				
Ergonomic compliance	TUVGS					

HP 655 wireless Mouse				
Dimensions (HxLxW)	4.74 x 2.75 x 1.63 in (120.29 x 6	59.97 x41.39 mm)		
Weight	0.194lb (88g)			
Environmental	Operating temperature	50° to 122° F (10° to 50° C)		
	Non-operating temperature	-22° to 140° F (-30° to 60° C)		
	Operating humidity	10% to 90% (non-condensing at ambient)		
	Non-operating humidity	20% to 80% (non-condensing at ambient)		
	Operating shock	40 g, six surfaces		
	Non-operating shock	80 g, six surfaces		
	Operating vibration	2-g peak acceleration		
	Non-operating vibration	4-g peak acceleration		
Electrical	Operating voltage	3 VDC, +/-5%		
	Power consumption (typical)	10 mA Max		
	Resolution	1,200 DPI (Default)		
	Sensor	Pixart PAW3222DB-TJDS		
	Tracking speed	10G(max), 1G=9.8m/s2		
	Tracking acceleration	2.4GHz Wireless		
Mechanical	Color	Jack Black		
Regulatory approvals	Compliant	CB, CE, FCC, cULus, ICES, IC, TRC, TRA, ICASA, UA, EAC, CNC, ANATEL, NOM-NYCE SCT, IFETEL, MPTC, RCM, PosTel, VCCI, TELEC, KC, MCMC, IDA, BSMI, NCC, DWLF&M, TP-BY, MOC		
Ergonomic compliance	Compliant	TUVGS		



Dimensions (HxLxW)	pial)/128 Laser Mouse (China only) 112 x 63 x 36.2 mm (LxWxH)				
Weight	85 g				
Environmental	Operating temperature	50° to 122° F (10° to 50° C)			
	Non-operating temperature	-22° to 140° F (-30° to 60° C)			
	Operating humidity	10% to 90% (non-condensing at ambient)			
	Non-operating humidity	20% to 80% (non-condensing at ambient)			
	Operating shock	40 g, six surfaces			
	Non-operating shock	80 g, six surfaces			
	Operating vibration	2-g peak acceleration			
	Non-operating vibration	4-g peak acceleration			
Electrical	Operating voltage	5 VDC, +/-5%			
	Power consumption (typical)	100mA			
	Resolution	1,200 DPI			
	Sensor	Optical/ Laser USB mouse sensor			
	Tracking speed	30 inch/sec (max)			
	Tracking acceleration	8G(max), 1G=9.8m/s2			
Mechanical	Connector	USB			
	Cable length	6 ft (1.8 m)			
	Color	Jack Black			
Regulatory approvals	Compliant	UL, FCC, CE Mark, TUV GS, VCCI, BSMI, RCM, KCC, EAC			



Technical Specifications – Audio/Multimedia

AUDIO/MULTIMEDIA

HP Elite Mini 800 G9 Desktop PC

Type Integrated

HD Stereo Codec Realtek ALC3252

Audio I/O Ports combo audio jack with CTIA and OMTP headset support

Internal Speaker Amplifier 2W class D mono amplifier for the internal speaker only. External speakers must be powered Multi-streaming Capable Playback multi-streaming can be enabled in the audio control panel to allow independent audio

streams to be sent to/from the front and rear jacks or integrated speaker.

Sampling Independent sampling rates for DAC's and ADC's; supports resolutions from 16 to 24-bit; 44.1 kHz

to 192 kHz for DAC and 44.1 kHz to 192 kHz for ADC

Wavetable Syntheses Yes - Uses OS soft wavetable

Analog Audio Yes

of Channels on Line-Out Stereo (Left & Right channels)

Internal Speaker Yes

HP Elite SFF 800 G9 Desktop PC

Type Integrated
HD Stereo Codec Realtek ALC 3252

Audio I/O Ports Front: Headset connector supports a CTIA and OMTP style headset and is re-taskable as a Line-in,

Line-out, Microphone-in or Headphone-out port

Rear: Line-out, Line-in*, 3.5mm and support stereo and retasking

Internal Speaker Amplifier 2W class D mono amplifier for the internal speaker only. External speakers must be powered Multi-streaming Capable Playback multi-streaming can be enabled in the audio control panel to allow independent audio

streams to be sent to/from the front and rear jacks or integrated speaker.

Sampling Independent sampling rates for DAC's and ADC's; supports resolutions from 16 to 24-bit; 44.1 kHz

to 192 kHz for DAC and 44.1 kHz to 96 kHz for ADC

Wavetable Syntheses Yes - Uses OS soft wavetable

Analog Audio Yes

of Channels on Line-Out Stereo (Left & Right channels)

Internal Speaker Yes

*NOTE: System default is line-out. Line-in / Line-out can be adjusted through the audio setting



Technical Specifications – Audio/Multimedia

HP Elite Tower 800/880 G9 Desktop PC

Type Integrated
HD Stereo Codec Realtek ALC 3252

Audio I/O Ports Front: Headset connector supports a CTIA and OMTP style headset and is re-taskable as a Line-in,

Line-out, Microphone-in or Headphone-out port

Rear: Line-out, Line-in*, 3.5mm and support stereo and retasking

Internal Speaker Amplifier 2W class D mono amplifier for the internal speaker only. External speakers must be powered Multi-streaming Capable Playback multi-streaming can be enabled in the audio control panel to allow independent audio

streams to be sent to/from the front and rear jacks or integrated speaker.

Sampling Independent sampling rates for DAC's and ADC's; supports resolutions from 16 to 24-bit; 44.1 kHz

to 192 kHz for DAC and 44.1 kHz to 192 kHz for ADC

Wavetable Syntheses Yes - Uses OS soft wavetable

Analog Audio Yes

of Channels on Line-Out Stereo (Left & Right channels)

HP EliteOne 840 23.8 in & 870 27 in G9 All-in-One Desktop PC's

Bang & Olufsen Audio

Type Integrated

HD Stereo Codec Realtek ALC3274

Audio I/O Ports Side headset connector supports a CTIA/OMTP style headset and is re-taskable as a Line-in, Line-

out, Microphone-in or Headphone-out port All ports are 3.5mm and support stereo

Internal Speaker Amplifier 5W per channel class D stereo amplifier for the internal speakers only

Multi-streaming Capable Playback multi-streaming can be enabled in the audio control panel to allow independent audio

streams to be sent to/from the front and rear jacks or integrated speakers.

Sampling Independent sampling rates for DAC's and ADC's; supports resolutions from 16 to 24-bit; 44.1 kHz

to 192 kHz for DAC and 44.1 kHz to 192 kHz for ADC

Wavetable Syntheses Yes - Uses OS soft wavetable

Analog Audio Yes

of Channels on Line-Out Stereo (Left & Right channels)

Internal Speaker Yes - Stereo



^{*}NOTE: System default is line-out. Line-in / Line-out can be adjusted through the audio setting

Technical Specifications – Integrated Webcam and Microphone

INTEGRATED WEBCAM AND MICROPHONE

Integrated Webcam and Microphone

Optional integrated 5 MP Swivel Webcam with integrated dual array digital microphones; 88° FOV

Optional integrated 5 MP Swivel Webcam + IR Sensor + Color Light Sensor with integrated dual array digital microphones (Supports Windows Hello); 80° FOV

Optional integrated 16MP binned Swivel Webcam + IR Sensor + Color Light Sensor + Time of Flight Sensor (TOF) (Supports Windows Hello); 80° FOV

NOTE: All HP devices which carry the Bang & Olufsen brand are custom-tuned with Bang & Olufsen's acoustical engineers for precise sound experience in business use.

INTEGRATED FINGERPRINT SENSOR

Sensor type: Touch

Fingerprint matching: Performed on device

Anti-Spoofing: Yes

Windows Hello Support: Yes Encryption: On sensor FIPS Compliant: No



Technical Specifications – Power

POWER

HP Elite Mini 800 G9 Desktop PC (35W)

Unit Environment and Operating Conditions

Temperature Range Operating: 5°C ~35°C

Non-Operating: -40°C ~66°C

Relative Humidity Operating 5% to 90% relative humidity at max inlet temperature

Non-Operating 5% to 90% relative humidity at max inlet temperature

Maximum Altitude Operating: 5000m

(unpressurized) Non-operating: 50,000 ft. (15240 m)

HP Elite Mini 800 G9 Desktop PC (65W)

Unit Environment and Operating Conditions

Temperature Range Operating: 5°C ~35°C

Non-Operating: -40°C ~66°C

Relative Humidity Operating 5% to 90% relative humidity at max inlet temperature

Non-Operating 5% to 90% relative humidity at max inlet temperature

Maximum Altitude Operating: 5000m

(unpressurized) Non-operating: 50,000 ft. (15240 m)

HP Elite SFF 800 G9 Desktop PC

Unit Environment and Operating Conditions

Temperature Range Operating: 5°C ~35°C

Non-Operating: -40°C ~66°C

Relative Humidity Operating 5% to 90% relative humidity at max inlet temperature

Non-Operating 5% to 90% relative humidity at max inlet temperature

Maximum Altitude Operating: 5000m

(unpressurized) Non-operating: 50,000 ft. (15240 m)

HP Elite Tower 800 G9 Desktop PC

Unit Environment and Operating Conditions

Temperature Range Operating: 5°C ~35°C

Non-Operating: -40°C ~66°C

Relative Humidity Operating 5% to 90% relative humidity at max inlet temperature

Non-Operating 5% to 90% relative humidity at max inlet temperature

Maximum Altitude Operating: 5000m

(unpressurized) Non-operating: 50,000 ft. (15240 m)

HP EliteOne 840 23.8 in & 870 27 in G9 All-in-One Desktop PC

Unit Environment and Operating Conditions

Temperature Range Operating: 5°C ~45°C

Non-Operating: -40°C ~66°C

Relative Humidity Operating 5% to 90% relative humidity at max inlet temperature

Non-Operating 5% to 90% relative humidity at max inlet temperature

Maximum Altitude Operating: 5000m

(unpressurized) Non-operating: 50,000 ft. (15240 m)



Technical Specifications – Power

	<u>Mini</u>	SFF	TWR	AiO
External Power Supplies ¹	90W EPS, active PFC, 88% average efficiency at 115V & 89% at 230Vac 120W EPS, active PFC, 88% average efficiency at 115V & 89% at 230Vac 150W EPS, active PFC, 88% efficiency in 115Vac / 89% efficiency in 230Vac 180W EPS, active PFC, 88% average efficiency at 115V & 89% at 230Vac 200W EPS, active PFC, 88% average efficiency at 115V & 89% at 230Vac	N/A	N/A	N/A
80 PLUS Platinum		260W active PFC / 80 PLUS Platinum 400W active PFC / 80 PLUS Platinum Platinum 90/92/89% efficient at 20/50/100% load (115V) 91/93/90% efficient at 20/50/100% load (230V	550W active PFC / 80 PLUS Platinum 260W active PFC / 80 PLUS Platinum 400W active PFC / 80 PLUS Platinum 90/92/89% efficient at 20/50/100% load (115V) 91/93/90% efficient at 20/50/100% load (230V)	240W active PFC / 80 PLUS Platinum 280W active PFC / 80 PLUS Platinum 90/92/89% efficient at 20/50/100% load (115V) 91/93/90% efficient at 20/50/100% load (230V)
Operating Voltage Range	90Vac~264Vac	90Vac~264Vac	90Vac~264Vac	90Vac~264Vac
Rated Voltage Range	100Vac~240Vac	100Vac~240Vac	100Vac~240Vac	100Vac~240Vac
Rated Line Frequency	50HZ~60HZ	50HZ~60HZ	50HZ~60HZ	50HZ~60HZ
Operating Line Frequency	47HZ~63HZ	47HZ~63HZ	47HZ~63HZ	47HZ~63HZ
Rated Input Current with Energy Efficient* Power Supply	90W≦1.7A 120W≦1.7A 150W≦2.5A 180W≦2.5A 200W≦3.0A	260W Platinum≤3.1A 400W Platinum≤5.2A	260W Platinum≤3.1A 400W Platinum≤5.2A 550W Platinum≤6.6A	240W≦3.0A 280W≦3.2A
DC Output	+19.5V	+12V	+12V	+20V

^{1.} External power supplies, power cords, cables and peripherals are not low halogen. Service parts obtained after purchase may not be low halogen.



Technical Specifications – Power

	<u>Mini</u>	SFF	TWR	AiO
99: 2012)	Less than 500 microamps of leakage current at 264 Vac with the ground wire disconnected, as required for Non-patient Electrical Appliances and Equipment used in a patient care facility or that contact patients in normal use. Per section 10.3.5.1. Less than 100 microamps of leakage current at 264 Vac with the ground wire intact with normal polarity, as required for Non-patient Electrical Appliances and Equipment used in a patient care facility or that contact patients in normal use. Per section 10.3.5.1.	Less than 500 microamps of leakage current at 264 Vac with the ground wire disconnected, as required for Non- patient Electrical Appliances and Equipment used in a patient care facility or that contact patients in normal use. Per section 10.3.5.1. Less than 100 microamps of leakage current at 264 Vac with the ground wire intact with normal polarity, as required for Non- patient Electrical Appliances and Equipment used in a patient care facility or that contact patients in normal use. Per section	Less than 500 microamps of leakage current at 264 Vac with the ground wire disconnected, as required for Non- patient Electrical Appliances and Equipment used in a patient care facility or that contact patients in normal use. Per section 10.3.5.1. Less than 100 microamps of leakage current at 264 Vac with the ground wire intact with normal polarity, as required for Non- patient Electrical Appliances and Equipment used in a patient care facility or that contact patients in	Less than 500 microamps of leakage current at 264 Vac with the ground wire disconnected, as required for Non- patient Electrical Appliances and Equipment used in a patient care facility or
Power Supply Fan	N/A	70 mm variable speed	70 mm variable speed	N/A
Power cord length	6.0 ft. (1.83 m) ^{1,2}	6.0 ft. (1.83 m) ²	6.0 ft. (1.83 m) ²	6.0 ft. (1.83 m) ^{1,2}
External Power Adapter	External power	Internal power	Internal power supply	Internal power supply
Dimensions	90W: 126 x 50 x 30mm 120W: 138 x 68.5 x 25.4 mm 150W: 148 x 75.5 x 25.4 mm 180W: 165.5 x 79 x 25.4 mm 200W: 165.5 x 79 x 25.4 mm		165 x 95 x 73 mm	90 x 130 x 26 mm
Total Cord Length	6.0 ft. (1.83 m)	6.0 ft. (1.83 m)	6.0 ft. (1.83 m)	6.0 ft. (1.83 m)

^{1.} Power cord length will be varied from different type of cords start from 1.8m.

^{2.} The length of India power cord is 2.0m

Technical Specifications – Power

AC Adaptor		Eris+ 200W		
Dimensions		6.5 x 3.11 x 1.0 in (16.5 x 7.9 x 2.54 cm)		
Weight		530 g (+/- 10 g)		
Input	Input Efficiency	Average Efficiency of 25%, 50%, 75%, 100% load condition with 115 Vac / 230 Vac Spec: 88% at 115 Vac and 89 % at 230 Vac		
	Input Frequency Range	47-63 Hz		
	Input AC current	Max. 3.0 A at 90 Vac		
Output	Output Power	200W		
	DC Output	19.5V		
	Hold-up Time	5 ms at 115 Vac input		
Output Over Current Protection		< 21.0A		
Leakage Current		Shall not exceed 50uA when tested at 250 Vac/50 Hz in a normal operating condition		
AC connector (Ac Inlet)	C14		
DC Plug		7.4 mm Barrel Type		
	Operating Temperature	32°F to 95°F (0° to 35°C)		
Design	Non-operating (storage) Temperature	-4°F to 185°F (-20° to 85°C)		
	Altitude	0 to 16,400 ft (0 to 5000 m)		
	Humidity	20% to 95%		
	Storage Humidity	10% to 95%		
EMI and Safety	Certifications	*CE Mark - full compliance with LVD and EMC directives * Worldwide safety standards - IEC60950-1 and/or IEC62368-1 2&3 ed, EN60950-1 and/or EN62368-1, UL62368-1, Class I, SELV; Agency approvals - cULus, CCC, BIS, PSE(J62368), EN55032 Class B, FCC Class B, CISPR32 Class B, CCC, NOM-001 NYCE, EAEU, Australia MTBF - over 100,000 hours at 35°C ambient condition		

HP EliteOne 840 23.8 in & 870 27 in G9 All-in-One Desktop PC

Wireless Charger General Description

Operating Voltage	12~13V (DC) After QI certificate, this range are optimum voltage.
Nominal Input voltage	12.6V (DC) (The optimum working voltage)
Input Current	Typ. 1.5A (2A max.)
Max Input Power	<24W
Standby Current (No load)	Averrage current=12.5mA Max. (Q/Ping period= 500ms Avg. Power 150mW Max.)
Over Voltage Protection	15V Max.
Over Current Protection	2.1A± 10%



Technical Specifications – Power

The power supply shall comply with harmonic input current requirements as detailed in EN61000-3-2 and JEIDA MITI standards. The harmonic input current requirements must be met under the following operating conditions:

Load Requirements: 50% and 100%

Input Voltage: 230Vac/50Hz.

For active power factor correction the power factor at 50% &100% loads shall be greater than 0.9 over the entire nominal input voltage range (100-127VAC and 200-240VAC).

Condition	Standard Efficiency	82/85/82%	85/88/85%	87/90/87%	90/92/89%	Input Voltage
10% of Rated Load	-	75%	81%	84%	86%	115Vac/60HZ
20% of Rated Load	-	82%	85%	87%	90%	115Vac/60HZ
50% of Rated Load	-	85%	88%	90%	92%	115Vac/60HZ
	PF>0.9	PF>0.9	PF>0.9	PF>0.9	PF>0.95	
100% of Rated Load	70%	82%	85%	87%	89%	115Vac/60HZ
	PF>0.9	PF>0.9	PF>0.9	PF>0.9	PF>0.9	230Vac/50HZ



Technical Specifications – Weights and Dimensions

WEIGHTS & DIMENSIONS

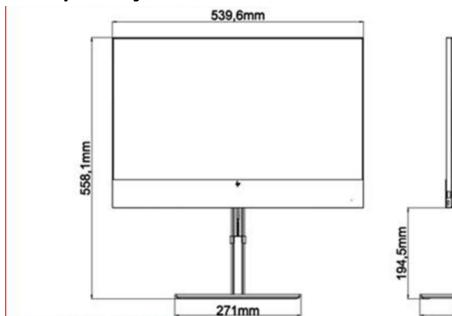
	<u>Mini</u>	SFF	TWR	AiO
Chassis (WxDxH)	6.97 x 6.89 x 1.35 in 177 x 175 x 34 mm	12.12 x 13.3 x 3.94 in 308x 338 x 100 mm	6.1 x 12.13 x 13.27 in 155 x 308 x 337 mm	See table below.
System Volume	63.4 cu in 1.05 L	635.11 cu in 10.4 L	981.9 cu in 16.1 L	See table below.
System Weight	3.13 lb 1.42 kg	11.11 lb 5.04 kg	13.56 lb 6.15 kg	See table below.
Max Supported Weight (desktop orientation)	0 lb/kg	77 lb 35 kg	77 lb 35 kg	See table below.
Stand Dimensions	160 x 117 x 18.5 mm	151.8 x 200 x 37.2mm	N/A	See table below.
Packaging (WxDxH)	19.6 x 5.2 x 9.3 in 498 x132 x 235 mm	15.71 x 19.65 x 9.06 in 399 x 499 x 230 mm MPP: 15.71 x 19.65 x 9.06 in (399 x 499 x 230 mm)	15.75 x 19.65 x 11.30 in (400 x 499 x 287 mm) MPP : 15.75 x 19.65 x 11.30 in (400 x 499 x 287 mm)	See table below.
Shipping Weight	2.95 kg 6.49 lb	17.0 lb (7.72 kg) MPP: 17.44 lb (7.92 kg)	19.54 lb (8.87 kg) MPP : 20.35 lb (9.24kg)	See table below.
Multipack Packaging (10 units)	20.28 x16.54 x 25 in 515 x 420 x 636 mm	8 units per pack 32 units per pallet 1200 x 1000 x 1317 mm (include the pallet)	5-units per pack 20 per pallet 1200 x 1000 x 1310 mm (including pallet)	
Palletization Profile	10-units per layer 10 layers max 100 units per pallet 46.3 x 39.2 x 57.7 in, 1175 x 996 x 2125 mm (including pallet)	6 units per layer 10 layers max 60 units per pallet 1200 x 1000 x 2438 mm (include the pallet)	6-units per layer 8 layer max 48 per pallet 47.24 x 39.37 x 95.12 in, 1200 x 1000 x 2416 mm (including pallet)	10-units per layer 4-layers max 40-units per pallet (sea) 1200 x 1000 x 2470 mm

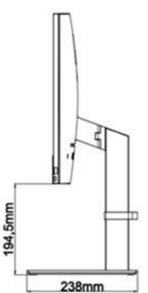


Technical Specifications – Weights and Dimensions

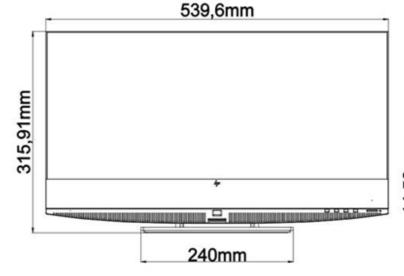
STANDS AND DIMENSIONS

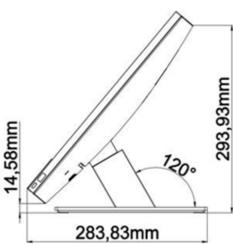
HP EliteOne G9 AIO Adjustable Height Stand - 23.8"





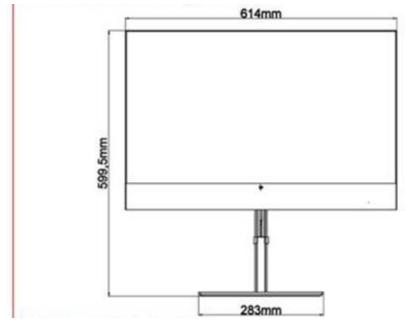
HP EliteOne G9 AIO Recline Stand - 23.8"

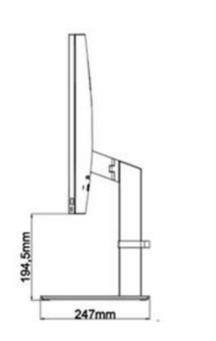




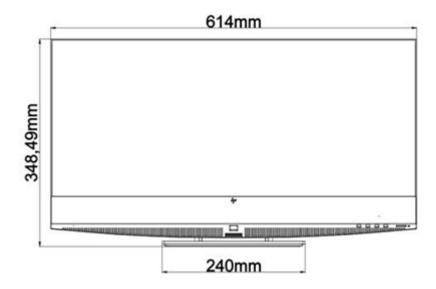
Technical Specifications – Weights and Dimensions

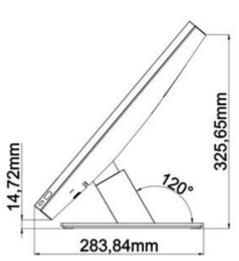
HP EliteOne G9 AIO Adjustable Height Stand - 27"





HP EliteOne G9 AIO Recline Stand - 27"





Adjustable Height Stand:	Height - Vertical/Landscape Adjustment	130mm (±2 mm)
	Portrait Adjustment	No portrait
	Tilt Angle	-5° to +18° (±2°) in landscape and portrait
	Rotation (Swivel)	86° (±4°) (45 left, 45 right)
	Pivot	No pivot

Recline Stand:	Height - Vertical Adjustment	No height
	Tilt Angle	+35°(+3°/-0°) to +60° (+/-3°)
	Rotation (swivel)	No swivel

Technical Specifications – Weights and Dimensions

ALL-IN-ONE WEIGHTS AND DIMENSIONS

Weight without Touch Panel - 23.8"

Product Weight (DIS) Unboxed	Without Stand 15.39 lb 6.98 kg	Adjustable Height Stand (WLC) 20.55 lb 9.32 kg Adjustable Height Stand 20.42 lb 9.26 kg	Recline Stand 18.96 lb 8.6 kg
Shipping Weight Boxed EPE	Without Stand 22.22 lb 10.08 kg	Adjustable Height Stand 27.56 lb 12.5 kg	Recline Stand 25.93 lb 11.76 kg
Shipping Weight Boxed MPP	Without Stand 22.3 lb 10.12 kg	Adjustable Height Stand 27.64 lb 12.54 kg	Recline Stand 26.01 lb 11.8 kg
Shipping Weight Pallet (30 units) EPE	Without Stand 666.6 lb 302.4 kg	Adjustable Height Stand 826.8 lb 375 kg	Recline Stand 777.79 lb 352.8 kg
Shipping Weight Pallet (30 units) MPP	Without Stand 669 lb 303.6 kg	Adjustable Height Stand 829.2 lb 376.2 kg	Recline Stand 780.3 lb 354 kg

Weight with Touch Panel - 23.8"

Product Weight Unboxed	Without Stand 14.59 lb 6.62 kg	Adjustable Height Stand (WLC) 19.75 lb 8.96 kg Adjustable Height Stand 19.62 lb 8.9 kg	Recline Stand 18.16 lb 8.24 kg
Shipping Weight Boxed EPE	Without Stand 24.6 lb 11.16 kg	Adjustable Height Stand 29.94 lb 13.58 kg	Recline Stand 28.31 lb 12.88 kg
Shipping Weight Boxed MPP	Without Stand 24.68 lb 11.2 kg	Adjustable Height Stand 30.02 lb 13.62 kg	Recline Stand 28.39 lb 12.88 kg
Shipping Weight Pallet (30 units) EPE	Without Stand 738 lb 334.8 kg	Adjustable Height Stand 898.2 lb 407.4 kg	Recline Stand 849.3 lb 385.2 kg
Shipping Weight Boxed MPP	Without Stand 740.4 lb 336 kg	Adjustable Height Stand 900.6 lb 408.6 kg	Recline Stand 851.7 lb 386.4 kg



Technical Specifications – Weights and Dimensions

Dimensions (WxDxH) - 23.8"

539.6 x52.3 x386.63 mm	Stand (-5 ~ 20) degrees	Recline Stand Stand (30 ~ 60) degrees 539.6x283.82x315.91 mm
539.6x52.3x386.63 mm	Stand (-5 ~ 20) degrees	Recline Stand Stand (30 ~ 60) degrees 539.6x283.83x315.91 mm

Shipping Dimensions - 23.8"

	1 10 10 10 10 11 10 10 10 10 10 10 10 10	Recline Stand 628 x 186 x 675 mm
Shipping Dimensions Pallet Pallet (30 units)	1 10,000 100 100 100 100 100 100 100 100	Recline Stand 1180 x 874 x 2180 mm

Weight without Touch Panel - 27"

Product Weight Unboxed	Without Stand 18.58 lb 8.43 kg	Adjustable Height Stand 23.98 lb 10.88 kg	Recline Stand 22.15 lb 10.05 kg
Shipping Weight Boxed Hybrid : 4351 g	Without Stand 27.38 lb 12.42 kg	Adjustable Height Stand 33.22 lb 15.07 kg	Recline Stand 31.09 lb 14. 10 kg
Shipping Weight Pallet (18 units) EPE: 2210 g	Without Stand 426.59 lb 193.5 kg	Adjustable Height Stand 531.75 lb 241.2 kg	Recline Stand 493.26 lb 223.74 kg
Shipping Weight Pallet (18 units) Hybrid : 4351 g	Without Stand 492.86 lb 223.56 kg	Adjustable Height Stand 598.025 lb 271.26 kg	Recline Stand 559.53 lb 253.8 kg

Weight with Touch Panel - 27"

Product Weight Unboxed	Without Stand (QHD DIS) 20.17 lb 9.15 kg	Adjustable Height Stand 25.57 lb 11.6 kg	Recline Stand 23.74 lb 10.77 Kg
Shipping Weight Boxed	Without Stand 23.70 lb 10.75 kg	Adjustable Height Stand 29.54 lb 13.4 kg	Recline Snd 27.40 lb 12.43 kg
Shipping Weight Pallet (18 units)	Without Stand 465.3 lb 211.5 kg	Adjustable Height Stand 570.24 lb 259.2 kg	Recline Stand 531.83 lb 241.74 kg



Technical Specifications – Weights and Dimensions

Dimensions (WxDxH) - 27"

614 x 52.3 x 428.2 mm	Stand (-5 ~ 20) degrees	Recline Stand Stand (35 ~ 60) degrees 614 x 283.83 x 348.49 mm
 614 x 52.3 x 428.2 mm	Stand (-5 ~ 20) degrees	Recline Stand Stand (35 ~ 60) degrees 614 x 283.83 x 348.49 mm

Shipping Dimensions – 27"

	742 x 237 x 640 mm	-,	Recline Stand 742 x 237 x 640 mm
Shipping Dimensions Pallet Pallet (18 units)		,	Recline Stand 1180 x 958 x 2076 mm



Technical Specifications – Miscellaneous Features

MISCELLANEOUS FEATURES

Management Features

- Advanced Configuration and Power Management Interface (ACPI). Allows the system to wake from a low power mode.
 Controls system power consumption, making it possible to place individual cards and peripherals in a low-power or powered-off state without affecting other elements of the system.
- Intel® Wired for Management support; industry wide initiative to make Intel® architecture based PCs, servers and mobile computers more inherently manageable out-of-the-box and over the network
- Dual State Power Button; acts as both an on/off button and a suspend-to-sleep button

Serviceability Features

- Dual colored power LED on front of computer to indicate either normal or fault condition
- Diagnostic LED Explanation Table:
 - Power LED will blink red 2 to 5 times, then blink white 2 or more times, then repeat (with beep tones for each blink initially):
 - 2 red + 2 white User must provide file for BIOS recovery (USB storage typically)
 - 2 red + 3 white User must enter a key sequence to proceed with recovery by policy
 - 2 red + 4 white BIOS recovery is in progress
 - 3 red + 2 white Memory could not be initialized
 - 3 red + 3 white Graphics adaptor could not be found
 - 3 red + 4 white Power supply failure / not connected
 - 3 red + 5 white Processor not installed
 - 3 red + 6 white Current processor does not support an enabled feature
 - 4 red + 2 white Processor has exceeded its temperature threshold / system thermal shutdown
 - 4 red + 3 white System internal temperature has exceeded its threshold
 - 5 red + 2 white System controller firmware is not valid
 - 5 red + 3 white System controller detected BIOS is not executing
 - 5 red + 4 white BIOS could not complete initialization / PCA failure
 - 5 red + 5 white
 System controller rebooted the system after a health or recovery timer triggered
- HP PC Hardware Diagnostics UEFI:
 - This utility enables hardware level testing outside the operating system on many components. The diagnostics can be invoked by pressing F2 at POST, and is available as a download from HP Support
- System/Emergency ROM
- Flash ROM
- CMOS Battery
- Holder for easy replacement
- 1 Aux Power LED on System PCA
- Processor ZIF Socket for easy Upgrade
- Over-Temp Warning on Screen (Requires IM Agents)
- DIMM Connectors for easy Upgrade
- Clear CMOS Button
- NIC LEDs (integrated) (Green & Amber)
- Dual Color Power and HD LED To Indicate Normal Operations and Fault Conditions
- Color coordinated cables and connectors
- Tool-less Hood Removal
- Front power switch
- System memory can be upgraded without removing the system board or any internal components
- Tool-less Hard Drive, CD & Diskette Removal (For MT, SFF, and DM only)
- Green Pull Tabs, and Quick Release Latches for easy Identification



Technical Specifications – Miscellaneous Features

Additional Features	Description
Tower Orientation	Product can be oriented as either a desktop (horizontal) or a tower (vertical) for Tower, SFF, and Mini only. SFF/Mini requires optional stand.
Drive Lock	Implementation of the industry standard ATA Security feature set. When enabled, it prevents software access to user data on the drive until one or two user-defined passwords are provided.
Boot Sectors Protection	MBR and GPT sectors of the hard drive are critical to booting the operating system. By saving the MBR or GPT data (depending on the how the OS was installed), the BIOS will be able to monitor for changes and allow the user to override them with the backup copy at boot-up.
Drive Protection System	DPS Access through F10 Setup during Boot (for SATA hard drive only)
	A diagnostic hard drive self- test. It scans critical physical components and every sector of the hard drive for physical faults and then reports any faults to the user
	Running independently of the operating system, it can be accessed through a Windows-based diagnostics utility or through the computer's setup procedure. It produces an evaluation on whether the hard drive is the source of the problem and needs to be replaced
	The system expands on the Self-Monitoring, Analysis, and Reporting Technology (SMART), a continuously running systems diagnostic that alerts the user to certain types of failures
SMART Technology (Self-Monitoring, Analysis and Reporting Technology)	Allows hard drives to monitor their own health and to raise flags if imminent failures were predicted
SMART I - Drive Failure Prediction	Predicts failures before they occur. Tracks fault prediction and failure indication parameters such as re-allocated sector count, spin retry count, calibration retry count
SMART II - Off-Line Data Collection	By avoiding actual hard drive failures, SMART hard drives act as "insurance" against unplanned user downtime and potential data loss from hard drive failure
SMART III - Off-Line Read Scanning with Defect Reallocation	IOEDC: I/O Error Detection Circuitry
SMART IV - End-to-End CRC for hard drives	Detects errors in Read/Write buffers on HDD cache RAM



Technical Specifications – After Market Options

AFTER MARKET OPTIONS

HP Presence Accessories	<u>Mini</u>	<u>SFF</u>	<u>TWR</u>	<u>AiO</u>	Part Number
HP Presence Hub	X				4V977AA
HP Presence Audio Video Bar	X				4V974AA
HP Presence See 4K AI Camera	X				4V975AA
HP Presence Talk Satellite Microphones (2)	X				4V976AA
HP Presence No Audio Control Center	X				4V978AA
HP Presence 15m Type-C Cable Kit	X				4V972AA
HP Presence 30m Type-C Cable Kit	X				4V973AA
HP Presence Control Table Mount Kit	X				4V979AA
HP Presence See Table Lock Kit	X				54N70AA
HP Presence Control Table Wall Mount Kit	X				4V980AA

Graphics Solutions	<u>Mini</u>	<u>SFF</u>	TWR	<u>AiO</u>	<u>Part Number</u>
NVIDIA T400 2GB GDDR6 3mDP		Х	X		340K8AA
NVIDIA T400 4GB GDDR6 3mDP		X	Х		5Z7E0AA
AMD Radeon RX 6300 2GB GDDR6 DP+HDMI		X	X		TBU
HP DisplayPort to HDMI True 4k Adapter	Х	Х	X	X	2JA63AA
HP DVI Cable Kit		Х	X		DC198A
HP HDMI Standard Cable Kit	Х	Х	X	X	T6F94AA
HP DisplayPort to VGA Adapter	Х	Х	X	X	AS615AA
HP DisplayPort to DVI-D Adapter	Х	Х	X	X	FH973AA
HP USB-C To DisplayPort Adapter	Х	X	X	X	N9K78AA
HP Single Mini Display Port Adapter to Display Port Adapter	X				2MY05AA

Desktop Mini Accessories	<u>Mini</u>	<u>SFF</u>	TWR	<u>AiO</u>	Part Number
HP Desktop Mini Port Cover v3	X (Discrete GPU skus not supported)				13L69AA
HP Desktop Mini 2.5" SATA Drive Bay kit v2	X (Discrete GPU skus not supported)				13L70AA
HP Desktop Mini 90W Power Supply Kit	X				L4R65AA
HP Desktop Mini Lock Box V2	X (Discrete GPU skus not supported)				3EJ57AA
HP Desktop Mini DVD-Writer ODD Expansion Module	X				K9Q83AA
HP Desktop Mini Security/Dual VESA Sleeve v3	X (95W and discrete GPU skus not supported)				13L67AA



Technical Specifications – After Market Options

HP Desktop Mini Security/Dual VESA Sleeve v3 with Power Supply Holder	X (Discrete GPU skus not supported)		13L68AA
HP B250 PC Mounting Bracket	X		8RA46AA
HP B200 PC Mounting Bracket	х		762T5AA
HP B300 PC Mounting Bracket	X		2DW53AA
HP B300 PC Mounting Bracket with Power Supply Holder	X (Discrete GPU skus and 150W/180W adapter not supported)		7DB37AA
HP Desktop Mini Vertical Chassis Stand	Х		G1K23AA
HP 150W Elite Mini EPS Holder*	X		657R3AA
HP Quick Release Bracket 2	X	Х	6KD15AA
HP Integrated Work Center Stand 5	X		G1V61AA
HP B550 PC Mounting Bracket	X		16U00AA
HP B560 PC Mounting Bracket	X		763U8AA
HP Desktop Mini 65w Power Supply Kit*	х		L2X04AA
HP Quick Release Monitor Arm	Х		762U0AA

NOTE*: Compatible with HP B300 PC Mounting Bracket (2DW53AA) and HP Desktop Mini Security Dual/VESA Sleeve v3 (13L67AA).

AIO Accessories	<u>Mini</u>	<u>SFF</u>	<u>TWR</u>	<u>AiO</u>	<u>Part Number</u>
HP EliteOne G9 VESA Plate				X	6H1W8AA

Data Storage Drives	<u>Mini</u>	<u>SFF</u>	<u>TWR</u>	<u>AiO</u>	<u>Part Number</u>
HP PCIe Gen 4 NVME TLC M.2 512GB SSD	X	X	X	Х	406L8AA
HP PCIe Gen 4 NVME TLC M.2 1TB SSD	Х	X	X	Х	406L7AA
HP 500GB 7200PRM SATA 3.5" Hard Drive		X	X		QK554AA
HP 1TB 7200rpm SATA 3.5" Hard Drive		X	X		QK555AA
HP 2TB 7200rpm SATA 3.5" Hard Drive		X	X		QB576AA

Input Devices	<u>Mini</u>	<u>SFF</u>	<u>TWR</u>	<u>AiO</u>	<u>Part Number</u>
HP 125 Wired Keyboard	Х	X	X	X	266C9AA
HP 225 Antimicrobial Wired Mouse and Keyboard Combo (China only)	X	Х	Х	Х	286K3AA
HP 225 Wired Mouse and Keyboard Combo	Х	X	Х	X	286J4AA
HP 125 Wired Mouse	Х	Х	X	Х	265A9AA
HP 128 Laser Wired Mouse	Х	X	X	X	265D9AA
HP Wired Desktop 320K Keyboard	Х	X	X	X	9SR37AA



Technical Specifications – After Market Options

HP Wired Desktop 320M Mouse	X	X	X	X	9VA80AA
HP Wired Desktop 320MK Mouse and Keyboard	Х	Х	Х	Х	9SR36AA
HP USB Business Slim CCID SmartCard Keyboard	X	Х	Х	X	Z9H48AA
HP 655 Wireless Keyboard and Mouse Combo	X	X	X	X	4R009AA
HP 455 Programmable Wireless Keyboard	X	X	X	X	4R177AA

System Memory	<u>Mini</u>	<u>SFF</u>	<u>TWR</u>	<u>AiO</u>	<u>Part Number</u>
HP 8GB DDR5-4800 UDIMM		X	X		4M9X9AA
HP 16GB DDR5-4800 UDIMM		X	X		4M9Y0AA
HP 32GB DDR5-4800 UDIMM		X	X		4M9Y2AA
HP 8GB DDR5-4800 SODIMM	X			X	4M9Y4AA
HP 16GB DDR5-4800 SODIMM	Х			X	4M9Y5AA
HP 32GB DDR5-4800 SODIMM	X			X	4M9Y7AA
HP 8GB DDR5-5600 SODIMM				X	79U70AA
HP 16GB DDR5-5600 SODIMM				X	79U71AA
HP 32GB DDR5-5600 SODIMM				X	79U72AA

Multimedia Devices	<u>Mini</u>	<u>SFF</u>	<u>TWR</u>	<u>AiO</u>	Part Number
HP S101 Speaker Bar	X	X	X	Х	5UU40AA
HP Stereo 3.5mm Headset G2	Х	X	X	Х	428K7AA
HP Stereo USB Headset G2	Х	Х	X	Х	428K6AA

Security Devices	<u>Mini</u>	<u>SFF</u>	<u>TWR</u>	<u>AiO</u>	Part Number
HP Business PC Security Lock v3 Kit		X	Х	Х	3XJ17AA
HP Keyed Cable Lock 10mm	X	X	Х	X	T1A62AA
HP Master Keyed Cable Lock 10mm	X	X	Х	Х	T1A63AA

I/O Devices	<u>Mini</u>	<u>SFF</u>	<u>TWR</u>	<u>AiO</u>	<u>Part Number</u>
HP DisplayPort Port Flex IO v2	X	Х	Х		13L54AA
HP Type-C® USB 3.1 Gen2 Port Flex IO v2		X	X		13L59AA
HP USB 3.1 Gen1 x2 Module Flex IO v2	X (Not Available on discrete GPU SKUs)	х	Х		13L58AA
HP VGA Port Flex IO v2	Х	Х	X		13L53AA
HP Serial Port Flex IO 2 nd v2	X (Not Available on discrete GPU SKUs)				13L57AA
HP Internal Serial Port (in rear wall)		Х	X		3TK82AA
HP PCIe x1 Parallel Port Card		X	Х		N1M40AA
HP Serial/PS/2 Adapter Kit (in PCIe slot)		Х	X		1VD82AA
HP USB to Serial Port Adapter	X	X	X	X	J7B60AA
HP USB-C to Display Port Adapter	Х	X	Х	X	N9K78AA



Technical Specifications – After Market Options

HP Single Mini Display Port Adapter to Display Port Adapter	X (Only Available with GPU SKUs)			2MY05AA
HP Serial Port v3 Flex IO	Х	X	X	5B895AA
HP TBT v3 Flex IO	Х			440A5AA
HP HDMI Port Flex IO v2	X	Х	X	13L55AA
HP Parallel Port Adapter	Х	Х	Х	KD061AA

NOTE: For more detail on HP I/O Devices please refer to the HP FLEX IO Option Cards QuickSpecs. URL is: http://h20195.www2.hp.com/v2/GetDocument.aspx?docname=c06042607

Communication Devices	<u>Mini</u>	<u>SFF</u>	TWR	<u>AiO</u>	Part Number
Intel® Ethernet I225-T1 GbE NIC		X	X		406L9AA
Intel Wi-Fi 6 AX210 ax 2x2 + BT5.2 non-vPro		Х	Х		340L7AA



Change Log

© Copyright 2023 HP Development Company, L.P.

The information contained herein is subject to change without notice. The only warranties for HP products are set forth in the express limited warranty statements accompanying such products. Nothing herein should be construed as constituting an additional warranty. HP shall not be liable for technical or editorial errors or omissions contained herein. Microsoft and Windows are registered trademarks or trademarks of Microsoft Corporation in the U.S. and/or other countries. Intel, Celeron, Core, Pentium are registered trademarks or trademarks of Intel Corporation in the U.S. and/or other countries. Bluetooth® is a trademark of its proprietor, used by HP, Inc. under license. USB Type-C® and USB-C® are trademarks of USB Implementers Forum. NVIDIA, GeForce and NVS are trademarks and/or registered trademarks of NVIDIA Corporation in the U.S. and other countries. AMD and Radeon are trademarks of Advanced Micro Devices, Inc. ENERGY STAR is a registered trademark owned by the U.S. Environmental Protection Agency. DisplayPort™ and the DisplayPort™ logo are trademarks owned by the Video Electronics Standards Association (VESA®) in the United States and other countries.

Date	Version History	Action	Description of Change			
May 30, 2023 From v1 to v2		Update	T1000 8GB GDDR6 removed / HP Sure Key Cable Lock removed / All			
		SSD specs tables corrected.				
June 5, 2023 From v2 to v3	Addition	Notes added to RTX 3050 8GB GDDR6, RTX 3060 LHR and RTX 3070				
		LHR Graphics GC´s.				
June 20, 2023	From v3 to v4	Correction	Not shown tables in front call out images for TWR's and SFF corrected			
	From v4 to v5					
	From v5 to v6					
	From v6 to v7					
	From v7 to v8					
	From v8 to v9					
	From v9 to v10					
	From v10 to v11					
	From v11 to v12					
	From v12 to v13					
	From v13 to v14					
	From v14 to v15					
	From v15 to v16					
	From v16 to v17					
	From v17 to v18					
	From v18 to v19					
	From v19 to v20					
	From v20 to v21					
	From v21 to v22					
	From v22 to v23					
	From v23 to v24					
	From v24 to v25					
	From v25 to v26					
	From v26 to v27					
	From v27 to v28					
	From v28 to v29					
	From v29 to v30					
	From v30 to v31					

