
Overview

## **HP Z8 Fury G5 Workstation**



- 1. Integrated Front Handle
- 2. Power Button
- 3. HDD Activity LED
- 4. Headphone/microphone combo

<sup>1</sup>Only 1 external 5.25" drive configurable from factory <sup>2</sup>Premium Front IO is shown on photography

### **Front View**

- 5. Front I/O Premium<sup>2</sup>:
  - 2 SuperSpeed USB Type-C<sup>™</sup> 20 Gbps signaling rate (USB Power Delivery 3.0),
  - 2 SuperSpeed USB Type-A 5 Gbps signaling rate [left-most Type-A port supports BC1.2 (Battery Charging)]

Front I/O Entry:

- 4 SuperSpeed USB Type-A 5 Gbps signaling rate [left-most Type-A ports supports BC1.2 (Battery Charging)]
- 6. SD Card Reader
- 7. 2x External 5.25" bay<sup>1</sup>
- 8. 9.5mm Optical Drive Bay

## Overview





### **Internal View**

- 1. Intel® Xeon® W-3400 processor (Sapphire Rapids)
- 2. 16 DIMM slots for DDR5 ECC Memory
- 3. •Slot 1: PCIe x16 Gen5
  - •Slot 2: PCIe x4 Gen5
  - •Slot 3: PCIe x16 Gen5
  - •Slot 4: PCIe x4 Gen4
  - •Slot 5: PCIe x16 Gen4
  - •Slot 6: PCIe x8 Gen3
  - •Slot 7: PCIe x16 Gen4
  - •Slot 8: PCIe x4 Gen4
- 4. 2 PCIe x8 Gen4 configurable with 4x Z Turbo M.2 SSDs

- 5. 6 SATA ports
- 6. 3 Internal USB ports. 1 single USB2.0 port, 1 dual USB2.0 port, 1 USB3.0 port (for the SD card reader).
- 7. 4 Internal 3.5" bays
- 8. 2 External 5.25" bays and Slimline Optical Drive
- 9. 2 Internal NVMe connector to front removable M.2 carrier

## Overview





### **Rear View**

- 1. Choice of 90% Efficient Power Supplies:
  - Single 1125W @110V or 1450W @200V
  - Dual 1125W @110V or 1450W @200V (configurable in redundant mode or 2250W aggregate mode)
- 4. 6 SuperSpeed USB Type-A 5 Gbps signaling rate
- 5. 2 RJ-45 integrated LAN ports (1 GbE AMT, 1GbE)
- 6. 2 10GbE LAN ports (optional)
- 7. Integrated Rear Handle

### 2. Rear Power Button

3. Audio in/out

### **Form Factor**

Tower

### **Operating Systems**

#### Preinstalled:

- Windows 11 Pro 64 for Workstations<sup>2</sup>
- Windows 11 Pro for Workstations (preinstalled with Windows 10 Pro for Workstations Downgrade),2,3
- Ubuntu 22.04 LTS<sup>4</sup>
- HP Linux®-ready (minimal OS ready for customer OS installation)<sup>5</sup>

### License Only:

 Red Hat® Enterprise Linux® Desktop Workstation (includes paper license with 1 year support; no preinstalled OS)<sup>6</sup>

### Supported:

- Windows 11, version 22H2, 21H2<sup>2</sup>
- Windows 10, version 22H2, 21H2<sup>2</sup>
- Red Hat<sup>®</sup> Enterprise Linux<sup>®</sup> Workstation 8 & 9<sup>®</sup>



### Overview

- SUSE Linux® Enterprise Desktop 156
- Ubuntu 20.04 & 22.04 LTS<sup>5</sup>

### Web-supported only:

- Windows 11 Enterprise<sup>2,1</sup>
- Windows 10 Enterprise<sup>2,1</sup>
- <sup>1</sup> Windows Enterprise sold separately and requires that customer have an enterprise license from Microsoft.
- <sup>2</sup> Not all features are available in all editions or versions of Windows. Systems may require upgraded and/or separately purchased hardware, drivers, software or BIOS update to take full advantage of Windows functionality. Windows is automatically updated and enabled. High speed internet and Microsoft account required. ISP fees may apply and additional requirements may apply over time for updates. See <a href="http://www.windows.com">http://www.windows.com</a>.
- <sup>3</sup>This system is preinstalled with Windows 10 Pro software and also comes with a license for Windows 11 Pro software and provision for recovery software. You may only use one version of the Windows software at a time. Switching between versions will require you to uninstall one version and install the other version. You must back up all data (files, photos, etc.) before uninstalling and installing operating systems to avoid loss of your data.
- <sup>4</sup> Not all features are available in all editions or versions of Ubuntu. Systems may require upgraded and/or separately purchased hardware, drivers, software or BIOS to take full advantage of Ubuntu functionality. Ubuntu may be automatically updated. ISP fees may apply and additional requirements may apply over time for updates.
- <sup>5</sup>A certified preloaded version of Ubuntu® 20.04 LTS is available from HP for this platform. Not all features are available in all editions or versions of Ubuntu. Systems may require upgraded and/or separately purchased hardware, drivers, software or BIOS to take full advantage of Ubuntu functionality. Ubuntu may be automatically updated. ISP fees may apply, and additional requirements may apply over time for upgrades.
- For detailed Linux® OS/hardware support information, see: http://www.hp.com/support/linux hardware matrix

**NOTE:** Your product does not support Windows 8 or Windows 7. In accordance with Microsoft's support policy, HP does not support the Windows® 8 or Windows 7 operating system on products configured with Intel® and AMD® 7th generation and forward processors or provide any Windows® 8 or Windows 7 drivers on http://www.support.hp.com. A full list of HP products and the Windows 10 versions tested is available on the HP support website. https://support.hp.com/us-en/document/c05195282



### Overview

#### **Processors**

				Frequenc (GHz)	у			ory Speed (/s)	
Name <sup>1</sup>	Cores	Threads	Base Clock Speed	Intel® Turbo Boost Max Single-Core Frequency <sup>2</sup>	Intel® Turbo Boost Max Tech 3.0 Frequency²	Cache (MB)	1 DIMM per Channel	2 DIMM per Channel	TDP (W)
Intel® Xeon® W9-3495X	56	112	1.9	4.6	4.8	105	4800	4400	350
Intel® Xeon® W9-3475X	36	72	2.2	4.6	4.8	82.5	4800	4400	300
Intel® Xeon® W7-3465X	28	56	2.5	4.6	4.8	75	4800	4400	300
Intel® Xeon® W7-3455	24	48	2.5	4.6	4.8	67.5	4800	4400	270
Intel® Xeon® W7-3445	20	40	2.6	4.6	4.8	52.5	4800	4400	270
Intel® Xeon® W5-3435X	16	32	3.1	4.5	4.7	45	4800	4400	270
Intel® Xeon® W5-3433	16	32	2.0	4.0	4.2	45	4400	4400	220
Intel® Xeon® W5-3425	12	24	3.2	4.4	4.6	30	4800	4400	270
Intel® Xeon® W5-3423	12	24	2.0	4.0	4.2	30	4400	4400	220

### Notes:

- Xeon W-3400 processors all feature Intel<sup>®</sup> vPro<sup>®</sup> Technology<sup>3</sup>
- Xeon W-3400 processors all support Hyper-Threading
- Xeon W-3400 processors do not offer integrated graphics

<sup>1</sup> Multicore is designed to improve performance of certain software products. Not all customers or software applications will necessarily benefit from use of this technology. Performance and clock frequency will vary depending on application workload and your hardware and software configurations. Intel's numbering, branding and/or naming is not a measurement of higher performance.

<sup>2</sup> Intel Turbo Boost Max (ITBM) performance varies depending on hardware, software and overall system configuration. See http://www.intel.com/technology/turboboost for more information.

<sup>3</sup> Intel vPro® requires Windows 10 Pro 64 bit or higher, a vPro supported processor, vPro enabled chipset, vPro enabled wired LAN and/or Wi-Fi 6E WLAN and TPM 2.0. Some functionality requires additional 3rd party software in order to run. Features of vPro® Essentials and Enterprise vary. See http://intel.com/vpro

### Overview

**Color** Black **Convertibility** No

Expansion Slots
(see system board
section for more details)

•Slot 1: PCle x16 Gen5
•Slot 2: PCle x4 Gen5
•Slot 3: PCle x16 Gen5
•Slot 4: PCle x4 Gen4
•Slot 5: PCle x16 Gen4

•Slot 6: PCIe x8 Gen3 •Slot 7: PCIe x16 Gen4 •Slot 8: PCIe x4 Gen4

**Expansion Bays** 4 internal 3.5" bays (All 4 include acoustic dampening rail assemblies)

(see storage section for more details)

2 external 5.25" bays (175mm depth limit) 1 dedicated 9.5mm slim optical disk drive bay

Front I/O

Front I/O Premium: 2 SuperSpeed USB Type-C™ 20 Gbps signaling rate (USB Power Delivery 3.0), 2 SuperSpeed USB Type-A 5 Gbps signaling rate, 1 headphone/microphone combo, SD card reader

(optional). [left-most Type-A ports supports BC1.2 (Battery Charging)]

Front I/O Entry: 4 SuperSpeed USB Type-A 5 Gbps signaling rate, 1 headphone/microphone combo, SD

card reader (optional). [left-most Type-A ports supports BC1.2 (Battery Charging)]

Internal I/O [5] 3 Internal USB ports and 6 SATA ports

Rear I/O Audio in/out, 6 SuperSpeed USB Type-A 5 Gbps signaling rate, 2 RJ-45 integrated LAN ports (1 GbE AMT,

1 GbE)

Optional I/O 2 10GbE LAN ports

**On-board RAID Support** SATA RAID 0 Striped Array

SATA RAID 1 Mirrored Array SATA RAID 10 Striped/Mirrored SATA RAID 5 Parity Array

**Chassis Dimensions** 

(H x W x D)

Footprint: H: 17.5" [444.5mm] W: 8.5" [215.9mm]

D: 21.7" [551.2mm] (measured to the rear of service panel)

Maximum:

H: 17.5" [444.5mm] W: 8.5" [215.9mm]

D: 21.85" [555.2mm] (measured to the embossment for the rear chassis fans)

Packaged Dimensions H: 25" (636mm)

W: 13.1" (332mm) D: 28.9" (734mm)

**Palletization Profile** 4 units x 3 layers = 12 units per pallet

1200x1000x2034mm (pallet included)

**Rack Dimensions** 5U

**Weight** Exact weights depend upon configuration (System weight only).

Minimum: 22kg (48.9lbs.) Typical: 23.1kg (50.9lbs.) Maximum: 36kg (79.4lbs.)

**Temperature** Operating: 5° to 40°C (40° to 104°F)<sup>1</sup>

Non-operating: -40° to 60°C (-40° to 140°F)

140°C has been validated for configs up to a 300W CPU, 2x NVIDIA® RTX A4000 graphics cards, 8x64GB

RAM, 4x 2TB M.2 storage, 2x 2TB HDD storage, and 1125W full-height PSU

### Overview

**Humidity** Operating: 0perating: 10% to 85% RH, non-condensing, 35° C maximum wet bulb

Non-operating: 10% to 90%, non-condensing, 35° C maximum wet bulb

Maximum Altitude (non-pressurized)<sup>6</sup>

Operating: 3,048m (10,000ft) Non-operating: 9,144m (30,000ft)

NOTE: Above 1524 m (5,000 feet) altitude, maximum operating temperature is reduced by 1° C (1.8° F)

per 305 m (1,000 feet) elevation increase

**Power Supply** Choice of 80 Plus Gold (90% efficiency at 50% load)Power Supplies:

•Single 1125W @110V or 1450W @200V (Delta Efficiency Report)

Dual 1125W @110V or 1450W @200V (Delta Efficiency Report) (configurable in redundant mode or

2250W aggregate mode)

**NOTE:** not all configurations are supported on all power supplies. Configuration support depends on total system power budget and having sufficient number or type of PCIe supplemental power connectors. Confirm power supply and configuration support using configurator on hp.com.

• 1125W supports up to 600W of auxiliary graphics power (dependent on system configuration)

1450W supports up to 900W of auxiliary graphics power (dependent on system configuration)

• 2250W supports up to 1200W of auxiliary graphics power (dependent on system configuration)

**NOTE:** updating graphics after purchase may require additional power distribution cables and/or auxiliary graphics adapters to support the new graphics configuration.

Workstation ISV Certifications Chipset See the latest list of certifications at

http://www.hp.com/united-states/campaigns/workstations/partnerships.html

Intel® W790 chipset

Memory 16 DIMM slots, supporting up to 2TB RDIMMs, DDR5 4800 MT/s speed depending on the system

configuration

## **Supported Components**

Processors		Factory Configured	Option Kit	Option Kit Part Number	Support Notes
	Intel® Xeon® W-3400 processors				
	Intel® Xeon® W9-3495X	Υ	N		
	Intel® Xeon® W9-3475X	Υ	N		
	Intel® Xeon® W7-3465X	Υ	N		
	Intel® Xeon® W7-3455	Υ	N		
	Intel® Xeon® W7-3445	Υ	N		
	Intel® Xeon® W5-3435X	Υ	N		
	Intel® Xeon® W5-3433	Υ	N		
	Intel® Xeon® W5-3425	Υ	N		
	Intel® Xeon® W5-3423	Υ	N		

SATA Hard Drives	Factory Configured	Option Kit	Option Kit Part Number
1TB 7200RPM SATA 3.5in Enterprise HDD	Υ	Υ	WOR10AA
2TB 7200RPM SATA 3.5in Enterprise HDD	Υ	Υ	2Z274AA
4TB 7200RPM SATA 3.5in Enterprise HDD	Υ	Υ	K4T76AA/AT
8TB 7200RPM SATA 3.5in Enterprise HDD	Υ	Υ	2Z273AA
12TB 7200RPM SATA-6G 3.5in Enterprise HDD	Υ	Υ	5S461AA
1TB 7200RPM SATA 3.5" Enterprise HDD (not-made-in-China)	Υ	N	
2TB 7200RPM SATA 3.5in Enterprise HDD (not-made-in-China	) Y	N	

PCIe Solid State Drives		Factory Configured	Option Kit	Option Kit Part Number
	Z Turbo 512GB 2280 PCIe-4x4 TLC SSD	Υ	Υ	38T80AA
	Z Turbo 512GB 2280 PCIe-4x4 SED OPAL2 TLC M.2 SSD	Υ	Υ	38T81AA
	Z Turbo 512GB 2280 PCIe-4x4 TLC SSD (not-made-in-China)	Υ	N	
	Z Turbo 512GB 2280 PCIe-4x4 TLC Z8 Kit SSD	N	Υ	360H7AA
	Z Turbo 512GB 2280 PCIe-4x4 SED OPAL2 TLC M.2 Z8 Kit SSD	N	Υ	360H2AA
	Z Turbo 1TB 2280 PCIe-4x4 SED OPAL2 TLC M.2 SSD	Υ	Υ	38T76AA
	Z Turbo 1TB 2280 PCIe-4x4 TLC SSD	Υ	Υ	38T77AA
	Z Turbo 1TB 2280 PCIe-4x4 TLC SSD (not-made-in-China)	Υ	N	
	Z Turbo 1TB 2280 PCle-4x4 TLC Z8 Kit SSD	N	Υ	360H5AA
	Z Turbo 1TB 2280 PCIe-4x4 SED OPAL2 TLC M.2 Z8 Kit SSD	N	Υ	360H4AA
	Z Turbo 2TB 2280 PCIe-4x4 SED OPAL2 TLC M.2 SSD	Υ	Υ	38T79AA
	Z Turbo 2TB 2280 PCIe-4x4 TLC SSD	Υ	Υ	38T75AA
	Z Turbo 2TB 2280 PCIe-4x4 SED OPAL2 TLC M.2 Z8 Kit SSD	N	Υ	360H1AA
	Z Turbo 4TB 2280 PCIe-4x4 TLC M.2 SSD <sup>4</sup>	Υ	Υ	5S496AA/AT
	Z Turbo 4TB 2280 PCIe-4x4 SED OPAL2 TLC M.2 SSD4	Υ	Υ	5S497AA/AT
	Z Turbo 4TB 2280 PCIe-4x4 SED OPAL2 TLC M.2 Z8 Kit SSD <sup>4</sup>	N	Υ	5S4A0AA

## **Supported Components**

HP Z Turbo Drive Dual Pro			
HP Z Turbo Drive Dual Pro PCIe-4x4 NVMe Carrier <sup>1</sup>	Υ	Υ	56Q86AA
HP Z Turbo Drive Dual Pro 512GB TLC SSD	Υ	N	
HP Z Turbo Drive Dual Pro 1TB TLC SSD	Υ	N	
HP Z Turbo Drive Dual Pro 2TB TLC SSD	Υ	N	
HP Z Turbo Drive Dual Pro 4TB TLC SSD <sup>4</sup>	Υ	N	
Intel® Virtual RAID on CPU (Intel® VROC) for NVMe			
Intel VROC NVMe SSD Premium Ctlr Module <sup>2</sup>	N	Υ	3FJ81AA
Intel VROC NVMe SSD Standard Ctlr Module <sup>3</sup>	N	Υ	3FJ80AA

**Note 1:** Kit includes dual pro carrier and heatsink. Requires separate purchase of Z Turbo PCIe 4x4 M.2 SSD modules.

**Note 2:** Enables RAID 0, 1 & 10

.....

Note 3: Enables RAID 0, 1 & 10 plus RAID 5 with write hole closure options

Note 4: Available in June 2023

**NOTE:** Internal M.2 PCIe SSDs are installed using HP Personality Card (up to 2 Personality Cards per system). Each Personality Card can support two M.2 drives.

**NOTE:** For storage drives, GB = 1 billion bytes. TB = 1 trillion bytes. Actual formatted capacity is less. Up to 36GB of system disk (for Windows) is reserved for system recovery software.

Graphics		Factory Configured	Option Kit	Option Kit Part Number	Supported # of cards
<b>Graphics Cable</b>	HP DisplayPort to HDMI Adapter	Υ	Υ	2JA63AA	
Adapters	HP DisplayPort to DVI Adapter (Bulk 90)	N	Υ	FH973A6	
	HP DisplayPort to VGA Adapter	N	Υ	AS615AA/AT	
	HP DisplayPort to VGA Adapter	N	Υ	F7W97AA	
	HP miniDP-to-DP Adapter Cable (single)	Υ	Υ	2MY05AA	
	HP miniDP-to-DP Adapter Cable (2-pack)	Υ	N		
	HP miniDP-to-DP Adapter Cable (4-pack)	Υ	N		
	HP miniDP-to-DP Adapter Cable (8-pack)	Υ	N		
	HP miniDP-to-DP Adapter Cable (Bulk 12)	N	Υ	2KW87A6	
	HP Graphics Power Cable CPU-8p to CPU-8p <sup>2</sup>	N	Υ	6J6H7AA	
	HP Graphics Power Cable CPU-8p to x2 PCIe 8p(6+2) <sup>2</sup>	N	Υ	6J6H8AA	
	NVIDIA 3D Stereo Bracket	N	Υ	KOA25AA	
Ultra High-End	NVIDIA® RTX 6000 Ada 48GB	Υ	Υ	79C23AA/AT	4
Graphics	NVIDIA® RTX A6000 48GB	Υ	Υ	2S6U3AA/AT	4
	AMD Radeon Pro W6800 32 GB	Υ	Υ	340K7AA	2
	NVIDIA® RTX A5000 24GB	Υ	Υ	20X23AA/AT	4
	NVIDIA® Quadro® Sync II	N	Υ	1WT20AA	
<b>High-End Graphics</b>	NVIDIA® RTX A4500 20GB	Υ	Υ	5S458AA/AT	4
	NVIDIA® RTX A4000 16GB*	Υ	Υ	20X24AA/AT	4
	NVIDIA® Long-Life RTX A4000E 16GB¹,*	Υ	Υ	6H7J7AA/AT	4
Midrange Graphics	NVIDIA® RTX A2000 12GB	Υ	Υ	5Z7D9AA/AT	4

## **Supported Components**

	NVIDIA® Long-Life RTX A2000E 12GB	Υ	N		4
	NVIDIA® T1000 8GB	Υ	Υ	5Z7D8AA/AT	6
	NVIDIA® Long-Life T1000E 8GB	Υ	Υ	6V9V4AA/AT	6
	AMD® Radeon™ Pro W6600 8GB	Υ	Υ	340K5AA	3
<b>Entry Graphics</b>	NVIDIA® T400 4GB	Υ	Υ	5Z7EOAA/AT	4
	AMD® Radeon™ RX 6400 4GB	Υ	Υ	6Q3U4AA/AT	1
	NVIDIA T1000 4GB	Υ	Υ	20X22AA/AT	4
	Intel Arc Pro A40 6GB	Υ	Υ	6E3Y8AA	1

<sup>\*</sup>Only supported with full-height 1x 1125W PSU or 1x 1450W PSU. Cannot configure with half-height 2x PSU configurations.

Note 1: available in June 2023

Note 2: Required for select graphics configurations.

Memory		Factory Configured	Option Kit	Option Kit Part Number	Support Notes
	16GB (1x16GB) DDR5 4800 DIMM ECC REG Memory (not-made-in-China)	Υ	N		
	32GB (2x16GB) DDR5 4800 DIMM ECC REG Memory	Υ	N		
	32GB (2x16GB) DDR5 4800 DIMM ECC REG Memory (not-made-in-China)	Υ	N		
	64GB (4x16GB) DDR5 4800 DIMM ECC REG Memory	Υ	N		
	64GB (4x16GB) DDR5 4800 DIMM ECC REG Memory (not-made-in-China)	Υ	N		
	64GB (2x32GB) DDR5 4800 DIMM ECC REG Memory	Υ	N		
	96GB (6x16GB) DDR5 4800 DIMM ECC REG Memory	Υ	N		
	128GB (8x16GB) DDR5 4800 DIMM ECC REG Memory	Υ	N		
	128GB (4x32GB) DDR5 4800 DIMM ECC REG Memory	Υ	N		
	192GB (6x32GB) DDR5 4800 DIMM ECC REG Memory	Υ	N		
	256GB (16x16GB) DDR5 4800 DIMM ECC REG Memory	Υ	N		
	256GB (8x32GB) DDR5 4800 DIMM ECC REG Memory	Υ	N		
	256GB (4x64GB) DDR5 4800 DIMM ECC REG Memory	Υ	N		
	256GB (2x128GB) DDR5 4800 DIMM ECC REG Memory	Υ	N		1
	512GB (16x32GB) DDR5 4800 DIMM ECC REG Memory	Υ	N		
	512GB (8x64GB) DDR5 4800 DIMM ECC REG Memory	Υ	N		
	512GB (4x128GB) DDR5 4800 DIMM ECC REG Memory	Υ	N		1
	1TB (16x64GB) DDR5 4800 DIMM ECC REG Memory	Υ	N		
	1TB (8x128GB) DDR5 4800 DIMM ECC REG Memory	Υ	N		1
	2TB (16x128GB) DDR5 4800 DIMM ECC REG Memory	Υ	N		1
	After Market Options				
	16GB (1x16GB) DDR5 4800 DIMM ECC REG Memory	Υ	Υ	340K1AA	
	32GB DDR5 (1x32GB) 4800 DIMM ECC REG Memory	N	Υ	340K2AA	
	64GB DDR5 (1x64GB) 4800 DIMM ECC REG Memory	N	Υ	340K3AA	
	128GB DDR5 (1x128GB) 4800 DIMM ECC REG Memory	N	Υ	69D46AA	1



## **Supported Components**

Note 1: available in June 2023

**NOTE:** When configuring the system with 2 DIMMS per channel (DPC), max memory speed will decrease from 4800MHz to 4400MHz.



## **Supported Components**

Multimedia and Audio Devices		Factory Configured	Option Kit	Option Kit Part Number
	HyperX Cloud Mix Wireless Gaming Headset	N	Υ	4P5K9AA
	HyperX Cloud Core Gaming Headset	N	Υ	4P4F2AA
	HyperX Cloud Flight Wireless Gaming Headset	N	Υ	4P5L4AA
	HyperX Cloud Stinger Core Gaming Headset	N	Υ	4P4F4AA
	HyperX SoloCast - USB Microphone	N	Υ	4P5P8AA
	Integrated Realtek ALC3205-CG Audio	Υ	N	

Optical and
Removable
Storage

	Factory Configured	Option Kit	Option Kit Part Number
HP CRU QX448 Removable with 185mm Cable (Qty 2) Frame/Carrier <sup>1, 4</sup>	Υ	Υ	5B0U6AA
HP DX175 Removable HDD Frame/Carrier <sup>2, 4</sup>	Υ	Υ	1ZX71AA
HP DX175 Removable HDD Spare Carrier <sup>2, 4</sup>	N	Υ	1ZX72AA
HP CRU Secure High Performance Storage Module with 2TB M.2 SSD <sup>3</sup>	Υ	Υ	56Q87AA
HP CRU Secure High Performance Storage Module with 1TB M.2 SSD <sup>3</sup>	Υ	Υ	56Q88AA
HP CRU Secure High Performance Storage Module with 512GB M.2 SSD <sup>3</sup>	Υ	Υ	56Q89AA
HP 9.5mm Slim DVD-ROM Drive	Υ	Υ	K3R63AA
HP 9.5mm Slim BDXL Blu-Ray Writer Drive	Υ	Υ	K3R65AA
HP 9.5mm Slim SuperMulti DVD Writer	Υ	Υ	K3R64AA

Note 1: Requires separate purchase of HP CRU Secure High Performance Storage (SHIPS) Module(s).

Note 2: Only supports 4TB or lower capacity HDDs.

**Note 3:** HP CRU SHIPS Module Kit contains select M.2 SSD for install into a factory configured or after market option front removeable storage carrier (HP CRU QX428 Frame/Carrier).

Note 4: available in June 2023

# Networking and Communications

	Factory Configured	Option Kit	Option Kit Part Number
HP Dual Port 10GbE NIC G2	Υ	Υ	360K6AA
Intel® X550 10GBASE-T Dual Port NIC	Υ	Υ	1QL46AA
Intel® I225-T1 Single Port 2.5GbE PCIe NIC	Υ	Υ	406L9AA
Intel® Ethernet I350-T4 4-Port 1Gb NIC	N	Υ	W8X25AA
Allied Telesis AT-2914SX/LC-901 1GB LC Fiber NIC	Υ	Υ	1C7Q2AA
Allied Telesis AT-2911T/2-901 Dual Port 1GbE NIC	Υ	Υ	6E3Y9AA/AT
NVIDIA® Mellanox® ConnectX-6 DX Dual Port 10/25GbE SFP28 NIC	Υ	Υ	436M8AA
Intel AX210 Wi-Fi 6E non-vPro + Bluetooth® 5.2 with External Antenna WLAN	Υ	Υ	340L7AA

**Note1:** 3<sup>rd</sup> party transceivers sold separately. You must have a transceiver installed to connect this card to a network.



## **Supported Components**

Racking and		Factory		Option Kit	
Physical Security		Configured	Option Kit	Part Number	
	HP Z640/Z840/Z8 G4 Rail Rack Kit	N	Υ	2FZ77AA/AT	
	HP Z8 Rack Rail Upgrade Kit	N	Υ	2FZ76AA/AT	

Input Devices		Factory Configured	Option Kit	Option Kit Part Number
	HP 320K Wired Keyboard	Υ	Υ	9SR37AA/ET/UT
	HP 125 Wired Keyboard	Υ	Υ	266C9AA/ET/UT
	HP 975 USB+BT Dual-Mode Wireless Keyboard	N	Υ	3Z726AA/ET/UT
	HP 455 Programmable Wireless Keyboard	N	Υ	4R177AA/ET/UT/A6
	HP Wired Desktop 320MK Mouse and Keyboard	N	Υ	9SR36AA/ET/UT
	HP 655 Wireless Keyboard and Mouse Combo	N	Υ	4R009AA/ET/UT/A6
	HP Wired 320M Mouse	Υ	Υ	9VA80AA/ET/UT
	HP Creator 935 Black Wireless Mouse	N	Υ	1D0K8AA/ET/UT
	HP 128 LSR Wired Mouse	Υ	Υ	265D9AA/ET/UT
	HP 125 Wired Mouse	N	Υ	265A9AA/ET/UT
	HP Business Slim Smartcard Kevboard	Υ	Υ	Z9H48AA/AT

**NOTE:** Keyboard and Mouse are optional or add on features.

Other Hardware		Factory Configured	Option Kit	Option Kit Part Number
	HP Dual Thunderbolt4 PCIe x4 Low Profile Card	Υ	Υ	340L1AA
	HP Type-C SuperSpeed USB 20Gbps Front IO v2 Premium Module	Υ	Υ	38T92AA
	1125/1450W Z8 Fury EPA90 Redundant Power Supply	Υ	Υ	6E3Z5AA
	HP Internal Serial+PS/2 Port	Υ	Υ	56Q78AA
	HP USB 2.0 Type-A Port Adapter Kit <sup>4</sup>	Υ	Υ	79C24AA
	HP SD Card Reader Zx G4	Υ	Υ	2VK54AA
	HP 2.5in HDD/SSD 2-in-1 Optical Bay Bracket	N	Υ	K4T74AA
	HP 2.5in to 3.5in HDD Adapter Kit	N	Υ	J5T63AA/A6
	HP Optical Bay HDD Mounting Bracket <sup>3</sup>	N	Υ	NQ099AA
	HP C13 1.83m Power Cord Kit (halogen-free)	Υ	N	
	HP C13 1.83m Power Cord Kit	Υ	Υ	6Z1T9AA

**Note 3:** NQ099AA HP Optical Bay HDD Mounting Bracket is required as a separate purchase for HDD option kits installed into an external bay.

**Note 4:** The USB 2.0 Type-A Port Adapter Kit has a single USB 2.0 type A connector.

Software		Factory Configured	Option Kit	Support Notes
	HP Anyware	Υ	N	



## **Supported Components**

HP Performance Advisor	Υ	N	1
HP PC Hardware Diagnostics UEFI (Windows OS only)	Υ	N	2
HP PC Hardware Diagnostics Windows	Υ	N	
HP Wolf Security	Υ	N	3
HP Notifications	Υ	N	
HP Desktop Support Utility	Υ	N	
HP Documentation	Υ	N	
myHP	Υ	N	
HP Easy Clean	Υ	N	
Kingsoft WPS Office	Υ	N	4
Z by HP Data Science Stack Manager	Υ	N	5, 6
WSL2/Ubuntu Data Science Stack	Υ	N	5
HP Image Assistant	N	N	
HP Support Assistant	N	N	
HP Smart Health	N	N	

Note 1: Supported with Windows only. Also available as a free download from

http://www.hp.com/go/performanceadvisor

Note 2: Windows OS only Note 3: Not available in Russia Note 4: Not available in China

Note 5: Only available with NVIDIA® graphics

Note 6: Only available with Ubuntu

### Operating Systems Windows 11 Pro for Workstations<sup>1,2</sup>

Windows 11 Pro for Workstations (preinstalled with Windows 10 Pro for Workstations Downgrade) 1,2,3
Ubuntu 22.04 LTS<sup>4</sup>
HP Linux®-ready

**NOTE:** Your product does not support Windows 8 or Windows 7. In accordance with Microsoft's support policy, HP does not support the Windows® 8 or Windows 7 operating system on products configured with Intel® and AMD® 7th generation and forward processors or provide any Windows® 8 or Windows 7 drivers on



<sup>&</sup>lt;sup>1</sup> Windows Enterprise sold separately and requires that customer have an enterprise license from Microsoft.

<sup>&</sup>lt;sup>2</sup> Not all features are available in all editions or versions of Windows. Systems may require upgraded and/or separately purchased hardware, drivers, software or BIOS update to take full advantage of Windows functionality. Windows is automatically updated and enabled. High speed internet and Microsoft account required. ISP fees may apply and additional requirements may apply over time for updates. See <a href="http://www.windows.com">http://www.windows.com</a>.

<sup>&</sup>lt;sup>3</sup>This system is preinstalled with Windows 10 Pro software and also comes with a license for Windows 11 Pro software and provision for recovery software. You may only use one version of the Windows software at a time. Switching between versions will require you to uninstall one version and install the other version. You must back up all data (files, photos, etc.) before uninstalling and installing operating systems to avoid loss of your data.

<sup>&</sup>lt;sup>4</sup> Not all features are available in all editions or versions of Ubuntu. Systems may require upgraded and/or separately purchased hardware, drivers, software or BIOS to take full advantage of Ubuntu functionality. Ubuntu may be automatically updated. ISP fees may apply and additional requirements may apply over time for updates.

## **Supported Components**

http://www.support.hp.com. A full list of HP products and the Windows 10 versions tested is available on the HP support website. https://support.hp.com/us-en/document/c05195282



## **Supported Components**

#### **HP BIOS**

Key features of the HP BIOS include:

- Deployment and manageability HP BIOS provides several technologies that help integrate
  the HP Z8 Fury G5 Workstation into the enterprise, such as PXE, remote recovery, remote
  configuration, remote control, and BIOS (F10) Setup support for 15 languages.
- Network firmware updates –Update your BIOS via the cloud or standardize on a BIOS version hosted on an Enterprise network.
- Stability HP BIOS supports the HP stable product roadmap by releasing only critical BIOS changes to the factory and advanced change notification.
- Class 3 UEFI specification version 2.7
- Absolute Persistence agent For tracking and tracing services, available in select countries, separate software and purchase of a subscription is required.
- Thermal and power management The HP BIOS provides and enables thermal and power management technologies so component temperatures are managed for high reliability and to assist in operating the HP Workstation computer in any enterprise environment.
- Acoustic performance Industry leading acoustic emissions across the range of operating conditions.
- Serviceability HP BIOS provides diagnostic and detailed service information.
- Upgrades and recovery HP BIOS provides numerous ways to upgrade HP Workstation computers, including BIOS updates from within Windows (HP Firmware Update and Recovery), Capsule update, HP Client Manager, and fail-safe recovery. In addition, the HP BIOS Configuration Utility enables replication of BIOS settings within Windows while the Replicated Setup feature provides the same capability within BIOS (F10) Setup. The BIOS Configuration Utility is available from the HP support website.
- HP BIOS uses PKI signing of the BIOS for trusted BIOS upgrades and recovery. Additional HP BIOS Features:
  - Power-On password Helps prevent an unauthorized user from powering on the system.
  - Administrator password Also known as the BIOS Setup password, this helps prevent unauthorized changes to the system configuration. If the administrator password is not known, the BIOS cannot be updated and changes cannot be made to BIOS settings using BIOS Setup or under the OS.
  - S4/S5 Maximum Power Savings setting supports EU Lot6 requirement and allows the computer to power down below 0.5W in S4/S5 (when turned off). When S4/S5 Maximum Power Savings feature is enabled below features are turned off:
    - Power to expansion connectors / slots
    - Most Wake events other than power buttons and WOL (Wake on LAN supported by embedded Lan controller under S4/S5 Maximum Power Saving Enabled)
    - · USB charging ports

#### HP Sure Start Gen7

- BIOS Integrity checking Sure Start protection ensures that only trusted BIOS code is
  executed and not rootkits, viruses and malware. Verification is done upon boot up, shutdown
  and while the system is on.
- Sure Start is set by default to automatically repair the BIOS if corrupted or compromised but is
  policy driven for better manageability. Start is set by default to automatically repair the BIOS
  if corrupted or compromised but is policy driven for better manageability.
- Protecting beyond BIOS Integrity checking and repair is extended to other data that should be protected such as network configuration parameters, platform specific information (i.e. system IDs), secure boot credentials, and other code the system needs to boot.
- Audit enabled System Audit via Sure Start Event Logs capture data such as incident, repair date and time for troubleshooting and investigating.



## **Supported Components**

### SOFTWARE COMPONENTS AND APPLICATIONS WITH WINDOWS

#### BIOS

HP BIOSphere Gen6<sup>13</sup>
HP DriveLock & Automatic DriveLock
BIOS Update via Network
Master Boot Record Security
Power On Authentication
Absolute Persistence Module<sup>23</sup>
Pre-boot Authentication
HP Wireless Wakeup

### Software

HP Desktop Support Utility HP Performance Advisor<sup>1</sup> HP Privacy Settings HP Notifications myHP

### **Manageability Features**

HP Driver Packs<sup>2</sup>
HP System Software Manager (SSM)
HP BIOS Config Utility (BCU)
HP Client Catalog
HP Manageability Integration Kit Gen6<sup>3</sup>

### **Client Security Software**

HP Wolf Security (Including HP Sure Click & HP Sure Sense)<sup>22</sup>
HP Pro Wolf Security (Including Credential Manager)<sup>18</sup>
HP Client Security Manager Gen 7<sup>4</sup>
HP Sure Run<sup>9</sup>
HP Sure Recover<sup>10</sup>
HP Power On Authentication
Microsoft Defender<sup>7</sup>

### **Security Management**

HP Security Update Service (SUS)
Secure Erase<sup>16</sup>
TPM 2.0 Embedded Security Chip(Common Criteria EAL4+ Certified)<sup>24</sup>
SATA port disablement (viaBIOS)
Serial, USB enable/disable (viaBIOS)
Power-on password (viaBIOS)
Setup password (viaBIOS)
Support for chassis padlocks and cable lock devices
Integrated hood sensor0
HP Sure Start Gen48

<sup>1</sup> HP Performance Advisor Software - HP Performance Advisor is ready to help you get the most out of your HP Workstation from day one—and every day after. Learn more or download at: http://hp.com/PerformanceAdvisor

<sup>3</sup> HP Manageability Integration Kit can be downloaded from http://www8.hp.com/us/en/ads/clientmanagement/overview.html

<sup>4</sup> HP Client Security Manager Gen7 requires Windows and is available on the select HP PCs.



<sup>&</sup>lt;sup>2</sup> HP Driver Packs not preinstalled, however available for download at http://www.hp.com/go/clientmanagement.

## **Supported Components**

- <sup>7</sup> Microsoft Defender Opt in and internet connection required for updates.
- <sup>8</sup> HP Sure Start Gen 7 is available on select HP PCs and workstations. See product specifications for availability.
- <sup>9</sup> HP Sure Run Gen5 is available on select Windows 11 based HP Pro, Elite and Workstation PCs with select Intel® or AMD processors
- <sup>10</sup> HP Sure Recover Gen4 is available on select HP PCs and requires Windows 10 and an open network connection. You must back up important files, data, photos, videos, etc. before using HP Sure Recover to avoid loss of data. Network based recovery using Wi-Fi is only available on PCs with Intel Wi-Fi Module
- 13 HP BIOSphere Gen6 features may vary depending on the platform and configurations.
- <sup>16</sup> Secure Erase For the methods outlined in the National Institute of Standards and Technology Special Publication 800-88 "Clear" sanitation method. HP Secure Erase does not support platforms with Intel® Optane.
- <sup>18</sup> HP Wolf Pro Security Edition is available preloaded on select SKUs and, depending on the HP product purchased, includes a paid 1-year or 3-year license. The HP Wolf Pro Security Edition software is licensed under the license terms of the HP Wolf Security Software End-User license Agreement (EULA) that can be found at: https://support.hp.com/us-en/document/ish\_3875769-3873014-16 as that EULA is modified by the following: "7. Term. Unless otherwise terminated earlier pursuant to the terms contained in this EULA, the license for the HP Wolf Pro Security Edition (HP Sure Sense Pro and HP Sure Click Pro) is effective upon activation and will continue for either a twelve (12) month or thirty-six (36) month license term ("Initial Term"). At the end of the Initial Term you may either (a) purchase a renewal license for the HP Wolf Pro Security Edition from HP.com, HP Sales or an HP Channel Partner, or (b) continue using the standard versions of HP Sure Click and HP Sure Sense at no additional cost with no future software updates or HP Support.
- <sup>22</sup> HP Wolf Security for Business requires Windows 10 or higher, includes various HP security features and is available on HP Pro, Elite, RPOS and Workstation products. See product details for included security features
- <sup>23</sup> Absolute agent is shipped turned off, and will be activated when customers activate a purchased subscription. Subscriptions can be purchased for terms ranging multiple years. Service is limited, check with Absolute for availability outside the U.S. The Absolute Recovery Guarantee is a limited warranty. Certain conditions apply. For full details visit: http://www.absolute.com/company/legal/agreements/computrace-agreement. Data Delete is an optional service provided by Absolute Software. If utilized, the Recovery Guarantee is null and void. In order to use the Data Delete service, customers must first sign a Pre-Authorization Agreement and either obtain a PIN or purchase one or more RSA SecurID tokens from Absolute Software.
- <sup>24</sup> Firmware TPM is version 15.21. Hardware TPM is v2.0.



## **System Technical Specifications**

## **System Board**

**System Board Form** 

Approximately 416.56 x 373.38 mm (16.4 x 14.7 inches)

**Factor** 

**Processor Socket** Single LGA-4677 **CPU Bus Speed** DMI Gen4 x 8 lanes

Chipset Intel W790 Alder Lake – WS PCH

Super I/O Controller Nuvoton SIO21

Memory Expansion Slots 16 DDR5 RDIMM memory slots

Memory Type Supported DDR5, RDIMM (Registered) ECC, RDIMMs and 3DS RDIMMs

Memory Modes Non-Interleaving for single channel. Interleaving when multiple channels are populated

Memory Speed Supported 4800MT/s for 1DPC and 4400MHz for 2DPC; DDR5

Memory Protection ECC on data

Maximum Memory 2TB

**Memory Configuration** 16GB, 32GB, 64GB RDIMMs and 128GB 3DS RDIMM.

(Supported) RDIMMs and 3DS RDIMMs cannot be mixed in the same system. 64GB RDIMMs cannot be mixed with

any other module capacities in the same system.

NVDIMM Memory No

**PCI Express Connectors** Standard PCIe Slots

• 2 PCI Express Gen5 slot x16 mechanical/ x16 electrical (full height, full length)

• 1 PCI Express Gen5 slot x4 mechanical/ x4 electrical (full height, full length)

• 2 PCI Express Gen4 slot x16 mechanical/ x16 electrical (full height, full length)

• 2 PCI Express Gen4 slot x4 mechanical/ x4 electrical (full height, full length)

• 1 PCI Express Gen3 slot x8 mechanical/ x8 electrical (full height, full length)

### Personality Slots:

• 2 PCI Express Gen4 slot x8 mechanical/ x8 electrical (full height, half length) (supports two x4 M.2 devices per personality slot)

### Other PCIe Connections

• 2 Front NVMe Storage (SlimSAS PCIe Gen4 x8) (each PCIe connection supports two x4 M.2 devices for a total system support of four x4 M.2 devices via 0X448)

• 1 10GbE (PCIe Gen3 x4)

Supported Drive Interfaces SATA Number of SATA ports: 6

Intel® SATA controller: primary SATA

Integrated RAID On-board RAID Support

Intel® VROC® SATA RAID 0, 1, 5, and 10 supported on Windows 10 and

11, RHEL 8.6 and later, SLE 15 SP4 and later

Intel® VROC® NVMe RAID 0, 1, 5, and 10 supported with presence of appropriate VROC upgrade module (after-market kits) on Windows 10

and 11, RHEL 8.6 and later, SLE 15 SP4 and later

Factory Configured RAID: None

**Integrated Graphics** No

**Network Controller** Intel WGI210LAT and WGI219LM.

WGI219LM LOM provides Management capabilities: WOL, PXE 2.1,

DASH 1.1 and AMT

External SATA (eSATA) No

Serial 1 internal header (requires optional Serial Port Adapter Kit)

**2nd Serial** No

## **System Technical Specifications**

	<b>HD Integrated Audio</b>	Yes	
IISB Connector(s)	Front	Front I/O Ent	

Front I/O Entry:

4 USB 3.1 Gen1 Type-A (left-most port supports Battery Charging 1.2)

Front I/O Premium:

2x USB 3.2 Gen2x2 Type-C™ (Power Delivery 3.0)

2x USB 3.1 Gen1 Type-A (left-most port supports Battery Charging

1.2)

• USB Type-C Ports provide 3 Amps @ 5 Volts

• Charging USB Type-A port provides 1.5 Amps @ 5 Volts • Standard USB Type-A Ports provide 900mA @ 5 Volts

Rear 4x USB 3.1 Gen1 Type-A with USB hub and 2x USB 3.2 Gen 1 Type-A

without hub.

Internal 1 USB 3.2 Gen1 header, with a single 12-pin shrouded connector. This

header supports a USB Media Card reader.

1 USB 2.0 single port header 1 USB 2.0 dual port header

Flash ROM Yes **CPU Fan Header** Yes

**Memory Fan Header** Yes (dual header)

Chassis Fan Header 3 front, one rear and one Aux Fan Header (dual)

Front PCI Fan Header Yes (connects to AUX fan header)

Front Control Yes

Panel/Speaker Header

**Integrated Trusted** 

CMOS Battery Holder -Yes

Lithium

Integrated TPM 2.0.

Convertible to FIPS 140-2 Certified Mode through firmware v15.21. **Platform Module** 

The TPM module is disabled where restricted by law.

**Power Supply Headers** Yes Power Switch, Power LED Yes & Hard Drive LED Header **Clear Password Jumper** Yes

**Keyboard/Mouse** USB and PS/2 (option)

<sup>1</sup>Maximum memory capacities assume 64-bit operating systems, such as Genuine Windows® 11 Professional 64 bit, Red Hat Linux 64-bit.

<sup>2</sup>M.2 storage supports compatible devices up to 80mm



## **System Technical Specifications**

System Configuratio	ns							
Example Configuration	Processor Info	Intel® Xeon® w5-3423 2.1GHz 12C 220W						
<b>‡1</b>	Memory Info	64GB DDR5 (4	1x16GB) RegR <i>F</i>	λM				
	Graphics Info	1x NVIDIA® A2000						
	Disks/Optical/Floppy	1x 4TB Internal M.2 SSD + 1x DVDRW SATA						
	PSU	1x 1125W Ful	ll Height					
	Other	N/A						
Energy Consumption		115	VAC	230	VAC	100	VAC	
(Watts)		LAN Enabled	LAN Disabled	LAN Enabled	LAN Disabled	LAN Enabled	LAN Disabled	
	Windows Idle (S0)	118.527	116.568	118.754	116.635	118.445	116.415	
	Windows Busy Typ (S0)	315	5.78	310	0.87	313	3.42	
	Windows Busy Max (S0)	346	5.73	342	2.51	345	5.88	
	Sleep (S3)	5.196	5.193	5.201	5.195	5.192	5.187	
	Off (S5)	1.591	1.578	1.593	1.579	1.587	1.575	
	Zero Power Mode (EuP)	0.1	186	0.2	252	0.1	185	
				1		1		
leat Dissipation			VAC	230 VAC			VAC	
(Btu/hr)		LAN Enabled	LAN Disabled	LAN Enabled	LAN Disabled	LAN Enabled	LAN Disabled	
	Windows Idle (S0)	404.414	397.73	405.188	397.958	404.134	397.207	
	Windows Busy Typ (S0)	1077.441		1060	0.688	1069	9.389	
	Windows Busy Max (S0)	1183.043		1168.644		1180.143		
	Sleep (S3)	17.728	17.718	17.745	17.725	17.715	17.698	
	Off (S5)	5.428	5.384	5.453	5.387	5.414	5.373	
	Zero Power Mode (EuP)	0.6	534	0.8	859 0.631			
Example Configuration	Processor Info	Intel® Xeon® v	w5-3435X 3.10	GHz 16C 270W				
<b>#2</b>	Memory Info	64GB DDR5 (4	1x16GB) RegRA	λM				
	Graphics Info	1x NVIDIA® Qu	uadro A4000					
	Disks/Optical/Floppy	1x 1TB Intern	al SATA HDD +	2x 4TB Intern	al M.2 SSD + 1	OVDRW SATA		
	PSU	1x 1125W Ful	ll Height					
	Other	N/A						
Energy Consumption		115	VAC	230	VAC	100	VAC	
(Watts)		LAN Enabled	LAN Disabled	LAN Enabled	LAN Disabled	LAN Enabled	LAN Disabled	
	Windows Idle (S0)	123.644	121.267	123.845	121.486	123.241	120.891	
	Windows Busy Typ (S0)	473	3.23	469	9.61	472	2.28	
	Windows Busy Max (S0)	<del>-</del>	5.31	1	3.24		1.81	
	Sleep (S3)	5.24	5.177	5.325	5.197	5.185	5.114	
	Off (S5)	1.613	1.597	1.618	1.603	1.604	1.582	
	Zero Power Mode (EuP)	+	186		259	1	186	
			1/46					
		115	VAC	230	VAC	100	VAC	



## **System Technical Specifications**

Heat Dissipation		LAN Enabled	LAN Disabled	LAN Enabled	LAN Disabled	LAN Enabled	LAN Disabled	
	Windows Idle (S0)	421.873		413.763		422.559		
	Windows Busy Typ (S0)	1614	1.661	1602.309		1611.4194		
(Btu/hr)	Windows Busy Max (S0)	1689.997		1665.875		1678.056		
	Sleep (S3)	17.879	17.664	18.168	17.732	17.691	17.448	
	Off (S5)	5.503	5.448	5.521	5.469	5.473	5.397	
	Zero Power Mode (EuP)	0.634		0.883		0.634		
Example Configuration	Processor Info	Intel® Xeon® v	w7-3455 2.5Gl	lz 24C 270W				
#3	Memory Info	256GB DDR5	(16x16GB) Reg	RAM				
	Graphics Info	2x NVIDIA® Quadro A4000						
	Disks/Optical/Floppy	2x 1TB Intern	al SATA HDD +	2x 4TB Interna	al M.2 SSD + 1>	DVDRW SATA		
	PSU	2x 1125W Red	dundant					
	Other	N/A						

Energy Consumption (Watts)		115 VAC		230 VAC		100 VAC	
		LAN Enabled	LAN Disabled	LAN Enabled	LAN Disabled	LAN Enabled	LAN Disabled
	Windows Idle (S0)	161.93		158.45		162.05	
	Windows Busy Typ (S0)	547.49		538.57		543.44	
	Windows Busy Max (S0)	688.541		670.132		694.74	
	Sleep (S3)	7.231	7.013	7.235	7.018	7.224	7.009
	Off (S5)	2.622	2.285	2.635	2.289	2.587	2.267
	Zero Power Mode (EuP)	0.236		0.291		0.235	

Heat Dissipation		115 VAC		230 VAC		100 VAC	
(Btu/hr)		LAN Enabled	LAN Disabled	LAN Enabled	LAN Disabled	LAN Enabled	LAN Disabled
	Windows Idle (S0)	552.506		540.631		552.915	
	Windows Busy Typ (S0)	1868.035		1837.601		1854.217	
	Windows Busy Max (S0)	2349.301		2286.491		2370.452	
	Sleep (S3)	24.672	23.928	24.685	23.945	24.648	23.914
	Off (S5)	8.946	7.796	8.991	7.810	8.827	7.735
	Zero Power Mode (EuP)	0.805		0.992		0.801	

Example Configuration	Processor Info	Intel Xeon w7-3465X 2.5GHz 28C 300W
#4	Memory Info	512GB DDR5 (16x32GB) RegRAM
	Graphics Info	2x NVIDIA® Quadro A6000
	Disks/Optical/Floppy	4x 4TB Internal SATA HDD + 2x 4TB Internal M.2 SSD + 1x DVDRW SATA
	PSU	2x 1125W Half Height (Aggregate)
	Other	N/A

<b>Energy Consumption</b>		115 VAC		230 VAC		100 VAC	
(Watts)		LAN Enabled	LAN Disabled	LAN Enabled	LAN Disabled	LAN Enabled	LAN Disabled
	Windows Idle (S0)	185.683		182.315		186.023	



## **System Technical Specifications**

Windows Busy Typ (S0)	802.106		792.69		800.97	
Windows Busy Max (S0)	1093.001		1067.263		1092.547	
Sleep (S3)	7.704	7.028	7.725	7.103	7.686	6.997
Off (S5)	2.678	2.546	2.682	2.551	2.666	2.535
Zero Power Mode (EuP)	0.233		0.290		0.231	

<b>Heat Dissipation</b>		115 VAC		230 VAC		100 VAC	
(Btu/hr)		LAN Enabled	LAN Disabled	LAN Enabled	LAN Disabled	LAN Enabled	LAN Disabled
	Windows Idle (S0)	633	.550	622	.058	634	.710
	Windows Busy Typ (S0)	2736	36.786 2704.658		2732.909		
	Windows Busy Max (S0)	3729.319		3641	1.501	372	7.77
	Sleep (S3)	26.286	23.979	26.357	24.235	26.224	23.873
	Off (S5)	9.137	8.686	9.151	8.704	9096	8.649
	Zero Power Mode (EuP)	0.794		0.989		0.788	

Example Configuration #5	Processor Info	Intel Xeon w9-3495X 1.9GHz 56C 350W
	Memory Info	1024GB DDR5 (16x64GB) RegRAM
	Graphics Info	4x NVIDIA® Quadro A6000
	Disks/Optical/Floppy	4x 4TB Internal M.2 + 4x 4TB External M.2 + 1x DVDRW SATA
	PSU	2x 1125W Half Height (Aggregate)
	Other	N/A

<b>Energy Consumption</b>		115 VAC		230 VAC		100 VAC	
(Watts)		LAN Enabled	LAN Disabled	LAN Enabled	LAN Disabled	LAN Enabled	LAN Disabled
	Windows Idle (S0)	398.352		390.385		399.87	
	Windows Busy Typ (S0)	932	2.35	918	3.74	933	.412
	Windows Busy Max (S0)	TE	3D	TE	BD	TE	3D
	Sleep (S3)	18.478	18.354	18.641	18.335	18.335	18.284
	Off (S5)	2.261	2.156	2.312	2.174	2.268	2.155
	Zero Power Mode (EuP) 0.230		0.2	291	0.2	231	

Heat Dissipation		115 VAC		230 VAC		100 VAC	
(Btu/hr)		LAN Enabled	LAN Disabled	LAN Enabled	LAN Disabled	LAN Enabled	LAN Disabled
	Windows Idle (S0)	1359.177		1331.993		1364.356	
	Windows Busy Typ (S0)	3181	81.178 3134.741		1.741	3184.801	
	Windows Busy Max (S0)	TBD		TE	3D	TE	3D
	Sleep (S3)	63.047	62.624	63.603	62.559	62.559	62.385
	Off (S5)	7.714	7.356	7.888	7.417	7.738	7.352
	Zero Power Mode (EuP)	0.788		0.993		0.788	

**NOTE:** The numbers in this table are from actual measurements on a single system. There will be some variation from unit to unit.

**NOTE:** The busy power number and associated BTU/hr number for each configuration will be a strong function of the actual application software run on the system. There can be a great deal of variation in this number.



## **System Technical Specifications**

**NOTE:** The Power Supply Efficiency report may be found at the following links:

https://www.plugloadsolutions.com/80PlusPowerSuppliesDetail.aspx?id=0&type=2



## **System Technical Specifications**

Operating Voltage Range 90-269 VAC
Rated Voltage Range 100-240 VAC
Rated Line Frequency 50-60 Hz
Operating Line Frequency 47-66 Hz

Range

ENERGY STAR® certified

Yes

Yes

(Config Dependent)

CECP Compliant @ 220V Yes

FEMP Standby Power

Yes, with Wake-on-LAN disabled: <1W in S5 - Power Off

Compliant

**Built-in Self Test (BIST)** 

LED

**Surge Tolerant Full** Yes **Ranging Power Supply** (withstands power surges

up to 2000V)

Hood Lock Header Yes ErP Lot 6- Tier 1 Yes Compliance @ 230V (<1W

in S5 - Power Off)

ErP Lot 6- Tier 2 Yes

**Compliance @ 230V** (<0.5W in S5 - Power Off)

System Configuration	Processor Info	Intel Sapphire Rapids 12C 220W				
(Entry level)	Memory Info	4 x 16GB DDR5-4800 RDIMM				
	Graphics Info	1 x NVIDIA RTX A2000				
	Disks/Optical	2 x 512GB SSD / Blu-ray DVD+/-RW				
	Power Supply	1125W Full Height				
Declared Noise Emissions		Sound Power (LWAd, bels)	<b>Deskside Sound Pressure</b> (LpAm, decibels)			
	Idle	3.3	15			
(D	Hard drive Operating (Drive Random Seek)	3.3	15			
	Active mode	3.3	16			
System Configuration	Processor Info	Intel Sapphire Rapids 36C 300W				
(Mid-level)	Memory Info	4 x 16GB DDR5-4800 RDIMM	4 x 16GB DDR5-4800 RDIMM			
	Graphics Info	1 x NVIDIA RTX A4000				
	Disks/Optical	2 x 512GB SSD + 1TB HDD / Blu-ray D\	/D+/-RW			
	Power Supply	1125W Full Height				
Declared Noise Emissions		Sound Power (LWAd, bels)	<b>Deskside Sound Pressure</b> (LpAm, decibels)			
	Idle	3.4	16			
	Hard drive Operating (Drive Random Seek)	4.0	20			



## **System Technical Specifications**

	Active mode	3.7	18				
System Configuration	Processor Info	Intel Sapphire Rapids 56C 350W	Intel Sapphire Rapids 56C 350W				
(High-end)	Memory Info	16 x 64GB DDR5-4800 RDIMM					
	Graphics Info	4 x NVIDIA RTX A6000					
	Disks/Optical	4 x 4TB SSD + 4 x 8TB HDD / Blu-ray DV	/D+/-RW				
	Power Supply	2 x 1125W Half Height					
Declared Noise Emissions		Sound Power (LWAd, bels)	<b>Deskside Sound Pressure</b> (LpAm, decibels)				
	Idle	4.3	28				
	Hard drive Operating (Drive Random Seek)	4.5	29				
	Active mode	4.4	28				

Environmental Requirements

**Temperature** Operating: 5° to 40°C (40° to 104°F)<sup>1</sup>

Non-operating: -40° to 60°C (-40° to 140°F)

<sup>1</sup>40°C has been validated for configs up to a 300W CPU, 2x NVIDIA® RTX A4000 graphics cards, 8x64GB RAM, 4x 2TB M.2 storage, 2x 2TB HDD

storage, and 1125W full-height PSU

**Humidity** Operating: 8% to 85% RH, non-condensing

Non-operating: 8% to 90% RH, non-condensing

Maximum Altitude Operating: 3,048 m (10,000 feet)

Non-operating: 9,144 m (30,000 feet)

**Dynamic** Shock

Operating: ½-sine: 40g, 2-3ms (~62 cm/sec) Non-operating: ½-sine: 160 cm/s, 2-3ms (~105g)

square: 422 cm/s, 20g

NOTE: Values represent individual shock events and do not indicate

repetitive shock events

Vibration

Operating random: 0.5g (rms), 5-300 Hz, up to 0.0025g $^2$ /Hz Non-operating random: 2.0g (rms), 5-500 Hz, up to 0.0150 g $^2$ /Hz

**NOTE:** Values do not indicate continuous vibration.

**Cooling** Above 1524 m (5,000 feet) altitude, the maximum operating temperature

is reduced by 1°C (1.8°F) for every 305 m (1,000 feet) increase in elevation,

up to 3048 m (10.000 feet)

## **System Technical Specifications**

## Physical Security and Serviceability

**Access Panel** Tool-less

Includes system board and memory information

**Optical Drive** Tool-less, 2nd Optical Drive requires a 5.25" bay carrier

**Hard Drives** Tool-less **Expansion Cards** Tool-less

**Processor Socket** Screw-in processor coolers

**Blue User Touch Points** Yes, on tool-less internal chassis mechanisms

Color-coordinated Cables Yes

and Connectors

Tool-less Memory

**System Board** Tool-less, retained by Front Card Guide and Top Memory Fan Holder

Power and HD LED on Front of Computer

Yes

**Configuration Record SW** Yes Over-Temp Warning on Screen

Yes

**Dual Function Front** 

**Power Switch** 

Yes, causes a fail-safe power off when held for 4 seconds

**Padlock Support** No

Cable Lock Support Yes, Kensington Cable Lock (optional): Prevents entire system theft only. 3mm x 7mm slot at rear of

system

No

**Universal Chassis Clamp** 

**Lock Support** 

**Chassis Interlock Sensor** Yes

Sensor detects when the access panel has been removed. The access panel must be installed for the

system to power ON. Removal of the access panel during operation will power OFF the system.

**Solenoid Lock and Hood** 

Sensor

No

**Rear Port Control Cover** No

Serial, USB, Audio,

Network. Enable/Disable

**Port Control** 

Yes, enables or disables serial, USB, audio, and network ports

Removable Media Yes, prevents ability to boot from removable media on supported devices (and can disable writes to

Write/Boot Control

**Power-On Password** Yes, prevents an unauthorized person from booting up the workstation

**Setup Password** Yes, prevents an unauthorized person from changing the workstation configuration

3.3V Aux Power LED on

System PCA

No

NIC LEDs (integrated) (Green & Amber)

Yes

**CPUs and Heatsinks** A torx driver (T30) is needed to remove the processor heatsink. CPU attached to heatsink via tool-less

clip

Power Supply Diagnostic Yes

**Front Power Button** Yes

Front Power LED Yes, white (normal), red (fault)

## **System Technical Specifications**

Front Hard Drive Activity Yes. white

LED

Front ODD Activity LED Yes. on device

Internal Speaker

System/Emergency ROM

Recovers corrupted system BIOS.

Flash Recovery

**Cooling Solutions** Air cooled forced convection

**Power Supply Fans** 2x - Dual Side Inlet Blowers for each power supply

**CPU Heatsink Fan** Base: 92 mm x 92 mm x 25 mm

Performance: 108 mm x 108 mm x 25 mm

**Chassis Fan** Rear: 120 mm x 38 mm

> Front Lower: 120 mm x 25.4 mm Front Middle: 92 mm x 25.4 mm Front Upper: 92 mm x 25 mm Memory: 2x 80 mm x 25 mm

**Memory Heatsink Fan** 

**HP PC Hardware Diagnostics UEFI**  HP PC Hardware Diagnostics (UEFI) enables hardware level testing outside the operating system on many components. The diagnostics can be invoked by pressing F2 at POST, and is available as a

download from HP Support.

**Access Panel Key Lock** 

Yes, left access panel

**ACPI-Ready Hardware** 

Advanced Configuration and Power Management Interface (ACPI).

Allows the system to wake from a low power mode.

• Controls system power consumption, making it possible to place individual cards and peripherals in a

low-power or powered-off state without affecting other elements of the system.

**Integrated Chassis** 

Handles

Yes, front and rear

**Power Supply** Tool-less, rear access direct-connect (blind-mate)

**PCI Card Retention** Yes, rear (all), middle (full-height cards), front (cards with extender)

Flash ROM Yes Diagnostic Power Switch Yes

LED on board

**Clear Password Jumper** Yes

**Clear CMOS Button** Yes **CMOS Battery Holder** Yes **DIMM Connectors** Yes

## Service, Support, and Warranty

On-site Warranty and Service<sup>1</sup>: One-year, limited warranty and service offering delivers on-site, next business-day<sup>2</sup> service for parts and labor and includes free telephone support<sup>3</sup> 8am - 5pm. Global coverage<sup>2</sup> ensures that any product purchased in one country and transferred to another, non-restricted country will remain fully covered under the original warranty and service offering, 24/7 operation will not void the HP warranty. Storage devices are not covered under warranty for 24/7 operation except for Enterprise class HDDs.

**NOTE 1:** Terms and conditions may vary by country. Certain restrictions and exclusions apply.

NOTE 2: On-site service may be provided pursuant to a service contract between HP and an authorized HP third-party provider, and is not available in certain countries. Global service response times are based on commercially reasonable best effort and may vary by country.

**NOTE 3:** Technical telephone support applies only to HP-configured, HP and HP-qualified, third-party hardware and software. Toll-free calling and 24x7 support service may not be available in some countries.

HP Care Pack Services extend service contracts beyond the standard warranties. Service starts from date of hardware purchase. To choose the right level of service for your HP product, use the HP Care Pack Services Lookup Tool at:



## **System Technical Specifications**

http://www.hp.com/go/lookuptool. Service levels and response times for HP Care Packs may vary depending on your geographic location.

### **Certification and Compliance**

Environmental Sustainability questions concerning:

- Ecolabels (EPEAT, TCO, etc.)
- ENERGY STAR, California Energy Commission (CEC)
- Compliance with Environmental legislation (EU ErP, China CECP, EU RoHS and other countries)
- Supply Chain Social Environmental Responsibility (SER) (conflict minerals: human rights, etc.)
- Product specific environmental features (material content, packaging content, recycled content, etc.)
- China Energy Label (CEL)

Please contact sustainability@hp.com

For country specific Regulatory Compliance approval documents or Regulatory and Safety guestions concerning:

- Declarations of Conformity (for self-service, go to https://www.hp.com/uken/certifications/technical/regulations-certificates.html?jumpid=ex r135 uk/en/any/corp/hpukmu\_chev/certificates)
- **GS** Certificates
- Product Safety Certificates (UL, CB, BIS, etc.)
- EMC Certificates. Declarations of Conformity. or Certificates of Conformity (CE. FCC. ICES. etc.)
- **CCC Certificates**
- **Ergonomics**

Please contact techregshelp@hp.com

### BIOS

Full BIOS support for PCI Express through industry standard interfaces. Supported speeds and slot PCIe 5.0 Support

information vary.

ATA/ATAPI AT Attachment 6 with Packet Interface (ATA/ATAPI-6), Revision 3b

WMI is Microsoft's implementation of Web-Based Enterprise Management (WBEM) for Windows. WMI is **WMI Support** 

fully compliant with the Distributed Management Task Force (DMTF) Common Information Model (CIM)

and WBEM specifications.

**BIOS Power On** Users can define a specific date and time for the system to power on.

Recovers system BIOS in corrupted Flash ROM.

**ROM Based Computer** Setup Utility (F10)

Review and customize system configuration settings controlled by the BIOS.

System/Emergency ROM

Flash Recovery with

Video **Replicated Setup** 

**Thermal Alert** 

Saves BIOS settings to USB flash device in human readable file (HpSetup.txt). BiosConfigurationUtility.exe utility can then replicate these settings on machines being deployed

without entering Computer Configuration Utility (F10 Setup).

**SMBIOS** System Management BIOS Reference Specification, Version 3.2

**Boot Control** Disables the ability to boot from removable media on supported devices.

**Memory Change Alert** Alerts management console if memory is removed or changed.

Monitors the temperature state within the chassis. Three modes:

• NORMAL - normal temperature ranges.

• ALERTED - excessive temperatures are detected. Raises a flag so action can be taken to avoid shutdown or provide for a smoother system shutdown.

• SHUTDOWN - excessive temperatures are encountered. Automatically shuts down the computer without warning before hardware component damage occurs.



## **System Technical Specifications**

Remote ROM Flash Provides secure, fail-safe ROM image management from a central network console.

ACPI (Advanced Allows the system to enter and resume from low power modes (sleep states).

Configuration and Power Enables an operating system to control system power consumption based on the dynamic workload. Management Interface) Makes it possible to place individual cards and peripherals in a low-power or powered-off state without

affecting other elements of the system.

Supports ACPI 6.0 for full compatibility with 64-bit operating systems.

A user-defined string stored in non-volatile memory that is displayed in the BIOS splash screen. Ownership Tag

Remote Wakeup/Remote System administrators can power on, restart, and power off a client computer from a remote location.

Shutdown

Instantly Available PC Allows for very low power consumption with quick resume time.

(Suspend to RAM - ACPI sleep state S3)

**Remote System** 

2.1) (Remote Boot from

Allows a new or existing system to boot over the network and download software, including the Installation via F12 (PXE) operating system.

Server) **ROM** revision levels

Reports the system BIOS revision level in Computer Configuration Utility (F10 Setup). Version is available through an industry standard interface (SMBIOS and WMI) so that management SW

applications can use and report this information.

System board revision

level Start-up Diagnostics

(Power-on Self-Test)

Auto Setup when new hardware installed

Assesses system health at boot time with selectable levels of testing.

Allows management SW to read revision level of the system board. Revision level is digitally encoded into the HW and cannot be modified.

System automatically detects addition of new hardware.

**Keyboard-less Operation** The system can be booted without a keyboard.

**Localized ROM Setup** Common BIOS image supports System Configuration Utility (F10 Setup) menus in 15 languages with

local keyboard mappings.

**Asset Tag** The user or MIS to set a unique tag string in non-volatile memory.

Allows I/O slot parameters (option ROM enable/disable, bifurcation, speed) to be configured **Per-slot Control** 

individually.

**Adaptive Cooling Pre-boot Diagnostics**  Control parameters are set according to detected hardware configuration for optimal acoustics. (Pre-video) critical errors are reported via beeps and blinks on the power LED.

**UEFI Specification** 

2.7

Revision

**ACPI** Advanced Configuration and Power Management Interface, Version 6.0

"El Torito" Bootable CD-ROM Format Specification Version 1.0 **CD Boot** 

**EHCI** Enhanced Host Controller Interface for Universal Serial Bus, Revision 1.0 **PCI Express** PCI Express Base Specification, Revision 2.0

PCI Express Base Specification, Revision 3.0 PCI Express Base Specification, Revision 4.0 PCI Express Base Specification, Revision 5.0

Serial ATA Specification, Revision 1.0a **SATA** 

> Serial ATA 3 Gb/s: Serial ATA Specification, Revision 2.5 Serial ATA 6 Gb/s: Serial ATA Specification, Revision 3.0

SPD JEDEC JESD300-5

**TPM** Trusted Computing Group TPM Specification Version 2.0 (Infineon SLB 9672).

Common Criteria EAL4+ certified.

FIPS 140-2 Certification TCG TPM Certified products list:

http://www.trustedcomputinggroup.org/certification/tpm-certified-products/

UHCI Universal Host Controller Interface Design Guide, Revision 1.1

## **System Technical Specifications**

**USB** Universal Serial Bus Revision 1.1 Specification

Universal Serial Bus Revision 2.0 Specification Universal Serial Bus Revision 3.1 Specification Universal Serial Bus Revision 3.2 Specification USB Battery Charging specification, Revision 1.2 USB Power Delivery specification Revision 3.0

SMBIOS System Management BIOS Reference Specification, Version 3.2

## **Social and Environmental Responsibility**

### Eco-Label Certifications & Declarations

This product has received or is in the process of being certified to the following approvals and may be labeled with one or more of these marks:

- IT ECO declaration
- US ENERGY STAR®
- US Federal Energy Management Program (FEMP)
- EPEAT<sup>®</sup> Gold registered in the United States. See http://www.epeat.net for registration status in your country.
- TCO Certified
- China Energy Conservation Program (CECP)
- China State Environmental Protection Administration (SEPA)
- Taiwan Green Mark
- Korea Eco-label
- Japan PC Green label\*

### Sustainable Impact Specifications

- **Sustainable Impact** Ocean-bound plastic in System fan, CPU fan
  - 40% post-consumer recycled plastic
  - 10% recycled metal
  - Low halogen
  - Outside Box and corrugated cushions are 100% sustainably sourced and recyclable
  - Recycled Plastic cushions

## System Configuration

The configuration used for the Energy Consumption and Declared Noise Emissions data for the Notebook model is based on a "Typically Configured Notebook".

# Energy Consumption (in accordance with US

ENERGY STAR® test method)	115VAC, 60Hz	230VAC, 50Hz	100VAC, 50Hz
Normal Operation (Sort idle)	124.28 W	124.89 W	N/A
Normal Operation (Long idle)	122.88 W	123.22 W	N/A
Sleep	4.57 W	4.94 W	N/A
Off	1.62 W	1.65 W	N/A

#### **NOTE:**

Energy efficiency data listed is for an ENERGY STAR® compliant product if offered within the model family . HP computers marked with the ENERGY STAR® Logo are compliant with the applicable U.S. Environmental Protection Agency (EPA) ENERGY STAR® specifications for computers. If a model family does not offer ENERGY STAR® compliant configurations, then energy efficiency data listed is for a typically configured PC featuring a hard disk drive, a high efficiency power supply, and a Microsoft Windows® operating system.

Heat Dissipation*	115VAC, 60Hz	230VAC, 50Hz	100VAC, 50Hz
Normal Operation (Short idle)	425 BTU/hr	427 BTU/hr	N/A



# QuickSpecs

**Declared Noise Emissions** 

## **System Technical Specifications**

Normal Operation (Long idle)	420 BTU/hr	421 BTU/hr	N/A
Sleep	16 BTU/hr	17 BTU/hr	N/A
Off	6 BTU/hr	6 BTU/hr	N/A

\*NOTE: Heat dissipation is calculated based on the measured watts, assuming the service level is attained for one hour.

(in accordance with	Sound Power	Sound Pressure
ISO 7779 and ISO 9296)	(L <sub>WAd</sub> , bels)	(L <sub>pAm</sub> , decibels)
Typically Configured – Idle	3.3	15
Fixed Disk – Random writes	3.3	15
Active Mode	3 3	16

## Longevity and Upgrading

This product can be upgraded, possibly extending its useful life by several years. Upgradeable features and/or components contained in the

Spare parts are available throughout the warranty period and or for up to "5" years after the end of production.

### Additional Information

- This product is in compliance with the Restrictions of Hazardous Substances (RoHS) directive -2011/65/EC.
- This HP product is designed to comply with the Waste Electrical and Electronic Equipment (WEEE) Directive - 2002/96/EC.
- This product is in compliance with California Proposition 65 (State of California: Safe Drinking Water and Toxic Enforcement Act of 1986).
- This product is in compliance with the IEEE 1680 (EPEAT) standard at the Gold level, see www.epeat.net
- Plastics parts weighing over 25 grams used in the product are marked per ISO11469 and
- This product is 91.7% recycle-able when properly disposed of at end of life.

Packaging Materials External:	PAPER/Corrugated	2070 g
Internal:	PLASTIC/EPE (Expanded Polyethylene)	900 g
	PLASTIC/Polyethylene low density	46 g

#### **RoHS Compliance**

HP Inc. complies fully with materials regulations. We were among the first companies to extend the restrictions in the European Union (EU) Restriction of Hazardous Substances (RoHS) Directive to our products worldwide through the HP GSE. HP has contributed to the development of related legislation in Europe, as well as China, India, and Vietnam.

We believe the RoHS directive and similar laws play an important role in promoting industry-wide elimination of substances of concern. We have supported the inclusion of additional substances including PVC, BFRs, and certain phthalates—in future RoHS legislation that pertains to electrical and electronics products.

We met our voluntary objective to achieve worldwide compliance with the new EU RoHS requirements for virtually all relevant products by July 2013, and we will continue to extend the scope of the commitment to include further restricted substances as regulations continue to evolve.

To obtain a copy of the HP RoHS Compliance Statement, see HP RoHS position statement.

## **System Technical Specifications**

### **Material Usage**

This product does not contain any of the following substances in excess of regulatory limits (refer to the HP General Specification for the Environment at

http://www.hp.com/hpinfo/qlobalcitizenship/environment/supplychain/gen\_specifications.html):

- Asbestos
- Certain Azo Colorants
- Certain Brominated Flame Retardants may not be used as flame retardants in plastics
- Cadmium
- Chlorinated Hydrocarbons
- Chlorinated Paraffins
- Bis(2-Ethylhexyl) phthalate (DEHP)
- Benzyl butyl phthalate (BBP)
- Dibutyl phthalate (DBP)
- Diisobutyl phthalate (DIBP)
- Formaldehyde
- Halogenated Diphenyl Methanes
- Lead carbonates and sulfates
- Lead and Lead compounds
- Mercuric Oxide Batteries
- Nickel finishes must not be used on the external surface designed to be frequently handled or carried by the user.
- Ozone Depleting Substances
- Polybrominated Biphenyls (PBBs)
- Polybrominated Biphenyl Ethers (PBBEs)
- Polybrominated Biphenyl Oxides (PBBOs)
- Polychlorinated Biphenyl (PCB)
- Polychlorinated Terphenyls (PCT)
- Polyvinyl Chloride (PVC) except for wires and cables, and certain retail packaging has been voluntarily removed from most applications.
- Radioactive Substances
- Tributyl Tin (TBT), Triphenyl Tin (TPT), Tributyl Tin Oxide (TBTO)

### **Packaging Usage**

HP follows these quidelines to decrease the environmental impact of product packaging:

- Eliminate the use of heavy metals such as lead, chromium, mercury and cadmium in packaging materials.
- Eliminate the use of ozone-depleting substances (ODS) in packaging materials.
- Design packaging materials for ease of disassembly.
- Maximize the use of post-consumer recycled content materials in packaging materials.
- Use readily recyclable packaging materials such as paper and corrugated materials.
- Reduce size and weight of packages to improve transportation fuel efficiency.
- Plastic packaging materials are marked according to ISO 11469 and DIN 6120 standards.

## End-of-life Management and Recycling

HP offers end-of-life HP product return and recycling programs in many geographic areas. To recycle your product, please go to: <a href="http://www.hp.com/go/reuse-recycle">http://www.hp.com/go/reuse-recycle</a> or contact your nearest HP sales office. Products returned to HP will be recycled, recovered or disposed of in a responsible manner.

The EU WEEE directive (2002/95/EC) requires manufacturers to provide treatment information for each product type for use by treatment facilities. This information (product disassembly instructions) is posted on the Hewlett Packard web site at: <a href="http://www.hp.com/go/recyclers">http://www.hp.com/go/recyclers</a>. These instructions may be



## **System Technical Specifications**

used by recyclers and other WEEE treatment facilities as well as HP OEM customers who integrate and resell HP equipment.

### HP, Inc. Corporate Environmental Information

For more information about HP's commitment to the environment:

**Global Citizenship Report** 

http://www.hp.com/hpinfo/globalcitizenship/gcreport/index.html

Eco-label certifications

http://www8.hp.com/us/en/hp-information/environment/ecolabels.html

ISO 14001 certificates:

http://h20195.www2.hp.com/V2/GetDocument.aspx?docname=c04755842

and

http://www.hp.com/hpinfo/globalcitizenship/environment/pdf/cert.pdf

#### footnotes

- Percentage of ocean-bound plastic contained in each component varies by product
- Recycled plastic content percentage is based on the definition set in the IEEE 1680.1-2018 standard.
- External power supplies, WWAN modules, power cords, cables and peripherals excluded.
- 100% outer box packaging and corrugated cushions made from sustainably sourced certified and recycled fibers.
- Fiber cushions made from 100% recycled wood fiber and organic materials.
- Plastic cushions are made from >90% recycled plastic.
- Recycled metal is expressed as a percentage of the total weight of the metal according to ISO 14021 definitions for metal parts over 25 grams

## Manageability

Industry Standard Specifications Intel® Active Management Technology (AMT)

This product meets the following industry standard specifications for manageability functionality:

DASH 1.2 (via Intel® LAN on motherboard)

Intel® Active Management Intel® Active Management Technology (AMT) 16.10

An advanced set of remote management features and functionality providing IT administrators the latest and most effective tools to remotely discover, heal, and protect networked client systems regardless of the system's health or power state. AMT 16.10 includes the following advanced management functions:

- Power Management (on, off, reset, graceful shutdown, sleep and hibernate)
  - Support in Max Power Savings (Shutdown and Hibernate Modes)
- Hardware Inventory (includes BIOS and firmware revisions)
- Hardware Alerting
- Agent Presence
- System Defense Filters
- Serial Over LAN (SOL)
- USB Redirect (Media Redirection)
- ME Wake-on-LAN (WOL), even with Maximum Power Savings Enabled
- DASH 1.2 compliance
- IPv6 Support
- Fast Call for Help a client inside or outside the firewall may initiate a call for help via BIOS screen, periodic connections, or alert triggered connection
- Remote Scheduled Maintenance pre-schedule when the system connects to the IT or service provider console for maintenance.
- Remote Alerts automatically alert IT or service provider if issues arise



## **System Technical Specifications**

- Access Monitor Provides oversight into Intel® AMT actions to support security requirements
- PC Alarm Clock
- Microsoft NAP Support
- Host Base set-up and configuration
- Management Engine (ME) firmware roll back
- Local Time Sync to UTC
- Remote Memory Dump Command Creates memory dump for debug

**Intel® vPro™ Technology** Yes, when configured with an Intel® vPro™ supporting processor.



## Technical Specifications - Stable & Consistent Offerings

## **Stable & Consistent Offerings**

#### **Global Series SKUs**

As part of its commitment to hardware, software, and solution innovation, HP is proud to introduce this breakthrough platform configuration stability to HP Workstation customers. HP Stable & Consistent Offerings are built on the foundation of a carefully chosen set of hardware and software designed and tested to work with all HP Z Workstation platforms through their end of life. These components and their corresponding HP Workstation platform compatibility are outlined in this section.

# Stable & Consistent Offerings

HP Stable & Consistent Offerings are available worldwide to all HP Workstation customers-no special programs, no additional cost-no kidding. Simply select your hardware and software components when you customize your HP Workstation and be assured that you'll be able to buy that same configuration throughout the lifecycle of the product.

Processors	<b>Product #</b> 6M6F2AV	Offering Intel Xeon W5-3425
	Graphics	Product #
6W8P2AV		NVIDIA Long-Life T1000E
6W8N9AV		NVIDIA Long-Life RTX A2000E
6W8P0AV		NVIDIA Long-Life RTX A4000E
6B4F1AV		AMD Radeon RX 6400
3F5P0AV		AMD Radeon Pro 6600
Storage	Product #	Offering
	3F5V2AV	Z Turbo 1TB PCIe-4x4 2280 TLC M.2 Solid State Drive
	3F6V3AV	1TB 7200RPM SATA 3.5in Enterprise



### Technical Specifications - Hard Drives

#### STORAGE/HARD DRIVES

Performance PCIe SSDs for HP Workstations

Z Turbo 512GB 2280 PCIe-4x4 TLC SSD

Capacity 512GB **Protocol** PCIe **Form Factor** M.2 Controller NVMe 3D TLC NAND Type

300TBW (TB Written) **Endurance** 

Reliability 1.5M hours

Rated for 24/7/365

operation

Interface PCI Express 4.0 x4 electrical Operating Temperature 32° to 158° F (0° to 70° C)

No

**Performance Sequential Read** up to 6400MB/s\*

> **Sequential Write** up to 3400MB/s\* **Random Read** up to 600K IOPS\* **Random Write** up to 600K IOPS\*

NOTE: For storage drives, GB = 1 billion bytes. TB = 1 trillion bytes. Actual formatted capacity is less. Up to 36GB of system disk (for Windows) is reserved for system recovery software.

Z Turbo 512GB 2280 PCIe-4x4 SED **OPAL2 TLC M.2 SSD** 

512GB Capacity **Protocol PCIe Form Factor** M.2 Controller NVMe **NAND Type** 3D TLC

**Endurance** 300TBW (TB Written)

Reliability 1.5M hours

Rated for 24/7/365

operation Interface

PCI Express 4.0 x4 electrical 32° to 158° F (0° to 70° C) Operating Temperature

**Performance Sequential Read** up to 6400MB/s\*

Nο

**Sequential Write** up to 3400MB/s\* **Random Read** up to 600K IOPS\* **Random Write** up to 600K IOPS\*

**Self-Encrypting Drive** 

Support

OPAL 2

#### \*Actual performance may vary.

NOTE: For storage drives, GB = 1 billion bytes. TB = 1 trillion bytes. Actual formatted capacity is less. Up to 36GB of system disk (for Windows) is reserved for system recovery software.

Z Turbo 1TB 2280 PCIe-4x4 SED **OPAL2 TLC M.2 SSD**  Capacity 1TB **PCIe** Protocol **Form Factor** M.2 Controller NVMe **NAND Type** 3D TLC

**Endurance** 400TBW (TB Written)

Reliability 1.5M hours

<sup>\*</sup>Actual performance may vary.

### **Technical Specifications - Hard Drives**

Rated for 24/7/365

operation

No

Interface PCI Express 4.0 x4 electrical
Operating Temperature 32° to 158° F (0° to 70° C)

Performance Sequential Read

Sequential Read up to 6500MB/s\*
Sequential Write up to 5000MB/s\*
Random Read up to 800K IOPS\*
Random Write up to 800K IOPS\*

**Self-Encrypting Drive** 

Support

OPAL 2

\*Actual performance may vary.

**NOTE:** For storage drives, GB = 1 billion bytes. TB = 1 trillion bytes. Actual formatted capacity is less. Up to 36GB of system disk (for Windows) is reserved for system recovery software.

#### Z Turbo 1TB 2280 PCIe-4x4 TLC SSD

 Capacity
 1TB

 Protocol
 PCIe

 Form Factor
 M.2

 Controller
 NVMe

 NAND Type
 3D TLC

**Endurance** 400TBW (TB Written)

**Reliability** 1.5M hours

Rated for 24/7/365

operation

No

Interface PCI Express 4.0 x4 electrical Operating Temperature 32° to 158° F (0° to 70° C)

Performance Sequential Read

Sequential Read up to 6500MB/s\*
Sequential Write up to 5000MB/s\*
Random Read up to 800K IOPS\*
Random Write up to 800K IOPS\*

**NOTE:** For storage drives, GB = 1 billion bytes. TB = 1 trillion bytes. Actual formatted capacity is less. Up to 36GB of system disk (for Windows) is reserved for system recovery software.

#### Z Turbo 1TB 2280 PCIe-4x4 TLC SSD

 Capacity
 1TB

 Protocol
 PCle

 Form Factor
 M.2

 Controller
 NVMe

 NAND Type
 3D TLC

Endurance 400TBW (TB Written)

**Reliability** 1.5M hours

Rated for 24/7/365

operation

No

Interface PCI Express 4.0 x4 electrical
Operating Temperature 32° to 158° F (0° to 70° C)

**Performance** Sequential Read up to 6500MB/s\*

Sequential Write up to 5000MB/s\*
Random Read up to 800K IOPS\*
Random Write up to 800K IOPS\*



<sup>\*</sup>Actual performance may vary.

up to 6500MB/s\*

### **Technical Specifications - Hard Drives**

\*Actual performance may vary.

NOTE: For storage drives, GB = 1 billion bytes. TB = 1 trillion bytes. Actual formatted capacity is less. Up to 36GB of system disk (for Windows) is reserved for system recovery software.

Z Turbo 2TB 2280 PCIe-4x4 SED **OPAL2 TLC M.2 SSD** 

2TB Capacity **Protocol** PCIe M.2 **Form Factor** NVMe Controller NAND Type 3D TLC

**Endurance** 500TBW (TB Written)

Reliability 1.5M hours

Rated for 24/7/365

operation

**Performance** 

PCI Express 4.0 x4 electrical

**Sequential Read** 

Interface 32° to 158° F (0° to 70° C) **Operating Temperature** 

Nο

**Sequential Write** up to 5000MB/s\* **Random Read** up to 800K IOPS\* **Random Write** up to 800K IOPS\*

**Self-Encrypting Drive** 

Support

OPAL 2

#### \*Actual performance may vary.

NOTE: For storage drives, GB = 1 billion bytes. TB = 1 trillion bytes. Actual formatted capacity is less. Up to 36GB of system disk (for Windows) is reserved for system recovery software.

Z Turbo 2TB 2280 PCIe-4x4 TLC SSD Capacity 2TB PCIe **Protocol Form Factor** M.2 NVMe Controller **NAND Type** 3D TLC

**Endurance** 500TBW (TB Written)

Reliability 1.5M hours

Rated for 24/7/365

operation

No

Interface PCI Express 4.0 x4 electrical Operating Temperature 32° to 158° F (0° to 70° C)

Performance **Sequential Read** up to 6500MB/s\*

> **Sequential Write** up to 5000MB/s\* **Random Read** up to 800K IOPS\* **Random Write** up to 800K IOPS\*

NOTE: For storage drives, GB = 1 billion bytes. TB = 1 trillion bytes. Actual formatted capacity is less. Up to 36GB of system disk (for Windows) is reserved for system recovery software.

**Z Turbo 4TB** 2280 PCIe-4x4 TLC M.2 SSD

Capacity 4TB Protocol **PCIe Form Factor** M.2 Controller NVMe **NAND Type** 3D TLC



<sup>\*</sup>Actual performance may vary.

### Technical Specifications - Hard Drives

600TBW (TB Written) **Endurance** 

Reliability 1.5M hours

Rated for 24/7/365

operation

Interface PCI Express 4.0 x4 electrical Operating Temperature 32° to 158° F (0° to 70° C)

Nο

**Performance** Sequential Read up to 6500MB/s\*

> Sequential Write up to 5000MB/s\* **Random Read** up to 700K IOPS\* **Random Write** up to 700K IOPS\*

NOTE: For storage drives, GB = 1 billion bytes. TB = 1 trillion bytes. Actual formatted capacity is less. Up to 36GB of system disk (for Windows) is reserved for system recovery software.

Z Turbo 4TB 2280 PCIe-4x4 SED **OPAL2 TLC M.2 SSD** 

4TB Capacity PCIe Protocol M.2 **Form Factor** Controller NVMe NAND Type 3D TLC

**Endurance** 600TBW (TB Written)

Reliability 1.5M hours

Rated for 24/7/365

operation Interface

PCI Express 4.0 x4 electrical

Operating Temperature 32° to 158° F (0° to 70° C) Performance **Sequential Read** up to 6500MB/s\*

No

**Sequential Write** up to 5000MB/s\* **Random Read** up to 700K IOPS\*

**Random Write** 

up to 700K IOPS\*

Self-Encrypting Drive

Support

OPAL 2

#### \*Actual performance may vary.

NOTE: For storage drives, GB = 1 billion bytes. TB = 1 trillion bytes. Actual formatted capacity is less. Up to 36GB of system disk (for Windows) is reserved for system recovery software.

#### Performance PCIe SSDs for HP Dual Pro Carrier

**HP Z Turbo Drive Dual Pro 512GB SSD**  Capacity 512GB Protocol **PCIe Form Factor** M.2 Controller NVMe **NAND Type** 3D TLC

**Endurance** 300TBW (TB Written)

1.5M hours Reliability

Rated for 24/7/365

operation

No

Interface PCI Express 4.0 x4 electrical Operating Temperature 32° to 158° F (0° to 70° C)

**Performance Sequential Read** up to 6400MB/s\*

> **Sequential Write** up to 3400MB/s\*

<sup>\*</sup>Actual performance may vary.

### **Technical Specifications - Hard Drives**

**Random Read** up to 600K IOPS\* **Random Write** up to 600K IOPS\*

**NOTE:** For storage drives, GB = 1 billion bytes. TB = 1 trillion bytes. Actual formatted capacity is less. Up to 36GB of system disk (for Windows) is reserved for system recovery software.

HP Z	Turbo	Drive
Dual	Pro 1	TB SSD

Capacity 1TB
Protocol PCIe
Form Factor M.2
Controller NVMe
NAND Type 3D TLC

Endurance 400TBW (TB Written)

**Reliability** 1.5M hours

Rated for 24/7/365

operation Interface

PCI Express 4.0 x4 electrical

**Operating Temperature** 32° to 158° F (0° to 70° C)

No

Performance Sequential Read up to 6500MB/s\*
Sequential Write up to 5000MB/s\*
Random Read up to 800K IOPS\*

Random Write up to 800K IOPS\*

**NOTE:** For storage drives, GB = 1 billion bytes. TB = 1 trillion bytes. Actual formatted capacity is less. Up to 36GB of system disk (for Windows) is reserved for system recovery software.

ΗP	Z	Tu	rbo	) Di	rive
Du	al	Pr	o 2	ТВ	SSD

 Capacity
 2TB

 Protocol
 PCle

 Form Factor
 M.2

 Controller
 NVMe

 NAND Type
 3D TLC

Endurance 500TBW (TB Written)

**Reliability** 1.5M hours

Rated for 24/7/365

operation

InterfacePCI Express 4.0 x4 electricalOperating Temperature32° to 158° F (0° to 70° C)

Nο

**Performance** Sequential Read up to 6500MB/s\*

Sequential Write up to 5000MB/s\*
Random Read up to 800K IOPS\*
Random Write up to 800K IOPS\*

**NOTE:** For storage drives, GB = 1 billion bytes. TB = 1 trillion bytes. Actual formatted capacity is less. Up to 36GB of system disk (for Windows) is reserved for system recovery software.

HP Z	Turbo Drive	
Dual	Pro 4TR SSD	

 Capacity
 4TB

 Protocol
 PCIe

 Form Factor
 M.2

 Controller
 NVMe

 NAND Type
 3D TLC



<sup>\*</sup>Actual performance may vary.

<sup>\*</sup>Actual performance may vary.

<sup>\*</sup>Actual performance may vary.

### **Technical Specifications - Hard Drives**

**Endurance** 500TBW (TB Written)

Reliability 1.5M hours

Rated for 24/7/365 No

operation

Interface PCI Express 4.0 x4 electrical Operating Temperature 32° to 158° F (0° to 70° C)

Performance Sequential Read up to 6500MB/s\*

Sequential Write up to 5000MB/s\*
Random Read up to 800K IOPS\*
Random Write up to 800K IOPS\*

**NOTE:** For storage drives, GB = 1 billion bytes. TB = 1 trillion bytes. Actual formatted capacity is less. Up to 36GB of system disk (for Windows) is reserved for system recovery software.

### SATA Hard Drives for HP Workstations

1TB 7200RPM SATA 3.5in
Enterprise HDD

Capacity 1TB
Protocol SATA
Form Factor 3.5"
Controller AHCI
Reliability 2.0M hours
Rated Power On Hours 8760/yr

Annualized Failure Rate (based on Rated POH)

Rated for 24/7/365 YES

operation

**Height** 1 in; 2.54 cm

Width Media Diameter 3.5 in; 8.9 cm

<0.62%

**Physical Size** 4 in; 10.17 cm

Interface Serial ATA (6.0Gb/s), NCQ enabled

Synchronous Transfer

Rate (Maximum)

Up to 600MB/s \*

Buffer 128MB Cache Adaptive

Seek Time (typical reads, includes controller overhead, including

settling)

 Single Track
 0.32 ms \*

 Average
 7.45 ms \*

 Full Stroke
 14.2 ms \*

**Rotational Speed** 7,200 rpm **Logical Blocks** 1,953,525,168

**Operating Temperature** 41° to 131° F (5° to 55° C)

Performance Sequential Read up to 226MB/s\*
Sequential Write up to 226MB/s\*

**NOTE:** For storage drives, GB = 1 billion bytes. TB = 1 trillion bytes. Actual formatted capacity is less. Up to 36GB of system disk (for Windows) is reserved for system recovery software.

2TB 7200RPM SATA 3.5in Capacity 2TB Enterprise HDD Protocol SAT.

Protocol SATA
Form Factor 3.5"
Controller AHCI



<sup>\*</sup>Actual performance may vary.

<sup>\*</sup>Actual performance may vary.

### Technical Specifications - Hard Drives

Reliability 2.0M hours **Rated Power On Hours** 8760/yr Annualized Failure Rate < 0.62%

(based on Rated POH)

Rated for 24/7/365 YES

operation

1 in; 2.54 cm Height

Width **Media Diameter** 3.5 in; 8.9 cm

> **Physical Size** 4 in: 10.17 cm

Interface Serial ATA (6.0Gb/s), NCQ enabled

**Synchronous Transfer** 

Rate (Maximum)

Up to 600MB/s \*

**Buffer** 128MB Cache Adaptive

**Seek Time** (typical reads, Single Track  $0.7 \, \text{ms} *$ includes controller Average 8.5 ms \* overhead, including **Full Stroke** 15.7 ms \* settling)

**Rotational Speed** 7,200 rpm **Logical Blocks** 3,907,029,168

Operating Temperature 41° to 131° F (5° to 55° C)

**Performance** Sequential Read up to 226MB/s\* **Sequential Write** up to 226MB/s\*

NOTE: For storage drives, GB = 1 billion bytes. TB = 1 trillion bytes. Actual formatted capacity is less. Up to 36GB of system disk (for Windows) is reserved for system recovery software.

4TB

#### 4TB 7200RPM SATA 3.5in Capacity **Enterprise HDD**

**SATA** Protocol 3.5" Form Factor **Controller** AHCI Reliability 2.0M hours **Rated Power On Hours** 8760/yr **Annualized Failure Rate** <0.62%

(based on Rated POH)

Rated for 24/7/365

operation

YES

Height 1 in; 2.54 cm

Width **Media Diameter** 3.5 in: 8.9 cm **Physical Size** 4 in; 10.17 cm

Interface Serial ATA (6.0Gb/s), NCQ enabled

Synchronous Transfer

Rate (Maximum)

Up to 600MB/s \*

**Buffer** 256MB Cache Adaptive

**Seek Time** (typical reads, Single Track 0.7 ms \* includes controller **Average** 8.5 ms \* **Full Stroke** 15.7 ms \*



<sup>\*</sup>Actual performance may vary.

### **Technical Specifications - Hard Drives**

overhead, including

settling)

**Rotational Speed** 7,200 rpm **Logical Blocks** 7,814,037,168

Operating Temperature 41° to 131° F (5° to 55° C)

Performance Sequential Read up to 226MB/s\*
Sequential Write up to 226MB/s\*

\*Actual performance may vary.

**NOTE:** For storage drives, GB = 1 billion bytes. TB = 1 trillion bytes. Actual formatted capacity is less. Up to 36GB of system disk (for Windows) is reserved for system recovery software.

8TB 7200RPM SATA 3.5in Capacity

Enterprise HDD

Protocol SATA
Form Factor 3.5"
Controller AHCI
Reliability 2.0M hours
Rated Power On Hours 8760/yr
Annualized Failure Rate <0.62%

(based on Rated POH)

Rated for 24/7/365

operation

Height 1 in; 2.54 cm

Width Media Diameter 3.5 in; 8.9 cm
Physical Size 4 in; 10.17 cm

Interface Serial ATA (6.0Gb/s), NCQ enabled

YFS

**Synchronous Transfer** 

Rate (Maximum)

Up to 600MB/s \*

Buffer 256MB Cache Adaptive

Seek Time (typical reads,<br/>includes controller<br/>overhead, includingSingle Track<br/>Average0.7 ms \*8.5 ms \*Full Stroke

settling)

Rotational Speed 7,200 rpm Logical Blocks 15,628,053,168

Operating Temperature 41° to 140° F (5° to 60° C)

Performance Sequential Read up to 226MB/s\*
Sequential Write up to 226MB/s\*

**NOTE:** For storage drives, GB = 1 billion bytes. TB = 1 trillion bytes. Actual formatted capacity is less. Up to 36GB of system disk (for Windows) is reserved for system recovery software.

12TB 7200RPM SATA-6G Capacity
3.5in Enterprise HDD Protocol

Capacity 12TB
Protocol SATA
Form Factor 3.5"
Controller AHCI
Reliability 2.0M hours
Rated Power On Hours 8760/yr



<sup>\*</sup>Actual performance may vary.

### Technical Specifications - Hard Drives

**Annualized Failure Rate** <0.62%

(based on Rated POH)

Rated for 24/7/365 YES

operation

Height 1 in; 2.54 cm

Width **Media Diameter** 3.5 in; 8.9 cm

**Physical Size** 4 in; 10.17 cm

Interface Serial ATA (6.0Gb/s), NCQ enabled

Synchronous Transfer

Rate (Maximum)

256MB

Up to 600MB/s \*

**Buffer** Cache Adaptive

**Seek Time** (typical reads, Single Track 0.7 ms \* includes controller 8.5 ms \* **Average** overhead, including **Full Stroke** 15.7 ms \* settling)

**Rotational Speed** 7,200 rpm **Logical Blocks** 23,437,770,752

**Operating Temperature** 41° to 140° F (5° to 60° C)

**Performance Sequential Read** up to 226MB/s\* **Sequential Write** up to 226MB/s\*

NOTE: For storage drives, GB = 1 billion bytes. TB = 1 trillion bytes. Actual formatted capacity is less. Up to 36GB of system disk (for Windows) is reserved for system recovery software.



<sup>\*</sup>Actual performance may vary.

#### **Technical Specifications - Graphics**

#### **GRAPHICS**

NVIDIA® RTX™ 6000 Ada Form Factor

48GB

Form Factor Full-Height Dual Slot (4.4" Height x 10.5" Length)

Weight: 1230 grams / 2.71 lbs (with extender)

Max Power Consumption Power: 300 Watts

Cooling: Active

**GPU Memory** 48GB GDDR6 memory ECC

Memory Bandwidth: Up to 960 GB/s

Memory Width: 384 bits

**Connectors** 4x DisplayPort 1.4a

Quadro Sync II connector

Stereo Sync

Requires CEM 5.0 16-pin auxiliary power adapter

**Maximum Resolution** 7680x4320 @ 120Hz

Bus Type PCI Express 4.0 x16

**Available Graphics** 

**Drivers** 

Windows 11 Windows 10 Linux® 64-bit

NVIDIA® RTX™ A6000

**48GB** 

**Form Factor** Full-Height Dual Slot (4.4" Height x 10.5" Length)

Weight: 1230 grams / 2.71 lbs (with extender)

Max Power Consumption Power: 300 Watts

Cooling: Active

**GPU Memory** 48GB GDDR6 memory

ECC optional

Memory Bandwidth: Up to 768 GB/s

Memory Width: 384 bit 4x DisplayPort 1.4a

Connectors 4x DisplayPort 1.4a

Quadro Sync II connector

NVLink® Stereo Sync

Requires 8-pin auxiliary power

**Maximum Resolution** 

7680x4320 @ 120Hz PCI Express 4.0 x16

Bus Type

hics Windows 11

Available Graphics

**Drivers** 

Windows 10 Linux® 64-bit

NVIDIA® RTX™ A5000

24GB

**Form Factor** Full-Height Dual Slot (4.4" Height x 10.5" Length)

Weight: 1049 grams + 80 grams extender

Max Power Consumption Power: 230W

Cooling: Active

**GPU Memory** 24GB GDDR6 memory

**ECC** optional

Memory Bandwidth: Up to 768 GB/s

Memory Width: 384 bit

**Connectors** 4x DisplayPort 1.4a

Quadro Sync II connector

NVLink® Stereo Sync

Requires 8-pin auxiliary power



### **Technical Specifications - Graphics**

Maximum Resolution7680x4320 @ 120HzBus TypePCI Express 4.0 x16

**Available Graphics** 

**Drivers** 

Windows 11 Windows 10 Linux® 64-bit

**NVIDIA® RTX A4500** 

20GB

**Form Factor** Full-Height Dual Slot (4.4" Height x 10.5" Length)

Weight: 1049 grams + 80 grams extender

Max Power Consumption Power: 200W

Cooling: Active

**GPU Memory** 20GB GDDR6 memory

Memory Bandwidth: Up to 640 GB/s

Memory Width: 320 bit

**Connectors** 4x DisplayPort 1.4a

Quadro Sync II connector

NVLink® Stereo Sync

Requires 8-pin auxiliary power

**Maximum Resolution** 

**Bus Type** 

PCI Express 4.0 x16

7680x4320 @ 120Hz

**Available Graphics** 

**Drivers** 

Windows 11 Windows 10 Linux® 64-bit

**NVIDIA® RTX A4000** 

**16GB** 

**Form Factor** Full-Height Single Slot (4.4" Height x 9.5" Length)

Weight: 500 grams

Max Power Consumption Power: 140W

Cooling: Active

**GPU Memory** 16GB GDDR6 memory

Memory Bandwidth: Up to 448 GB/s

Memory Width: 256 bit

**Connectors** 4x DisplayPort 1.4a

Quadro Sync II connector

Stereo Sync

Requires 6-pin auxiliary power

**Maximum Resolution** 

7680x4320 @ 120Hz

**Bus Type** 

PCI Express 4.0 x16

**Available Graphics** 

windows 11

**Drivers** 

Windows 10 Linux® 64-bit

NVIDIA® Long-Life RTX

A4000E 16GB

**Form Factor** Full-Height Single Slot (4.4" Height

x 9.5" Length) Weight: 500 grams

Max Power Consumption Power: 140W

Cooling: Active

**GPU Memory** 16GB GDDR6 memory

Memory Bandwidth: Up to 448 GB/s

Memory Width: 256 bit

### **Technical Specifications - Graphics**

**Connectors** 4x DisplayPort 1.4a

Quadro Sync II connector

Stereo Sync

Requires 6-pin auxiliary power

Maximum Resolution7680x4320 @ 120HzBus TypePCI Express 4.0 x16

Available Graphics

Drivers

Windows 11 Windows 10

Linux® 64-bit

NOTE: available in June 2023

NVIDIA® RTX A2000 12GB **Form Factor** Half-Height Dual Slot (2.713"

Height x 6.6" Length)

Weight: 306 grams

**Max Power Consumption** Power: 70W

Cooling: Active

**GPU Memory** 12GB GDDR6 memory

Memory Bandwidth: Up to 288 GB/s

Memory Width: 192 bit

Connectors4x mini-DisplayPort 1.4aMaximum Resolution7680x4320 @ 120HzBus TypePCI Express 4.0 x16

Available Graphics

Available Graphic Drivers

Windows 10

Linux® 64-bit

Windows 11

NVIDIA® Long-Life RTX A2000E 12GB

NVIDIA® T1000 8GB

**Form Factor** 

Connectors

**Form Factor** 

Half-Height Dual Slot (2.713" Height x 6.6" Length)

Weight: 306 grams

Max Power Consumption Power: 70W

Cooling: Active

**GPU Memory** 12GB GDDR6 memory

Memory Bandwidth: Up to 288 GB/s

Memory Width: 192 bit 4x mini-DisplayPort 1.4a 7680x4320 @ 120Hz

Maximum Resolution7680x4320 @ 120HzBus TypePCI Express 4.0 x16

**Available Graphics** 

**Drivers** V

Max Power Consumption Power: 50W

Windows 11 Windows 10 Linux® 64-bit

Half-Height Single Slot (2.713" Height x 6.137" Length)

Weight: 132.6 grams

Cooling: Active

**Technical Specifications - Graphics** 

**GPU Memory** 8GB GDDR6 memory

Memory Bandwidth: Up to 160 GB/s

Memory Width: 128 bit

**Connectors** 4x mini-DisplayPort 1.4a **Maximum Resolution** 7680x4320 @ 120Hz PCI Express 3.0 x16

**Bus Type** 

**Available Graphics Drivers** 

Windows 11 Windows 10

Linux® 64-bit

**NVIDIA®** Long-Life T1000E 8GB

**Form Factor** Half-Height Single Slot (2.713"

> Height x 6.137" Length) Weight: 132.6 grams

**Max Power Consumption** Power: 50W

Cooling: Active

**GPU Memory** 8GB GDDR6 memory

Memory Bandwidth: Up to 160 GB/s

Memory Width: 128 bit

**Connectors** 4x mini-DisplayPort 1.4a **Maximum Resolution** 7680x4320 @ 120Hz **Bus Type** PCI Express 3.0 x16

**Available Graphics** 

**Drivers** 

Windows 11 Windows 10

Linux® 64-bit

**NVIDIA® T1000 4GB** 

**Form Factor** Half-Height Single Slot (2.713"

> Height x 6.137" Length) Weight: 132.6 grams

Power: 50W Max Power Consumption

Cooling: Active

4GB GDDR6 memory **GPU Memory** 

Memory Bandwidth: Up to 160 GB/s

Memory Width: 128 bit 4x mini-DisplayPort 1.4a

**Connectors Maximum Resolution** 7680x4320 @ 120Hz **Bus Type** PCI Express 3.0 x16

**Available Graphics** 

**Drivers** 

Windows 11 Windows 10 Linux® 64-bit

**NVIDIA® T400 4GB Form Factor** Half-Height Single Slot (2.713" Height x 6.137" Length)

Weight: 123.5 grams

**Max Power Consumption** Power: 30W

Cooling: Active

**GPU Memory** 4GB GDDR6 memory

Memory Bandwidth: Up to 80 GB/s

Memory Width: 64 bit

Connectors 3x mini-DisplayPort 1.4a **Maximum Resolution** 7680x4320 @ 120Hz

#### **Technical Specifications - Graphics**

**Bus Type** PCI Express 3.0 x16

**Available Graphics** 

**Drivers** Windows 10

Linux® 64-bit

Windows 11

AMD® Radeon™ Pro W6800 32GB

**Form Factor** Full-Height Dual Slot (4.4" Height x 10.5" Length)

Weight: 850 grams

Max Power Consumption Power: 261W

Cooling: Active

**GPU Memory** 32GB GDDR6 memory

Memory Bandwidth: Up to 512 GB/s

Memory Width: 256 bit

**Connectors** 6x mini-DisplayPort 1.4

Requires 8-pin+6-pin auxiliary power

**Maximum Resolution** 7680x4320 @ 60Hz **Bus Type** PCI Express 4.0 x16

**Available Graphics** 

**Drivers** 

Windows 11 Windows 10

Linux® 64-bit

AMD® Radeon™ Pro W6600 8GB

**Form Factor** Full-Height Single Slot (4.38"

> Height x 9.50" Length) Weight: 132.6 grams

**Max Power Consumption** Power: 122W

Cooling: Active

8GB GDDR6 memory **GPU Memory** 

Memory Bandwidth: Up to 224 GB/s

Memory Width: 128 bit

**Connectors** 4x DisplayPort 1.4

Requires 6-pin auxiliary power

**Maximum Resolution** 7680x4320 @ 60Hz

**Bus Type** PCI Express 4.0 x16 (x8 electrical)

**Available Graphics** Windows 11

**Drivers** Windows 10

Linux® 64-bit

AMD® Radeon™ RX 6400

4GB

**Form Factor** Half-Height Single Slot (4.4"

Height x 10.5" Length) Weight: 155 grams

Max Power Consumption Power: 50W

Cooling: Active

4GB GDDR6 memory **GPU Memory** 

> Memory Bandwidth: Memory Width:

**Connectors** 1x DisplayPort 1.4a

1x HDMI

**Maximum Resolution** 7680x4320 @ 60Hz

**Bus Type** PCI Express 4.0 x4

Intel® Arc Pro A40 6GB

### **Technical Specifications - Graphics**

Available Graphics Drivers Windows 11 Windows 10 Linux® 64-bit

**Form Factor** 

Half-Height Single Slot (2.7"

Height x 6.6" Length)

Weight: 220 grams

Max Power Consumption Power: 50W

Cooling: Active

**GPU Memory** 4GB GDDR6 memory

Memory Bandwidth: 192GB

Memory Width: 96 bit

Connectors4x mini- DisplayPort 1.4Maximum Resolution7680x4320 @ 60HzBus TypePCI Express 4.0 x8

Available Graphics Windows 11
Drivers Windows 10

#### Notes for all graphics cards:

• Some graphics and GPU compute cards can consume a great deal of power, thus combinations of cards with other components may exceed a particular power supply's output capability.

- Some graphics and GPU compute cards require supplemental power cables.
- Not all chassis/PSU configurations have enough supplemental power cables of the correct type for all graphics configurations.
- Refer to the Power Supply section within Overview for more information.

#### **OPTICAL AND REMOVABLE STORAGE**

HP 9.5mm Slim Blu-Ray

Writer

**Description** 9.5mm height, tray-load **Mounting Orientation** Either horizontal or vertical

Interface Type SATA/ATAPI

**Dimensions** (WxHxD) 128 x 9.5 x 127mm

Supported Media Types BD-ROM

BD-R BD-RE DVD+R DVD+RW DVD+R DL DVD-R DL DVD-R DVD-RW CD-R

CD-RW

**Disc Capacity DVD-ROM** 8.5 GB DL or 4.7 GB standard

### **Technical Specifications - Graphics**

**Blu-ray** 25 GB (single-layer)

50 GB (dual-layer) 100/128 GB (BDXL)

Full Stroke DVD < 230 ms (seek)
Full Stroke CD < 220 ms (seek)

**Blu-ray** < 230 ms (seek) (Full Stroke Blu-ray) **Startup Time** (Time to drive ready from tray loading)

BD-ROM (SL/DL) 25S / 28S BD-R (SL/DL) 25S / 28S BD-RE (SL/DL) 25S / 28S DVD-ROM (SL/DL) 18S / 18S DVD-R (SL/DL) 25S / 25S

DVD-RW 25S

DVD+R (SL/DL) 25S / 25S

DVD+RW 25S CD-ROM 15S

Maximum Data Transfer CD ROM Read

Rates

**ROM Read** CD-ROM, CD-R Up to 24X

CD-RW Up to 24X

**DVD ROM Read** DVD+RW Up to 8X

DVD-RW Up to 8X DVD+R DL Up to 8X DVD-R DL Up to 8X DVD-ROM Up to 8X DVD-ROM DL Up to 8X DVD+R Up to 8X DVD-R Up to 8X

Blu-ray BD-ROM Up to 6X

BD-ROM DL Up to 6X
BD-R Up to 6X
BD-R DL Up to 6X
BD-R Up to 6X
BD-RE SL/DL Up to 6X

**Power** Source SATA DC power receptacle

**DC Power Requirements** 5 VDC ± 5%-100 mV ripple p-p **DC Current** 5 VDC -900 mA typical, 2000mA

maximum

**Operating Environmental Temperature** 41° to 122° F (5° to 50° C)

(all conditions noncondensing) Relative Humidity 10% to 80% Maximum Wet Bulb 84° F (29° C)

**Temperature** 

Operating Systems
Supported

Windows 11, Windows 10, Windows 7 Professional 64-bit, Red Hat® Enterprise Linux® (RHEL) 8, 9 Desktop/Workstation

SUSE Linux® Enterprise Desktop 15

Ubuntu 20.04, 22.04 LTS

No driver is required for this device. Native support is provided by the

operating system.

Kit Contents 9.5mm Slim BDXL Blu-Ray Writer, 5.25" ODD Bay adapter/carrier, slim

SATA data/power cable, installation guide

#### **Technical Specifications - Graphics**

As Blu-ray is a new format containing new technologies, certain disc, digital connection, compatibility and/or performance issues may arise, and do not constitute defects in the product. Flawless playback on all systems is not guaranteed. In order for some Blu-ray titles to play, they may require a DVI or HDMI digital connection and your display may require HDCP support. HD-DVD movies cannot be played on this workstation.

NOTE: HD-DVD disks cannot be played on the DVD-ROM drive. No support for DVD-RAM. Actual speeds may vary. Don't copy copyright-protected materials. Double Layer discs can store more data than single layer discs. Discs burned with this drive may not be compatible with many existing single-layer DVD drives and players. Flawless playback on all systems is not guaranteed.

**HP 9.5mm Slim DVD** Writer

9.5mm height, tray-load Description **Mounting Orientation** Either horizontal or vertical

**Interface Type** SATA/ATAPI

128 x 9.5 x 127mm Dimensions (WxHxD)

**Supported Media Types** DVD+R

DVD+RW DVD+R DL DVD-R DL DVD-R DVD-RW CD-R CD-RW

**DVD-ROM** 8.5 GB DL or 4.7 GB standard **Disc Capacity** 

> **Full Stroke DVD** < 200 ms (seek) **Full Stroke CD** < 200 ms (seek)

Maximum Data Transfer

Rates

Supported

**CD ROM Read** CD-ROM, CD-R Up to 24X

CD-RW Up to 24X

**DVD ROM Read** DVD+RW Up to 8X

> DVD-RW Up to 8X DVD+R DL Up to 8X DVD-R DL Up to 8X DVD-ROM Up to 8X DVD-ROM DL Up to 8X DVD+R Up to 8X DVD-R Up to 8X

**Power** SATA DC power receptacle Source

> **DC Power Requirements** 5 VDC ± 5%-100 mV ripple p-p

**DC Current** 5 VDC -< 800 mA typical, <1600 mA maximum

41° to 122° F (5° to 50° C) **Operating Environmental Temperature** 

(all conditions non-**Relative Humidity** 10% to 80% condensing)

**Maximum Wet Bulb** 84° F (29° C)

**Temperature** 

**Operating Systems** Windows 11, Windows 10, Windows 7 Professional 64-bit,

Windows Vista Business 64\*. Windows 2000.

Red Hat® Enterprise Linux® (RHEL) 8, 9 Desktop/Workstation

SUSE Linux® Enterprise Desktop 15

Ubuntu 20.04, 22.04 LTS



### **Technical Specifications - Graphics**

\* No driver is required for this device. Native support is provided by the operating system

**Kit Contents** 

HP SATA DVD Writer drive, installation guide.

**NOTE:** Actual speeds may vary. No support for DVD-RAM (DVD Writer). Does not permit copying of commercially available DVD movies or other copyright protected materials. Intended for creation and storage of your original material and other lawful uses. Double Layer discs can store more data than single layer discs. However, double-layer discs burned with this drive may not be compatible with many existing single-layer DVD drives and players.

**HP 9.5mm Slim DVD-ROM** Description

**escription** 9.5mm height, tray-load

**Mounting Orientation** Either horizontal or vertical

Interface Type SATA/ATAPI

**Dimensions** (WxHxD) 128 x 9.5 x 127mm

**Disc Capacity DVD-ROM**Single layer: Up to 4.7 GB
Double layer: Up to 8.5 GB

Access Times DVD-ROM Single Layer < 110 ms (typical)

CD-ROM Mode 1 < 110 ms (typical)
Full Stroke DVD < 230 ms (typical)
Full Stroke CD < 220 ms (typical)

**Power** Source SATA DC power receptacle

**DC Power Requirements** 5 VDC ± 5%-100 mV ripple p-p

**DC Current** 5 VDC -< 800 mA typical, <1600 mA maximum

**Operating Environmental Temperature** 41° to 122° F (5° to 50° C)

(all conditions noncondensing) Relative Humidity 10% to 80% Maximum Wet Bulb 84° F (29° C)

**Temperature** 

Operating Systems Supported Windows 11, Windows 10, Windows 8.1, Windows 7 Professional 64-bit

Red Hat® Enterprise Linux® (RHEL) 8, 9 Desktop/Workstation

SUSE Linux® Enterprise Desktop 15

Ubuntu 20.04, 22.04 LTS

No driver is required for this device. Native support is provided by the

operating system.

**Kit Contents** 9.5mm Slim DVD-ROM Drive, 5.25"" ODD Bay adapter/carrier, slim SATA

data/power cable, installation guide

**NOTE:** Actual speeds may vary. No support for DVD-RAM (DVD Writer). Does not permit copying of commercially available DVD movies or other copyright protected materials. Intended for creation and storage of your original material and other lawful uses. Double Layer discs can store more data than single layer discs. However, double-layer discs burned with this drive may not be compatible with many existing single-layer DVD drives and players.



### Technical Specifications - Networking and Communications

#### **NETWORKING AND COMMUNICATIONS**

NVIDIA® Mellanox® ConnectX-6 DX Dual Port Cabling 10/25GbE SFP28 NIC

**Connector** 2 x SFP28 Transceiver Cage (Dual Port)\*

Depends on transceiver pairing. Typically OM4 or higher MMF LC fiber optic

cabling with LC SFP28 Transceivers.

Controller ConnectX6-DX

256Mbit SPI Quad Flash Device Memory

**Data Rates Supported** 1/10/25GbE

Compliance - IEEE 802.3by 25 Gigabit Ethernet - IEEE 802.3ae 10 Gigabit Ethernet

- IEEE 802.3ap based auto-negotiation and KR startup

- IEEE 802.3ad, 802.1AX Link Aggregation - IEEE 802.1Q, 802.1P VLAN tags and priority

- IEEE 802.1Qau (QCN) - Congestion Notification - IEEE 802.1Qaz (ETS) - IEEE 802.1Qbb (PFC) - IEEE 802.1Qbq - IEEE 1588v2

- Jumbo frame support (9.6KB) - Safety: CB/cTUVus/CE - EMC: CE/FCC/VCCI/RCM - RoHS Compliant

- KCC

- CAN ICES-3 (B)

- NM EN 55035/55032 (Morocco)

- UKCA

**Bus Architecture** PCIe Gen 4 x8

**Data Transfer Mode** PCI Express - stores and accesses Ethernet fabric connection information

and packet data

**Power Requirements** 11.5 Watts (typical) **Network Transfer Rate** 1Gbps, 10Gbps, 25Gbps

**NOTE:** Network Transfer Rate depends on transceiver model.\*

NVIDIA® Mellanox® ConnectX-6 DX Dual Port 10/25GbE SFP28 NIC **Kit Contents** 

\*3rd party transceivers sold separately. You must have a transceiver installed in order to connect this card to a network.

Intel® X550 10GBASE-T **Dual Port NIC** 

**Connector** 2 x RJ-45

Cabling Cat5 (or higher) for 100Mbps

> Cat5e (or higher) for 1Gbps, 2.5Gbps, or 5Gbps Cat6 (or higher) for 10Gbps up to 55m

Cat6a (or higher) for 10Gbps up to 100m

Controller Intel X550-AT2

Jumbo Frames up to 15.5KB, 64 Tx and 64Rx Queues per port, 160KB/port Memory

of programmable memory transmit buffers

**Data Rates Supported** 100Mbps (BASE-TX), 1Gbps (BASE-T, 2.5Gbps, 5Gbps, 10Gbps

### **Technical Specifications - Networking and Communications**

**Compliance** 802.1q (VLAN), 802.1Qbb, 802.1p, 802.1Qaz

Bus Architecture PCle 3x4

**Data Transfer Mode** PCIe Gen 3 x4 based interface

**Power Requirements** 3.9W at 100Mbps 5.5W at 1Gbps

11.2W at 10Gbps

Boot ROM Support Yes

Network Transfer Mode Auto negotiation between 1GbE, 2.5GbE, 5GbE and 10GbE

Management Capabilities DMI 2.0 Support, Windows Management Instrumentation (WMI) and SNMP,

PXE 2.0 through boot ROM, Multi-mode I/O Virtualization, VxLAN, VMDq,

VLAN support with VLAN tag insertion

**Kit Contents** Intel® X550 10GBASE-T Dual Port NIC

Intel® 1225-T1 Single Port 2.5GbE PCIe NIC **Connector** RJ-45 (Single Port)

CablingCat5e (or better) up to 100mControllerIntel® Ethernet I225 Controller

**Memory** Jumbo Frames up to 9.5KB, 4 Tx and Rx Queues,

**Data Rates Supported** 2.5GbE, 1GbE, 100MbE, 10MbE

**Compliance** IEEE 802.3 auto negotiation, 802.3x, 802.3z

**Bus Architecture** PCle Gen 3.1x1

**Data Transfer Mode** PCIe-based interface for active state operation

**Power Requirements** 1.9 Watts (typical)

Management Capabilities WOL, PXE 2.1, Power Management Protocol Offload (proxying), MAC Power

Management, Active State Power Management,

**Kit Contents** Intel® I225-T1 1-Port 2.5GbE NIC with standard height bracket attached

and Low-profile bracket included

**Product Literature** 

Intel® Ethernet I350-T4V2 4-Port 1Gb NIC **Connector** 4x RJ-45 (Quad Port)

**Cabling** Cat3 (or higher) for 10Mbps

Cat5 (or higher) for 100Mbps

Cat5e (or higher) for 1Gbps up to 100m

Controller Intel® 1350

Memory Jumbo Frames up to 9.5KB, 8 Tx/Rx Queue pairs per port, Main Internal

memory is Error Code Correcting

**Data Rates Supported** 10Mbps, 100Mbps, 1Gbps

Compliance IEEE 802.3 auto negotiation, 802.3, 802.3u, 802.3ab, 802.3x, 802.3z,

IEEE1588 protocol and 802.1AS implementation, 802.3az EEE

**Bus Architecture** PCI Express 2.1 x4

**Data Transfer Mode** PCle-based interface for active state operation

Power Requirements 5W

**Network Transfer Mode** Multi-speed, full, and half-duplex

Network Transfer Rate 10BASE-T

100BASE-Tx 1000BASE-T



Technical Specifications - Networking and Communications

Management Capabilities WOL, PXE 2.1, UEFI, Power Management Protocol Offload (proxying), MAC

Power Management, Active State Power Management, VLAN, ACPI

Intel® Ethernet I350-T4V2 4-Port 1Gb NIC with full-height bracket installed **Kit Contents** 

Low-profile bracket included

Allied Telesis AT-2911T/2-901 Dual Port 1GbE NIC

2 x RJ-45 (Dual Port) Connector

Cat3 (or higher) for 10Mbps Cabling

Cat5 (or higher) for 100Mbps

Cat5e (or higher) for 1Gbps up to 100m

Memory 17 Rx and 16 Tx queues 10/100/1000 Mbps **Data Rates Supported** 

IEEE 802.1p (Quality of Service), IEEE 802.10 (VLANs), IEEE 802.2 (LLC), Compliance

IEEE 802.3ac (MAC), IEEE 802.3x (Flow control auto-negotiation), IEEE 802.3z (1000 Base-X), IEEE 802.3ad (Link aggregation), IEEE 802.3ab

(10/100/1000T)

RoHS, UL, FCC/EN55022 Class A, TUV, EN55024, CE, C-TICK, VCCI

**Bus Architecture** PCIe 2x1

**Data Transfer Mode** PCIe-based interface **Power Requirements** 2.4 Watts (typical)

Management Capabilities VLAN support, Link aggregation LACP, Link aggregation smart switch,

Failover, Smart Load Balancing (SLB), iSCSI boot support, Windows

Management Instrumentation (WMI), PXE 2.1, SNMP

**Kit Contents** Allied Telesis AT-2911T/2-901 Dual Port 1GbE NIC with low-profile bracket

attached and standard bracket included

Allied Telesis AT-2914SX/LC 1GbE LC Fiber NIC

Connector LC Fiber (Single Port)

Cabling 50/125 µm (core/cladding) multimode fiber optic cable up to 500m

62.5/125 µm (core/cladding) multimode fiber optic cable up to 220m

Jumbo Frames up to 9.6KB Memory

**Data Rates Supported** 

1000SX (1GbE Fiber at 850nm Wavelength)

Compliance IEEE 802.1p (Quality of Service), IEEE 802.1Q (VLANs), IEEE 802.2 (LLC),

IEEE 802.3ac (MAC), IEEE 802.3x (Flow control auto-negotiation), IEEE

802.3z (1000 Base-X), IEEE 802.3ad (Link aggregation)

RoHS, UL, FCC/EN55022 Class A, TUV, EN55024, CE, C-TICK, VCCI

**Bus Architecture** PCle x1

**Data Transfer Mode** PCIe-based interface **Power Requirements** 1.5 Watts (typical)

**Network Transfer Rate** 1000SX only (1GbE Fiber at 850nm Wavelength)

Management Capabilities UEFI, Smart Load Balancing and failover, Link aggregation (IEEE802.3ad),

Generic trunking (FEC/GEC) / IEEE 802.3ad-draft static, VLAN Support

Allied Telesis AT-2914SX/LC 1GB LC Fiber NIC with low-profile bracket **Kit Contents** 

attached and standard height bracket included

Intel® AX210 Wi-Fi 6E non-vPro + Bluetooth® Connector Wireless Cabling N/A

Controller Intel® AX210

### Technical Specifications - Networking and Communications

5.2 with External Antennae WLAN **Data Rates Supported** Wi-Fi 6e (2.4GHz/5GHz/6GHz)

**Compliance** Wi-Fi Alliance\* Wi-Fi Alliance CERTIFIED 6, WiFi CERTIFIED a/b/g/n/ac,

WMM, WMM-Power Save, WPA2, WPA3, Wi-Fi Direct, and Wi-Fi Agile

Multiband

IEEE WLAN Standard 802.11-2016, 802.11a, b, d, e, g, h, I, k, n, r, u, v, w, ac,

and ax, Bluetooth® 5.2

**Bus Architecture** PCle G3x1 for WLAN, USB3.1G1 for BT

Management Capabilities Authentication Protocols: 802.1X EAP-TLS, EAP-TTLS/MSCHAPv2, PEAPv0 -

MSCHAPv2 (EAP-SIM, EAP-AKA, EAP-AKA')

Encryption: 128-bit AES-CCMP, 256-bit AES-GCMP

**UEFI** 

**Kit Contents** Intel® AX210 Wi-Fi 6 + Bluetooth® 5.2 PCIe NIC

External Dipole Antenna Installation Instructions

\*Wi-Fi 6E requires a Wi-Fi 6E router, sold separately to function in the 6GHz band. Availability of public wireless access points limited. Wi-Fi 6E is backwards compatible with prior 802.11 specs. And available in countries where Wi-Fi 6E is supported.

Date of change:	Version History:		Description of change:
March 1, 2023	From v1 to v2	Changed	Optical and Removable Storage, Networking and Communications sections and Changed Format
March 30, 2023	From v2 to v3	Changed	lmage page 1
April 1, 2023	From v3 to v4	Changed	Format
May 1, 2023	From v4 to v5	Changed	Power Supply section
May 2, 2023	From v5 to v6	Changed	Social and Environmental Responsibility section

© 2023 HP Development Company, L.P. The information contained herein is subject to change without notice. The only warranties for HP products and services are set forth in the express warranty statements accompanying such products and services. Nothing herein should be construed as constituting an additional warranty. HP shall not be liable for technical or editorial errors or omissions contained herein. Intel, Intel Core, Xeon, Pentium, Thunderbolt and vPro are trademarks of Intel Corporation in the U.S. and other countries. Microsoft and Windows are either registered trademarks or trademarks of Microsoft Corporation in the United States and/or other countries. AMD is a trademark of Advanced Micro Devices, Inc. ENERGY STAR® is a registered trademark owned by the U.S. government. Linux® is the registered trademark of Linus Torvalds in the U.S. and other countries. NVIDIA, NVS and Quadro and the NVIDIA logo are trademarks and/or registered trademarks of NVIDIA Corporation in the U.S. and other countries. Red Hat® is a registered trademark of Red Hat, Inc. in the United States and other countries. SD is a trademark or registered trademark of SD-3C in the United States, other countries or both. Bluetooth is a trademark of its proprietor used by HP Inc. under license.

