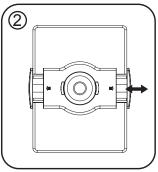


## Universal Quick-Connect Desk Mount (Black/White)

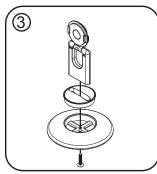
Caution: Please ensure that tablet is securely fixed in



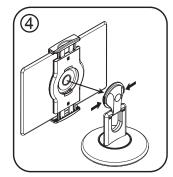
Place tablet against one end of bracket.



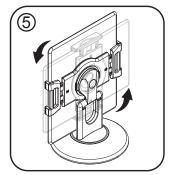
Pull the opposite bracket out, then release to secure tablet.



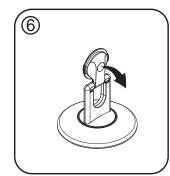
Push screw through underside. Attach circle insert and neck. Use screwdriver to tighten.



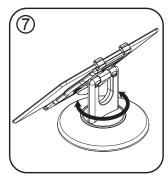
Squeeze headpiece buttons then attach tablet bracket. Release buttons to connect



Rotate for portrait & landscape displays



Use tilting headpiece for angle adjustment



Stand base rotates 360 degreees



Attach or remove tablet fitting accessories on both sides for optimum tablet fitting

